













## IT'S IN YOUR HANDS. Bosch Professional.

We know exactly what tradespeople need in order to master every challenge. Therefore, Bosch Professional develops tools with maximum power and intelligence. For exceptional results and uncompromising working efficiency.

Ultimate performance meets maximum freedom. For all core and key applications, PROs can rely on the best cordless system in the market. Thanks to our most powerful batteries and our fastest charging technologies yet.

Bosch Professional ensures PROs can work safely. Tools with integrated PROtection features reduce the risk of injury or long-term health problems, thanks to sensor-based technologies that identify hazards. We respect the tough job PROs do, and so provide higher protection than is standard across the range.

Whatever tasks PROs face – it's part of our DNA to empower them to challenge the limits time and time again.

## **SUMMARY OF CONTENTS**

3	PREFACE
6	SERVICES
8	REPAIR SERVICES
10	BOSCH PROTECTION
12	ACCESSORIES
14	PRODUCT INNOVATIONS



16	PROFESSIONAL 12V SYSTEM Batteries, Chargers, Tools	1
32	PROFESSIONAL 18V SYSTEM BITURBO, Click&Go, Batteries, Chargers, Tools	2
78	DRILL DRIVERS AND IMPACT DRIVERS/WRENCHES  Drill drivers, Impact drivers/wrenches, Drywall screwdrivers, Combi drills	3
98	IMPACT DRILLS AND DRILLS Impact drills, Drills and angle drills, Stirrers	4
106	ROTARY HAMMERS, DEMOLITION HAMMERS AND BREAKERS  Rotary hammers with SDS plus / SDS max, Demolition hammers with SDS plus / SDS max, Breakers	5
126	WOODWORKING Belt sanders, random orbit sanders and orbital sanders, Routers, palm routers and biscuit joiners, Multi-cutters and multi rotary tools, Planers	6
142	<b>SAWS</b> Jigsaws, Reciprocating saws and band saws, Hand-held circular saws and plunge saws, Guide rail systems	7
164	BENCHTOP TOOLS  Sliding mitre saws, Combination saws, Table saws, Table saw stands, Saw stands for mitre and combination saws, Cold circular saws	8
174	ANGLE GRINDERS AND METALWORKING  Large angle grinders, Small angle grinders, Straight grinders and polishers, Shears, nibblers and cutting grinders	9
194	DUST EXTRACTORS, GLUE GUNS AND HEAT GUNS Cordless dust extractors, Wet/dry dust extractors, Heat guns, Cordless blowers	10
200	LIGHTS, SOUNDS AND HEATED WORK WEAR Cordless lights, Heated work wear	11
208	DIGITAL MEASURING TOOLS  Measuring tasks, Detection tasks, Levelling tasks, Accessories	12
238	OTHER OVERVIEWS	

#### OTHER OVERVIEWS

Tool index

We reserve the right to amend technical specifications, drawings and recommended prices are non-binding. No liability can be accepted for printing errors.





PRO))360

# PRO360 - YOUR DIGITAL CONTROL CENTRE.

Register. Extend the guarantee free of charge. Benefit in the long term.

#### **YOUR ADVANTAGES**

- ▶ You have everything at a glance: The digital tool list provides you with a perfect overview of your tools and their guarantees - irrespective of whether you're on the road or at the PC.
- ▶ You simply have it easier: You can scan identification plates really easily with your smartphone camera to take over your tools without detours directly in your digital inventory list.
- ▶ You also benefit in the future: PRO360 will provide you in the future with even more service offers.

#### **OUR GUARANTEE PROMISE**

Bosch power tools meet the strictest quality standards. For this reason, we are making you a special offer: Extend the guarantee now of your Bosch Professional tools to 3 years. Completely free of charge with a few clicks in PRO360 within 4 weeks after the purchase. The offer applies to all professional power and measuring tools.\*

\*This does not include high-frequency tools, industrial cordless screwdrivers, pneumatic tools and supplied accessories





## IT'S AS EASY AS THIS



1. Create an account



2. Register tool









You can obtain further information on the 3-year guarantee conditions in the service area of the Profes<u>sional web page or directly under:</u> https://www.bosch-professional.com/gb/en/guarantee/conditions

Google Play and the Google Play logo are trademarks of Google LLC.



#### **▶ ONLINE REPAIR SERVICE**

With our online repair enquiry, you can commission us directly to carry out repair work on your tool – quickly and easily, either online or via the Toolbox app. We pick up and return your tool at no cost –

and, of course, you receive the packaging label from us at no cost. We keep you updated on the repair status via e-mail.

#### Online repair is simple and easy:



#### The advantages of the Bosch repair service:

- Products returned back from repair within
   5 working days \*
- · Hassle-free instant repair quote
- · Free collection, even if the warranty has expired (We may still charge delivery in cases where no Fixed Price Quotations are available)
- · Comprehensive safety testing of all mechanical and electrical functions
- · Use of Bosch original spare parts
- · Repair status via e-mail
- · Repairs completed by qualified experts
- Three (3) month guarantee for all chargeable repairs \*
- \* Subject to spare part availability

Service hotline T: 0344 7360109 E: boschservicecentre@bosch.com

#### **► ONLINE SPARE PARTS SERVICE**

#### Precise, safe and reliable:

Bosch offers the spare parts for your tools (such as angle grinders or drills): From the armature and carbon brushes, through to batteries and chargers.

Order your original spare part from our online shop by 3.30 p.m. and your part will usually be delivered\* on the next working day.

\* Please note that spare parts must only be fitted by qualified personnel.

#### The benefits for you:

- · Spare parts are easy to select via an exploded drawing
- · Fast delivery thanks to the high availability of spare parts
- · Spare parts are usually available for 8-10 years after a series is discontinued



#### Ordering your spare part is easy:



#### **CALIBRATION SERVICE**

We take on the job of calibrating your measuring tools so that you can work reliably and all of your tools comply with the legal requirements and standards. Our own test laboratory with special test benches complies with requirements in accordance with ISO 9000ff. The Bosch calibration service is fast, precise and reliable.

#### **Our calibration services:**

- · Cleaning the tool
- · Checking the measuring accuracy
- · If required: Adjusting of the tool
- · Documenting all measured values, including calibration certificate

#### We also offer the following services:

- · Maintenance service
- · Recycling

All of these services can be easily ordered using the online repair form at www.bosch-professional.uk/onlinerepair - please enter the keyword "calibration" or "maintenance" in the comment field.



# YOU DO THE JOB. WE MAKE IT SAFER.

Intelligent PROtection makes powerful work safer.





We at Bosch Professional develop and manufacture power tools with integrated, active PROtection features - innovative tools that reduce the risk of injury or long-term diseases independently, while providing you best performance even under the toughest conditions.

#### ► ACTIVE:

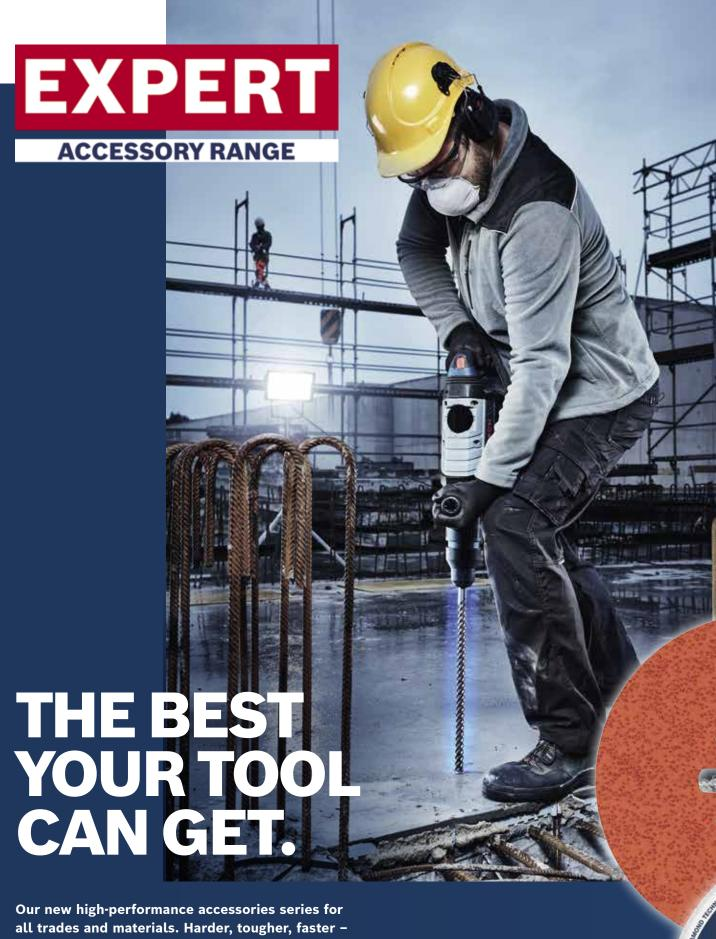
Safer work - thanks to integrated, active PROtection solutions that work independently.

#### ► INTELLIGENT:

Reduction of risks – thanks to sensorbased technologies that identify dangers and intervene as a precautionary measure.

#### **▶ COMPREHENSIVE:**

Higher protection than standard across the range – thanks to a broad selection of PROtection features based on proven Bosch technology in more than 200 Bosch Professional power tools.



EXPERT accessories do the hard work for you and last up to 100 x longer than our standard accessories.

## **WHY EXPERT?**

You can have the best power drill in the world, but it won't make hard work easier unless you equip yourself with the best drill bits. Boost your efficiency with EXPERT accessories by working easier, faster, longer – and with greater precision.













₩ **30**%\*







# DISCOVER THE NEW EXPERT RANGE FOR EFFICIENT WORKING

The EXPERT range features the best and most innovative power tool accessories for all trades and challenges. Each one offers a proven performance advantage to the demanding professional. EXPERT means working faster, cleaner, with greater precision, and making light of the toughest materials. Can you afford not to use EXPERT?



25

Explore more here: **bosch-expert.com** 









## **PRODUCT INNOVATIONS**



Impact driver/wrench GDS 18V-210 C (see page 50)



Impact driver/wrench GDS 18V-1000 C (see page 51)



Impact driver/wrench GDS 18V-1050 HC (see page 51)



Impact driver/wrench GDR 18V-210 C (see page 52)



Impact driver/wrench GDX 18V-210 C (see page 53)



(see page 58)





Heat gun GHG 18V-50 (see page 74)









**Cordless radio GPB 18V-2 C** (see page 204)



Cordless radio **GPB 18V-2 SC** (see page 204)



Cordless radio **GPB 18V-5 SC** (see page 205)



**Rotation laser GRL 650 CHVG +** LR65, RB60, RB6 (see page 227)





The perfect choice for PROs who don't want to miss out on flexibility, performance and compactness.

#### **Summary of contents**

	Summary or contents
20	Batteries
21	Chargers
22	Drill drivers
24	Screwdrivers
24	Impact drivers/wrenches
25	Drywall screwdrivers
26	Combi drills
27	Drill and angle drill
27	Cordless random orbit sander
27	Palm router
28	Multi-cutters and multi rotary tools
28	Planer
28	Jigsaw
29	Reciprocating saw and band saw
29	Hand-held circular saw
29	Angle grinder
29	Shears
30	Dust extractor
30	Worklights
31	Inspection cameras





# WHEN SIZE DOES MATTER.

5 reasons to choose the Professional 12V System.

There's more to a tool than its torque. Smaller, lighter, still powerful enough to put holes through hard metals - the Professional 12V System enables you to do tough work in tight spots.



Discover more: bosch-professional.com



## LIGHTWEIGHT

No one gains when you strain. Our 12V tools weigh as little as 0.5 kg bare. If you need to work in tight spots, crawl into spaces, or work overhead with your arms stretched out, then 12V has the advantage easily.

## **FULLY COMPATIBLE**

One battery fits all since 2005: All our 12V batteries are compatible with new and existing Bosch Professional 12V and 10.8V tools.

## **POWERFUL**

Size without compromise. Our 12V drill driver GSR 12V-35 FC delivers up to 35 Nm and 1,750 rpm while giving you all the power and precision you need for smart, detailed work.

## **BIG MEASURES**

From wall scanners to laser measures, our 12V system offers a diverse range of measuring tools that are known for their robustness, precision, and easy documentation.

## **MAXIMUM PROTECTION**

All our tools are compatible with our L-BOXX storage cases for maximum protection and easy transportation. Also: our 3-year extended guarantee applies to all your 12V tools - and batteries! - at no extra cost. Ah

## **PROFESSIONAL 12V SYSTEM**

#### **BATTERIES, CHARGER**

#### **BATTERY** GBA 12V 2.0Ah Professional



SYSTEM EDITOR COMPATIBLE	
Technical data	
Part number	1 600 Z00
Battery voltage	12 V
Weight	175 g
Comes complete with	02X
1 x battery GBA 12V 2.0Ah (1 600 Z00 02X)	X
Cardboard box	X

#### **BATTERY** GBA 12V 3.0Ah Professional



#### **BATTERY** GBA 12V 6.0Ah Professional



6.0 Ah	ENE
Technical data	
Part number	1 600 A00
Battery voltage	12 V
Weight	385 g
Comes complete with	Х7Н
1 x battery GBA 12V 6.0Ah (1 600 A00 X7H)	X
Cardboard box	х

#### **STARTER SET** 2 x GBA 12V 2.0Ah + GAL 12V-40 Professional



#### **BATTERIES, CHARGER**

#### **STARTER SET** 2 x GBA 12V 3.0Ah + GAL 12V-40 Professional



SYSTEM 100% COMPATIBLE	
Technical data	
Part number	1 600 A01
Battery voltage	12 V
Weight (battery)	175 g
Weight (charger)	450 g
Comes complete with	9RE
2 x battery GBA 12V 3.0Ah (1 600 A00 X79)	X
Cardboard box	X
Quick charger GAL 12V-40 Professional (1 600 A01 9R4)	x

#### STARTER SET 1 x GBA 12V 2.0Ah + 1 x GBA 12V 4.0Ah + **GAL 12V-40 Professional**



#### **STARTER SET** 2 x GBA 12V 6.0Ah + GAL 12V-40 Professional



SYSTEM COMPATIBLE	
Technical data	
Part number	1 600 A01
Battery voltage	12 V
Weight (battery)	365 g
Weight (charger)	450 g
Comes complete with	B21
2 x battery GBA 12V 6.0Ah (1 600 A00 X7H)	x
Cardboard box	x
Quick charger GAL 12V-40 Professional (1 600 A01 9R4)	Х

#### **CHARGER GAL 12V-40 Professional**



#### **CHARGERS, DRILL DRIVERS**

#### **CHARGER GAX 18V-30 Professional**



12V SYSTEM SYSTEM	
Technical data	
Part number	1 600 A01
Battery charging voltage	10,8 - 18 V
Charge current	3.0 A
Weight	800 g
Comes complete with	1AA
Cardboard box	X
Charger GAX 18V-30 (1 600 A01 1AA)	x
Wall mount	X

#### **CHARGER GAA 12V-21 Professional**



#### **DRILL DRIVER Bosch GO Professional**



ELECTRONIC USB CHARGER	1 8
SELECTION	
Technical data	
Part number	0 601 9H2
Torque (soft/hard/max.)	2,5/5/- Nm
No-load speed (1st gear / 2nd gear)	0 – 360 rpm
Max. screw diameter	5 mm
Comes complete with	170
25-piece screwdriver bit set	X
L-BOXX Mini (1 605 438 1GK)	х
Micro USB cable (1 607 000 CG9)	X
USB adapter (2 609 120 718)	x

#### **DRILL DRIVER GSR 12V-15 Professional**



SYSTEM 2-GEAR	
Technical data	
Part number	0 601 868
Battery voltage	12 V
Torque (soft/hard/max.)	15/30/- Nm
No-load speed (1st gear / 2nd gear)	0 - 400 / 0 - 1.300 rpm
Max. screw diameter	7 mm
Max. drilling diameter in wood	19 mm
Max. drilling diameter in steel	10 mm
Comes complete with	101
Body only	x
1/2 L-BOXX inlay for tool (1 600 A00 2V8)	x
Cardboard box	х

#### **DRILL DRIVERS**

#### **DRILL DRIVER GSR 12V-15 Professional**



0 601 868
12 V
15/30- Nm
0-400 rpm
7 mm
19 mm
10 mm
10 mm
1 kg
17A
х
x
х

#### **DRILL DRIVER GSR 12V-15 FC Professional**



#### **DRILL DRIVER GSR 12V-35 Professional**



#### **DRILL DRIVER GSR 12V-35 Professional**

Quick charger GAL 12V-40 Professional (1 600 A01 9R4)



#### DRILL DRIVER, SCREWDRIVERS, IMPACT DRIVER/WRENCH

#### **DRILL DRIVER GSR 12V-35 FC Professional**



#### **SCREWDRIVER GSR 12V-35 HX Professional**



#### **SCREWDRIVER GSR 12V-35 HX Professional**



#### **IMPACT DRIVER GDR 12V-105 Professional**



#### **IMPACT DRIVERS/WRENCHES, DRYWALL SCREWDRIVERS**

#### **IMPACT DRIVER GDR 12V-110 Professional**



#### **IMPACT WRENCH GDS 12V-115 Professional**



#### **DRYWALL SCREWDRIVER** GTB 12V-11 Professional



#### **DRYWALL SCREWDRIVER** GTB 12V-11 Professional



#### **COMBI DRILLS**

#### **COMBI DRILL GSB 12V-15 Professional**



12V SYSTEM 2-GEAR	
Technical data	
Part number	0 601 9B6
Battery voltage	12 V
Torque (soft/hard/max.)	15/30/- Nm
No-load speed (1st gear / 2nd gear)	0 - 380 / 0 - 1.300 rpm
Max. screw diameter	7 mm
Max. drilling diameter in wood	19 mm
Max. drilling diameter in masonry	10 mm
Max. drilling diameter in steel	10 mm
Comes complete with	901
Body only	X
1/2 L-BOXX inlay for tool and charger (1 600 A00 2UV)	х
Cardboard box	х

#### **COMBI DRILL GSB 12V-15 Professional**



#### **COMBI DRILL GSB 12V-15 Professional**



12 V Company	
Technical data	
Part number	0 601 9B6
Battery voltage	12 V
Torque (soft/hard/max.)	15/30- Nm
No load speed (1st gear / 2nd gear)	0 - 380 / 0 - 1.300 rpm
Max. screw diameter	7 mm
Max. drilling diameter in wood	19 mm
Max. drilling diameter in steel	10 mm
Weight excl. battery	1 kg
Comes complete with	97К
1 x 2.0Ah battery	X
1 x 4.0Ah battery	х
GAL 12V-20	X
39A	Х
Tool Bag	X

#### **COMBI DRILL GSB 12V-35 Professional**



#### **COMBI DRILL, DRILL AND ANGLE DRILL, RANDOM ORBIT SANDER, PALM ROUTER**

#### **COMBI DRILL GSB 12V-35 Professional**



#### **DRILL AND ANGLE DRILL GWB 12V-10 Professional**



#### **RANDOM ORBIT SANDER GEX 12V-125 Professional**



#### **PALM ROUTER GKF 12V-8 Professional**



#### **MULTI-CUTTERS AND MULTI ROTARY TOOLS, PLANER, JIGSAW**

#### MULTI-CUTTER GOP 12V-28 Professional



12V SYSTEM CONTROL			BRUSHLESS MOTOR
Technical data			
Part number	0 601 8B5		
Battery voltage	12 V		
No-load rotation	5.000 - 20.000 opm		
Oscillation angle on left and right	1.4 °		
Weight excl. battery	0.81 kg		
Comes complete with	001	002	
Body only	Х	х	
1 x Starlock BIM plunge cut saw blade AIZ 32 APB, Wood + Metal, Curved-Tec (2 608 661 644)	х	х	
Cardboard box	х	-	
L-BOXX 102 (1 600 A01 2FZ)	-	Х	

## MULTI ROTARY TOOL GRO 12V-35 Professional



Technical data		
Part number	0 601 9C5	
Battery voltage	12 V	
No-load speed	5.000 - 35.000 rpm	
Comes complete with	000	070
1 x battery GBA 12V 2.0Ah (1 600 Z00 02X)	-	Х
1/2 L-BOXX inlay for battery and charger (1 600 A00 2WV)	-	х
1/2 L-BOXX inlay for tool (1 600 A00 2WY)	X	х
5 x cutting disc, 32 mm	Х	х
Accessory box	х	х
Arbour (2 610 927 731)	Х	х
Cardboard box	X	-
Collet (1 619 P11 363)	Х	х
Housing adapter (1 619 P11 344)	X	X
Key (2 610 930 692)	X	х
L-BOXX 102 (1 600 A01 2FZ)	-	X
Quick charger GAL 12V-40 Professional (1 600 A01 9R4)	-	х

#### PLANER GHO 12V-20 Professional



10 min	No.		(≣(≣)
12V SYSTEM EXTRA			BRUSHLESS MOTOR
Technical data			
Part number	0 601 5A7		
No-load speed	14,500 rpm		
Planing width, max.	56 mm		
Rebating depth	0 – 17 mm		
Planing depth	0 – 2 mm		
Weight excl. battery	1.5 kg		
Comes complete with	070	071	072
2 x battery GBA 12V 3.0Ah (1 600 A00 X79)	-	x	-
2 x planer blade, 56 x 5.5 x 1.1 mm (2 608 000 672)	Х	X	х
L-BOXX 136 (1 600 A01 2G0)	-	х	х
Quick charger GAL 1230 CV (1 600 A00 R44)	-	х	-
Quick charger GAL 12V-40 Professional (1 600 A01 9R4)	-	х	-

#### JIGSAW GST 12V-70 Professional



(iii) (iii)	-	
Technical data		
Part number	0 601 5A1	
Battery voltage	12 V	
Stroke rate at no load	1.500 - 2.800 spm	
Cutting depth in wood	70 mm	
Mitre cuts	0-45	
Cutting depth in aluminium	3 mm	
Cutting depth in unalloyed steel	3 mm	
Weight excl. battery	1.5 kg	
Comes complete with	001	070
1 x jigsaw blade T 144 D, Speed for Wood (available separately as set of 3: 2 608 630 560)	х	х
1 x jigsaw blade T 308 B, Extra-clean for Wood (available separately as set of 3: 2 608 663 750)	х	х
2 x battery GBA 12V 2.0Ah (1 600 Z00 02X)	-	х
Anti-splinter guard	х	х
Cardboard box	X	-
Dust extraction set	х	х
Glide shoe	X	х
L-BOXX 102 (1 600 A01 2FZ)	-	X
L-BOXX inlay	X	X
Quick charger GAL 12V-40 Professional (1 600 A01 9R4)	-	x

#### **RECIPROCATING SAW AND BAND SAW,** HAND-HELD CIRCULAR SAW, ANGLE GRINDER, SHEAR

#### **RECIPROCATING SAW AND BAND SAW GSA 12V-14 Professional**



12V SYSTEM	
Technical data	
Part number	0 601 64L
Battery voltage	12 V
Stroke lengths	14,5 mm
Cutting depth in wood	65 mm
Cutting depth in metal profiles and metal pipes	50 mm
Stroke rate (1st gear / 2nd gear)	0 - 3.000 spm
Comes complete with	902
Body only	X
1 x reciprocating saw blade S 511 DF, Flexible for Wood + Metal (available separately as set of 2: 2 608 657 722)	x
1 x reciprocating saw blade S 522 EF, Flexible for Metal (available separately as set of 2: 2 608 657 721)	х
1/2 L-BOXX inlay for tool (1 600 A00 2VM)	x
Cardboard box	x

#### HAND-HELD CIRCULAR SAW **GKS 12V-26 Professional**



Battery voltage	12 V		
No-load speed	1.400 rpm		
Max. cutting capacity in wood (90°)	26.5 mm		
Max. cutting capacity in wood (45°)	17 mm		
Saw blade diameter	85 mm		
Saw blade bore diameter	15 mm		
Comes complete with	001	002	070
1 x circular saw blade, Standard for Wood, 85 x 15 x 1.1 mm, 20 (2 608 643 071)	x	х	х
1/2 L-BOXX inlay for charger (1 600 A00 2WY)	-	x	х
1/2 L-BOXX inlay for tool (1 600 A00 2WU)	-	x	х
2 x battery GBA 12V 2.0Ah (1 600 Z00 02X)	-	-	х
Cardboard box	x	-	-
Dust extraction adapter	х	x	х
Hex key	x	x	X
L-BOXX 136 (1 600 A01 2G0)	-	x	х
Parallel guide/guide rail adapter (1 619 P10 829)	x	х	х
Quick charger GAL 12V-40 Professional (1 600 A01 9R4)	=	-	х

#### **ANGLE GRINDER GWS 12V-76 Professional**



min-/rpm		
12V SYSTEM		
Technical data		
Part number	0 601 9F2	
Battery voltage	12 V	
No-load speed	19.500 rpm	
Grinding/cutting disc, diameter	76 mm	
Bore size, diameter	10.0 mm	
Grinding spindle thread	M5	
Weight excl. battery	0.5 kg	
Comes complete with	000	003
Body only	Х	Х
1 x carbide cutting disc, Carbide Multiwheel, 76 x 10 mm (2 608 623 011)	х	х
1/2 L-BOXX inlay for charger and battery	-	х
1/2 L-BOXX inlay for GWS 12V-76 (1 600 A00 F0F)	х	х
2 x inox cutting disc, Expert for Inox, 76 x 10 mm (available separately as set of 5: 2 608 601 520)	х	х
Cardboard box	х	-
L-BOXX 102 (1 600 A01 2FZ)	-	х
Protective guard (2 608 000 632)	х	х

#### **SHEAR** GSC 12V-13 Professional



Battery voltage	12 V
Cutting capacity in steel (400 N/mm²), max.	1.3 mm
Cutting capacity in aluminium (200 N/mm²), max.	2.0 mm
No-load stroke rate	3,600 spm
Comes complete with	105
Body only	x
1/2 L-BOXX inlay for tool (1 600 A00 2VD)	x
Cardboard box	x
Hex key	x

#### **SHEAR, DUST EXTRACTOR, WORKLIGHTS**

#### SHEAR **GUS 12V-300 Professional**




Technical data		
Part number	0 601 9B2	
Battery voltage	12 V	
No-load stroke rate	700 spm	
Comes complete with	901	
Body only	x	
1/2 L-BOXX inlay for tool (1 600 A00 2W3)	х	
Cardboard box	x	

#### **DUST EXTRACTOR GAS 12V Professional**



Container volume	0.35 L
Filter surface area	408 cm <sup>2</sup>
Max. vacuum pressure (turbine)	45 mbar
Max. airflow rate (turbine)	15.0 l/s
Weight excl. battery	0.7 kg
Comes complete with	000
Body only	х
1 x flat-pleated filter (2 607 432 046)	х
Cardboard box	х
Crevice nozzle (spare part number 1 600 A00 2PP)	Х

#### **WORKLIGHT GLI 12V-80 Professional**



80 LUMEN	
Technical data	
Part number	0 601 437
Battery voltage	12 V
Max. operating time 12 V	590 mins/Ah
Weight excl. battery	0.14 kg
Luminous flux	80 lumen
Comes complete with Body only	V00 x

#### **WORKLIGHT GLI 12V-300 Professional**

12V



SYSTEM	
Technical data	
Part number	0 601 4A1
Battery voltage	12 V
Max. operating time 12 V	180 mins/Ah
Weight excl. battery	0.15 kg
Luminous flux	300 lumen
Comes complete with	000
Body only	x
Cordless torch GLI 12V-300 Professional (0 601 4A1 000)	х

#### **WORKLIGHT, INSPECTION CAMERAS**

#### **WORKLIGHT GLI 12V-330 Professional**



SYSTEM WORK LIGHT		
Technical data		
Part number	0 601 4A0	
Battery voltage	12 V	
Max. operating time 12 V	180 mins/Ah	
Weight excl. battery	0.3 kg	
Luminous flux	330 lumen	
Comes complete with	000	
Body only	х	
Cardboard box	x	

#### **INSPECTION CAMERA** GIC 120 C Professional



UP IS UP	
Technical data	
Part number	0 601 241
Battery voltage	12 V
Display size	3.5 "
Display resolution	320 x 240 px
Diameter of camera head	8.5 mm
Length of camera cable	120 cm
Comes complete with	200
4 x 1.5 V LR6 battery (AA)	x
4GB MicroSD card	х
AA1 alkaline battery adapter (1 608 M00 C1B)	x
Camera cable for GIC 120 C, $8.5~\mathrm{mm}$ diameter, 120 cm long (1 600 A00 9B9)	х
Hook, magnet, mirror	x
L-BOXX inlay	х
Micro USB cable	x

#### **INSPECTION CAMERA** GIC 120 C Professional



POWER	
Technical data	
Part number	0 601 241
Battery voltage	10.8 V
Display size	3.5"
Display resolution	320 x 240 px
Diameter of camera head	8.5 mm
Length of camera cable	120 cm
Comes complete with	271
Body only	х
12 V 1.5Ah charger	х
4GB MicroSD Card	
Camera cable for GIC 120 C, 8.5 mm diameter, 120 cm long (1 600 A00 9B9)	Х
Hook, magnet, mirror	x
L-BOXX inlay	x
Micro USB cable	x





The Professional 18V System combines ultimate performance with compact dimensions and minimum weight to make your toughest job easier – with professional tools, our most powerful batteries ever and the fastest charging solutions.

#### **Summary of contents**


36	BITURBO
40	Click&Go
42	Batteries
46	Chargers
47	Drill drivers
50	Impact drivers/wrenches
52	Combi drills
56	Rotary hammers
60	Orbital sanders
61	Cordless random orbit sander
61	Multi-cutters and multi rotary tools
62	Planers
63	Jigsaws
63 63	Jigsaws Reciprocating saws and band saws
63	Reciprocating saws and band saws
63 64	Reciprocating saws and band saws  Hand-held circular saws
63 64 67	Reciprocating saws and band saws  Hand-held circular saws  Plunge saws
63 64 67 67	Reciprocating saws and band saws Hand-held circular saws Plunge saws Sliding mitre saws
63 64 67 67 68	Reciprocating saws and band saws Hand-held circular saws Plunge saws Sliding mitre saws Angle grinders
63 64 67 67 68 72	Reciprocating saws and band saws Hand-held circular saws Plunge saws Sliding mitre saws Angle grinders Straight grinders
63 64 67 67 68 72 73	Reciprocating saws and band saws Hand-held circular saws Plunge saws Sliding mitre saws Angle grinders Straight grinders Shear
63 64 67 67 68 72 73	Reciprocating saws and band saws Hand-held circular saws Plunge saws Sliding mitre saws Angle grinders Straight grinders Shear Dust extractors
63 64 67 67 68 72 73 73	Reciprocating saws and band saws Hand-held circular saws Plunge saws Sliding mitre saws Angle grinders Straight grinders Shear Dust extractors Caulk guns





# EXTREME POWER MADE EASIER

The Professional 18V System will work harder for you than your boss. Fully compatible since 2008, our 18V cordless system is a complete range of tools that deliver equivalent corded power up to an astonishing 2,000W - all with just one 18V battery. Tough work has never been easier.





# 5 WAYS WE MAKE TOUGH WORK EASIER



Innovation often comes at the cost of compatibility, but not with Bosch Professional. Compatible since 2008, all of our Professional 18V System batteries can be used with all new and existing tools in the same voltage class.





Our tools, batteries and chargers are guaranteed to withstand tough work. Don't believe us? We'll cover you for it. You can extend your guarantee to 3 years - free of charge. Simply register your tools and batteries within 4 weeks of purchase via our digital service center PRO360.



# **EASY MOBILITY**

Some call it storage. We call it mobility. Discover the L-BOXX: Easy to carry, easy to stack, easy to stay on the move. Our storage and transportation cases are compatible with Sortimo vehicle racks and can be adapted to fit your tools, batteries, accessories, and chargers.

# UNIVERSAL BATTERY **PARTNERS**

We opened up the Professional 18V System so that you can even use our batteries with other professional brands. With 60 million batteries already sold, we're paving the future of the universal battery - together. More compatibility, more freedom.





Discover more: bosch-professional.com



## BITURBO: CORDED POWER WITHOUT THE CORD

Up to 2,000W of equivalent corded power with just one 18V battery. Unbelievable? Nope. Just BITURBO Brushless.

A few years ago, you couldn't take on heavy-duty jobs with a cordless tool. Today, you have BITURBO Brushless. Discover our heavy-duty 18V series that delivers corded performance – with just one ProCORE18V battery. Extreme power has never felt so light in your hands.



## THE POWER OF 18 VOLTS

Why offer corded power with "just" 18 volts? Because we can. Because this way you get outstanding power-to-weight ratio - and full compatibility within an 18V system you already have. No need to switch voltage classes. With the power of 18 volts, we make your tools lighter, safer, more flexible – and tough work easier.





#### **BITURBO BRUSHLESS TOOLS**

- High-performance brushless motors: Using the world's strongest commercially available magnets, the motor exploits the full potential of ProCORE18V batteries for up to 2,000W of corded power
- Optimal airflow enables excellent cooling so tools can work uninterrupted for long periods of time
- Maximum comfort and improved user protection with our top features, e.g.: Soft Start, KickBack Control, Vibration Control, Drop Control, Intelligent Brake System, Connectivity

For maximum power of BITURBO tools, use ProCORE18V 5.5Ah, 8.0Ah or 12.0Ah batteries.





#### **ProCORE18V BATTERIES**

- Latest cell technology and intelligent battery management deliver 87% more power than conventional batteries\*
- COOLPACK 2.0 technology provides superior heat dissipation for 135% longer lifetime than standard batteries
- Recommended for BITURBO tools: 5.5Ah, 8.0Ah, 12.0Ah

Also compatible with our standard 18V Bosch Professional tools.

<sup>\*</sup> Bosch ProCORE18V 8.0Ah vs. Bosch GBA 18V 6.0Ah (continuous current; ProCORE18V 8.0Ah: 90A vs. GBA 18V 6.0Ah: 48A)

18V SYSTEM

## UNBELIEVABLE? NOPE, JUST BITURBO.

**GWX 18V-15 S**( ANGLE GRINDER

**50% stronger** than all our previous cordless angle grinders

**255 cuts** with one battery charge in 12 mm-thick rebar

Outperforms

corded equivalent

due to extremely

high grinding speed <sup>1</sup>

High user protection: Intelligent "X-Brake", KickBack Control, Drop Control, Restart Protection GBH 18V- 45 C ROTARY HAMMER SDS MAX

Corded performance with 12.5 J impact energy <sup>2</sup>

Lightest tool in its class 3

Best drilling distance in its class: 4.27 m with just one charge 4

Outstanding tool control: Soft Start, KickBack Control reduces hazards from sudden tool reactions GBH 18V-34. CF ROTARY HAMMER SDS PLUS

Up to 5.8 J impact energy

**Most powerful** cordless SDS plus hammer on the market <sup>5</sup>

Unparalleled drilling speed at diameter **25 mm** <sup>6</sup>

Outstanding tool control: Soft Start, KickBack Control, and three different working modes



<sup>&</sup>lt;sup>1</sup> Corded GWS 13-125 CIE vs. cordless GWX 18-15 SC incl. ProCORE18V 8.0Ah. <sup>2</sup> Comparable performance to corded GBH 8-45 DV <sup>3</sup> As of February 2020. Weight of GBH 18V-45 C incl. ProCORE18V 12.0 Ah according to EPTA Procedure 01:2014 = 9.3 kg. <sup>4</sup> As of February 2020. Resulting out of 150mm-deep holes with 25mm Drill Bit in Concrete C30/37 using ProCORE18V 12.0Ah. Tested by DEKRA Testing and Certification GmbH (Test Report 3414140.04) on behalf of Bosch Power Tools GmbH <sup>5</sup> As of February 2020. 5,8 Joule Impact Energy according to EPTA Procedure 05:2016. <sup>6</sup> As of February 2020. At 25 mm drilling in secretar C30/27 using



ProCORE18V 8.0Ah. Tested by DEKRA Testing and Certification GmbH (Test Report 3414140.05) on behalf of Bosch Power Tools GmbH. Orded GKS 65 GCE vs. cordless GKS 18V-68 GC incl. ProCORE18V 8.0Ah. As of February 2020. Tested by DEKRA Testing and Certification GmbH (Test Report 341653200) on behalf of Bosch Power Tools GmbH. As of February 2021. Comparison done by DEKRA Testing and Certification GmbH (Test Report 34158800) on behalf of Robert Bosch Power Tools GmbH. Order Tools GmbH. Order Tools GmbH (Test Report 3415800) on behalf of Robert Bosch Power Tools GmbH (Test Report 3415800) on behalf of Robert Bosch Power Tools GmbH (Test Report 3415800) on behalf of Robert Bosch Power Tools GmbH (Test Report 3417650.01).

#### **BATTERIES**

#### **BATTERY** GBA 18V 2.0Ah Professional



18V SYSTEM 2.0	
Technical data	
Part number	1 600 Z00
Battery voltage	18 V
Weight	350 g
Comes complete with	036
1 x battery GBA 18V 2.0Ah (1 600 Z00 036)	x
Cardboard box	x

#### **BATTERY** GBA 18V 3.0Ah Professional



#### **BATTERY** GBA 18V 3.0Ah Compact Professional



COOLAGE PARENTS	18V****
SYSTEM Technical data	
Part number	1 600 A01
Battery voltage	18 V
Weight	360 g
Comes complete with	2UV
1 x battery GBA 18V 3.0Ah (1 600 A01 2UV)	X
Cardboard box	X

#### **BATTERY** GBA 18V 4.0Ah Professional



#### **BATTERIES**

#### **BATTERY** GBA 18V 5.0Ah Professional



SYSTEM Ah	
Technical data	
Part number	1 600 A00
Battery voltage	18 V
Weight	620 g
Comes complete with	2U5
1 x battery GBA 18V 5.0Ah (1 600 A00 2U5)	х
Cardboard box	х

#### **BATTERY** ProCORE18V 4.0Ah Professional



10001111101		
Technical data		
Part number	1 600 A01	
Battery voltage	18 V	
Weight	515 g	
Comes complete with	6GB	
1 x battery ProCORE18V 4.0Ah (1 600 A01 6GB)	х	
Cardboard box	x	

#### **BATTERY ProCORE18V 5.5Ah Professional**









#### **BATTERY ProCORE18V 8.0Ah Professional**







1 600 A01	
1 600 A01	
18 V	
955 g	
6GK	
Х	
х	
	18 V 955 g <b> 6GK</b> x

#### **BATTERIES**

18V SYSTEM

#### **BATTERY** ProCORE18V 12.0Ah Professional



Pro <b>CORE</b> 18V	Pio
<b>BITURBO</b> BRUSHLESS	
Technical data	
Part number	1 600 A01
Battery voltage	18 V
Weight	1,350 g
Comes complete with	6GU
1 x battery ProCORE18V 12.0Ah (1 600 A01 6GU)	x
Cardboard box	х

#### STARTER SET 2 x GBA 18V 4.0Ah + GAL 18V-40 Professional



Can in can	
Technical data	
Part number	1 600 A01
Battery voltage	18 V
Weight (battery)	619 g
Weight (charger)	550 g
Comes complete with	9S1
2 x battery GBA 18V 4.0Ah (1 600 Z00 038)	х
Cardboard box	X
Quick charger GAL 18V-40 Professional (1 600 A01 9RK)	х

#### STARTER SET 2 x GBA 18V 5.0Ah + GAL 1880 CV Professional



18V SYSTEM	
Technical data	
Part number	1 600 A00
Battery voltage	18 V
Weight (battery)	600 g
Weight (charger)	700 g
Comes complete with	B8K
2 x battery GBA 18V 5.0Ah (1 600 A00 2U5)	х
Cardboard box	x
Quick charger GAL 1880 CV (1 600 A00 B8G)	x

#### **STARTER SET** 1 x ProCORE18V 4.0Ah + GAL 18V-40 **Professional**





Pro CORE 18V

Technical data	
Part number	1 600 A01
Battery voltage	18 V
Weight (battery)	515 g
Weight (charger)	550 g
Battery 1 capacity	4 Ah
Comes complete with	U7V
1 x battery ProCORE18V 4.0Ah (1 600 A01 6GB)	х
Cardboard box	х
Quick charger GAL 18V-40 Professional (1 600 A01 9RK)	х

#### **BATTERIES**

#### **STARTER SET**

2 x ProCORE18V 4.0Ah + GAL 18V-40

#### **Professional**











**STARTER SET** 

2 x ProCORE18V 5.5Ah +

**GAL 1880 CV Professional** 







Pro	COR	<b>E</b> 18V
-----	-----	--------------

Technical data	
Part number	1 600 A01
Battery voltage	18 V
Weight (battery)	515 g
Weight (charger)	550 g
Comes complete with	BA4
2 x battery ProCORE18V 4.0Ah (1 600 A01 6GB)	Х
Cardboard box	х
Quick charger GAL 18V-40 Professional (1 600 A01 9RK)	х

#### **BITURBO**

BRUSHLESS	
Technical data	
Part number	1 600 A02
Battery voltage	18 V
Weight (battery)	955 g
Weight (charger)	700 g
Battery 1 capacity	5.5 Ah
Comes complete with	14D
2 x battery ProCORE18V 5.5Ah (1 600 A02 149)	х
Cardboard box	x
Quick charger GAL 1880 CV (1 600 A00 B8H)	x

#### **STARTER SET**

2 x ProCORE18V 8.0Ah + GAL 18V-160 C + GCY 42 Professional













**STARTER SET** 

42 Professional



2 x ProCORE18V 12.0Ah + GAL 18V-160 C + GCY





#### **BITURBO**

BRUSHLESS	
Technical data	
Part number	1 600 A01
Battery voltage	18 V
Weight (battery)	1,350 g
Weight (charger)	950 g
Battery 1 capacity	12 Ah
Comes complete with	6GZ
1 x Bluetooth Low Energy module GCY 42 Professional (1 600 A01 6NH)	х
2 x battery ProCORE18V 12.0Ah (1 600 A01 6GU)	х
Cardboard box	x
Quick charger GAL 18V-160 C Professional (1 600 A01 9S7)	х

BRUSHLESS	
Technical data	
Part number	1 600 A01
Battery voltage	18 V
Weight (battery)	955 g
Weight (charger)	950 g
Comes complete with	6GR
1 x Bluetooth Low Energy module GCY 42 Professional (1 600 A01 6NH)	х
2 x battery ProCORE18V 8.0Ah (1 600 A01 6GK)	х
Cardboard box	x
Quick charger GAL 18V-160 C Professional (1 600 A01 9S7)	Х

#### **CHARGERS**

#### **CHARGER GAL 18V-40 Professional**



18V 4.0 A	
Technical data	
Part number	1 600 A01
Battery charging voltage	14,4 - 18 V
Weight	550 g
Charge current	4.0 A
Comes complete with	9RK
Cardboard box	x
Quick charger GAL 18V-40 Professional (1 600 A01 9RK)	Х

#### **CHARGER GAL 1880 CV Professional**



#### **CHARGER** GAL 18V-160 C & GCY 42 Professional



18V 16.0 A	The same of the sa
BITURBO BRUSHLESS	
Technical data	
Part number	1 600 A01
Battery charging voltage	14,4 - 18 V
Weight	950 g
Charge current	16.0 A
Comes complete with	958
1 x Bluetooth Low Energy module GCY 42 Professional (1 600 A01 6NH)	Х
Cardboard box	х
Quick charger GAL 18V-160 C Professional (1 600 A01 9S7)	х


#### **CHARGER** GAL 18V6-80 Professional



Technical data	
Part number	1 600 A01
Battery charging voltage	14,4 - 18 V
Weight	1,800 g
Charge current	8.0 A
Comes complete with	U9М
Cardboard box	х
L-BOXX adapter for GAL 18V6-80	x

#### **CHARGERS, DRILL DRIVER**

#### **CHARGER GAA 18V-24 Professional**



#### **CHARGER GAX 18V-30 Professional**



#### **CONNECTIVITY MODULE GCY 42 Professional**



Technical data	
Part number	1 600 A01
Comes complete with	6NH
-	-

#### **DRILL DRIVER GSR 18V-28 Professional**

63/28



Nm META-CHUCK	Car	
Technical data		
Part number	0 601 9H4	
Battery voltage	18 V	
Torque (soft/hard/max.)	28/63/- Nm	
No-load speed (1st gear / 2nd gear)	0 – 500 / 0 – 1.900 rpm	
Max. screw diameter	8 mm	
Max. drilling diameter in wood	38 mm	
Max. drilling diameter in steel	13 mm	
Weight excl. battery	1.1 kg	
Comes complete with	100	
Body only	x	
Cardboard box	x	

#### **DRILL DRIVERS**

#### **DRILL DRIVER GSR 18V-55 Professional**



#### **DRILL DRIVER GSR 18V-55 Professional**



#### **DRILL DRIVER GSR 18V-60 C Professional**



#### **DRILL DRIVER GSR 18V-60 C Professional**




#### **DRILL DRIVERS**

#### **DRILL DRIVER GSR 18V-60 FC Professional**



#### **DRILL DRIVER GSR 18V-110 C Professional**



### **DRILL DRIVER**



#### **DRILL DRIVER** GSR 18V-150 C Professional



#### **DRILL DRIVER, IMPACT DRIVERS/WRENCHES**

#### **DRILL DRIVER GSR 18V-150 C Professional**



#### **IMPACT WRENCH** GDS 18V-210 C Professional



Connectivity modes via App	Yes		
Weight excl. battery	1.2 kg		
Comes complete with	300	301	
Body only	х	х	
GCY42 Bluetooth module	-	х	
L-BOXX	-	x	

#### **IMPACT WRENCH** GDS 18V-300 Professional



18V SYSTEM		and A	
Technical data			
Part number	0 601 9D8 .		
Battery voltage	18 V		
Torque, max.	300 Nm		
Screw diameter	M 10 - M 18	3	
No-load speed	0-2.400 rpm	ı	
Impact rate	0-3.400 bpn	n	
Tool holder	1/2" Square	•	
Weight excl. battery	1.3 kg		
Comes complete with	200	201	270
1/2 L-BOXX inlay for accessories (1 600 A00 2WC)	-	х	х
1/2 L-BOXX inlay for tool (1 600 A00 M7R)	x	x	x
2 x battery ProCORE18V 4.0Ah (1 600 A01 6GB)	-	-	х
Cardboard box	х	-	-
L-BOXX 136 (1 600 A01 2G0)	-	x	х
Quick charger GAL 18V-40 Professional (1 600 A01 9RK)	-	-	Х

#### **IMPACT WRENCH** GDS 18V-1000 Professional



#### **IMPACT DRIVERS/WRENCHES**

#### **IMPACT WRENCH** GDS 18V-1000 C Professional



#### **IMPACT WRENCH** GDS 18V-1050 H Professional







l	100	0	Nn	J	
ı	2/	В	C	)	

<b>BITURBO</b> BRUSHLESS		0		
Technical data				
Part number	0 601 9J8	l		
Torque, max.	1000 Nm			
Screw diameter	M 14 - M	24		
No-load speed	0-1.750 rp	om		
No-load speed (1st level)	0-800 rpm	ı		
Impact rate	0-2.600 b	pm		
Tool holder	1/2" Squa	are		
Weight excl. battery	2.9 kg			
Comes complete with	000	001	070	071
1 x Bluetooth Low Energy module GCY 42 Professional (1 600 A01 6NH)	=	x	=	=
1/1 L-BOXX inlay for tool and charger (1 600 A02 58Y)	-	x	X	x
2 x battery ProCORE18V 5.5Ah (1 600 A02 149)	-	-	-	x
2 x battery ProCORE18V 8.0Ah	_	_	х	_
(1 600 A01 6GK)				
(1 600 A01 6GK) Cardboard box	x	-	-	-
	x -	- x		- x



#### **IMPACT WRENCH** GDS 18V-1050 HC Professional











Technical data			
Part number	0 601 9J8	•	
Torque, max.	1050 Nm		
Screw diameter	M 14 - M 24		
No-load speed	0-1.750 rpm		
No-load speed (1st level)	0-800 rpm		
Impact rate	0-2.600 bpm		
Tool holder	3/4" Square		
Weight excl. battery	2.9 kg		
Comes complete with	200	201	
Darder and to			

T 11 11	0/40.0	
Tool holder	3/4" Square	
Weight excl. battery	2.9 kg	
Comes complete with	200	201
Body only	х	Х
1 x Bluetooth Low Energy module GCY 42 Professional (1 600 A01 6NH)	-	х
1/1 L-BOXX inlay for tool and charger (1 600 A02 58Y)	-	х
Cardboard box	х	-
L-BOXX 136 (1 600 A01 2G0)	-	X



Part number	0 601 9G5
Torque, max.	160 Nm
Screw diameter	M 6 - M 14
No-load speed	0-2.800 rpm
Impact rate	0-3.600 bpm
Tool holder	1/4" Hex Uni
Weight excl. battery	1.02 kg
Comes complete with	104
Body only	x
1/2 L-BOXX inlay for accessories (1 600 A00 2WC)	х
1/2 L-BOXX inlay for tool (1 600 A00 M7R)	х
L-BOXX 136 (1 600 A01 2G0)	x

#### **IMPACT DRIVERS/WRENCHES, COMBI DRILL**

#### **IMPACT DRIVER GDR 18V-200 Professional**



#### **IMPACT DRIVER** GDR 18V-200 C Professional



#### **IMPACT DRIVER** GDR 18V-210 C Professional



RODE MODE		
Technical data		
Part number	0 601 9J0	
Max tightening torque	210 Nm	
Torque	0-100 / 140 / 210 Nm	
Anvil type	1/4" Hex	
Speed settings	3	
No-load speed	0-1,100 / 2,300 / 3,40	0 rpm
No-load impact rate	0-2,200 / 3,400 / 4,000	0 bpm
Machine screw diameter	M6 - M16	
Connectivity modes via App	Yes	
Weight excl. battery	1.2 kg	
Weight excl. battery  Comes complete with	1.2 kg 100	101
,		101 x
Comes complete with	100	
Comes complete with Body only	100	х
Comes complete with Body only GCY42 Bluetooth module	100 x	x x
Comes complete with Body only GCY42 Bluetooth module	100 x	x x
Comes complete with Body only GCY42 Bluetooth module	100 x	x x
Comes complete with Body only GCY42 Bluetooth module	100 x	x x
Comes complete with Body only GCY42 Bluetooth module	100 x	x x
Comes complete with Body only GCY42 Bluetooth module	100 x	x x
Comes complete with Body only GCY42 Bluetooth module	100 x	x x
Comes complete with Body only GCY42 Bluetooth module	100 x	x x

#### **IMPACT DRIVER/WRENCH GDX 18V-200 Professional**



#### **IMPACT DRIVERS/ WRENCHES, COMBI DRILLS**

#### **IMPACT DRIVER/WRENCH GDX 18V-200 Professional**

#### **© ③** Technical data Torque, max. 200 Nm Screw diameter M 6 - M 16 0-3.400 rpm No-load speed 0-4.200 bpm 1/4" Hex Uni; 1/2" Square Tool holder 1.2 kg Weight excl. battery Comes complete with 1/2 L-BOXX inlay for accessories (1 600 A00 2WC) 1/2 L-BOXX inlay for tool and charger (1 600 A01 CU5) 2 x battery GBA 18V 5.0Ah (1 600 A00 2U5) L-BOXX 136 (1 600 A01 2G0) L-Case (1 600 A02 59U) Quick charger GAL 18V-40 Professional (1 600 A01 9RK)

#### **IMPACT DRIVER/WRENCH** GDX 18V-210 C Professional



#### **COMBI DRILL GSB 18V-21 Professional**

55/21 Nm



Technical data		
Part number	0 601 9H1	
Battery voltage	18 V	
Torque (soft/hard/max.)	21/55/- Nm	
No-load speed (1st gear / 2nd gear)	0 - 480 / 0 - 1.800 rpm	
Max. screw diameter	10 mm	
Max. drilling diameter in wood	35 mm	
Max. drilling diameter in masonry	10 mm	
Max. drilling diameter in steel	10 mm	
Weight excl. battery	1.2 kg	
Comes complete with	176	
Body only	х	

#### **COMBI DRILL GSB 18V-21 Professional**



55/21		
Technical data		
Part number	0 601 9H1	
Battery voltage	18 V	
Torque (soft/hard/max.)	21/55/- Nm	
No-load speed (1st gear / 2nd gear)	0 - 480 / 0 - 1.800 rpm	
Max. screw diameter	10 mm	
Max. drilling diameter in wood	35 mm	
Max. drilling diameter in masonry	10 mm	
Max. drilling diameter in steel	10 mm	
Weight excl. battery	1.2 kg	
Comes complete with	108	
Body only	x	
L-BOXX 136 (1 600 A01 2G0)	x	

#### **COMBI DRILLS**

55/21

#### **COMBI DRILL GSB 18V-21 Professional**



Nm 1.5-13 mm	
Technical data	
Part number	0 601 9H1
Battery voltage	18 V
Torque (soft/hard/max.)	21/55/- Nm
No-load speed (1st gear / 2nd gear)	0 - 480 / 0 - 1.800
Max. screw diameter	10 mm
Max. drilling diameter in wood	35 mm
Max. drilling diameter in masonary	11 mm
Max. drilling diameter in steel	10 mm
Weight excl. battery	1.2 kg
Comes complete with	175
2 x 2 Ah batteries	X
Quick charger GAL 18V-40 Professional (1 600 A01 9RJ)	х
	x
(1 600 A01 9RJ)	

#### **COMBI DRILL GSB 18V-28 Professional**

63/28



Nm MEDIL GRUCK 1.5-42mm	1	
Technical data		
Part number	0 601 9H4	
Battery voltage	18 V	
Torque (soft/hard/max.)	28/63/- Nm	
No-load speed (1st gear / 2nd gear)	0 - 500 / 0 -	1.900 rpm
Max. screw diameter	8 mm	
Max. drilling diameter in wood	38 mm	
Max. drilling diameter in masonry	13 mm	
Max. drilling diameter in steel	13 mm	
Weight excl. battery	1.2 kg	
Comes complete with	000	008
Body only	х	х
Cardboard box	X	-
L-BOXX 136 (1 600 A01 2G0)	=	x

#### **COMBI DRILL GSB 18V-55 Professional**





BRUSHLESS MOTOR
) 601 9H5
28/55/- Nm
0 – 460 / 0 – 1.800 rpm
0 mm
85 mm
3 mm
3 mm
l.1 kg
370
3

#### **COMBI DRILL GSB 18V-55 Professional**





55/28 Nm NTS. GROCE		YE	BRUSHLESS MOTOR
Technical data			
Part number	0 601 9H5		
Torque (soft/hard/max.)	28/55/- Nm		
No-load speed (1st gear / 2nd gear)	0 - 460 / 0 - 1	.800 rpm	
Max. screw diameter	10 mm		
Max. drilling diameter in wood	35 mm		
Max. drilling diameter in masonry	13 mm		
Max. drilling diameter in steel	13 mm		
Weight excl. battery	1.1 kg		
Comes complete with	302	303	
Cardboard box	x	-	
L-BOXX 136 (1 600 A01 2G0)	-	x	
L-BOXX inlay for tool	-	x	

#### **COMBI DRILLS**

#### **COMBI DRILL GSB 18V-55 Professional**



#### **COMBI DRILL** GSB 18V-60 C Professional



#### **COMBI DRILL GSB 18V-60 C Professional**



#### **COMBI DRILL** GSB 18V-60 C Professional



#### **COMBI DRILLS**

#### **COMBI DRILL** GSB 18V-110 C Professional



#### **COMBI DRILL** GSB 18V-110 C Professional



#### **COMBI DRILL** GSB 18V-110 C Professional



#### **COMBI DRILL** GSB 18V-150 C Professional



#### **COMBI DRILLS, ROTARY HAMMERS**

#### **COMBI DRILL** GSB 18V-150 C Professional



#### **ROTARY HAMMER GBH 18 V-LI Compact Professional**



#### **ROTARY HAMMER GBH 18V-26 Professional**



VIBRATION LED LIGHT			KICKBACK CONTROL
Technical data			
Part number	0 611 909		
Battery voltage	18 V		
Drilling dia. in concrete with hammer drill bits	4 - 26 mm		
Max. drilling diameter in metal	13 mm		
Max. drilling diameter in wood	30 mm		
Max. impact energy	2.6 J		
Rated speed	0 – 980 rpm		
Impact rate at rated speed	0 – 4.350 bpm		
Tool holder	SDS plus		
Comes complete with	000	001	
1/1 L-BOXX inlay for tool (1 600 A00 HP1)	-	x	
Auxiliary handle (2 602 025 141)	X	х	
Cardboard box	X	-	
Depth stop 210 mm (1 613 001 010)	x	x	
L-BOXX 136 (1 600 A01 2G0)	-	x	
Machine cloth	x	x	

#### **ROTARY HAMMER GBH 18V-26 D Professional**

Cardboard box Machine cloth



#### **ROTARY HAMMERS**

#### ROTARY HAMMER GBH 18V-26 F Professional



TO LED LIGHT  18V SYSTEM			KICKBACK CONTROL
Technical data			
Part number	0 611 910		
Battery voltage	18 V		
Drilling dia. in concrete with hammer drill bits	4 - 26 mm		
Max. drilling diameter in metal	13 mm		
Max. drilling diameter in wood	30 mm		
Max. impact energy	2.6 J		
Rated speed	0 – 980 rpm		
Impact rate at rated speed	0 - 4.350 bpm		
Tool holder	SDS plus		
Comes complete with	000	072	078
1/1 L-BOXX inlay for tool (1 600 A00 HP1)	-	X	x
2 x battery GBA 18V 6.0Ah (1 600 A00 4ZN)	-	x	-
2 x battery ProCORE18V 8.0Ah (1 600 A01 6GK)	-	-	х
Auxiliary handle (2 602 025 141)	x	x	x
Cardboard box	х	-	-

# 1/1 LBOXX inlay for tool (1 600 A00 HP1) x x 2 x battery GBA 18V 6.0Ah (1 600 A00 4ZN) x 2 x battery ProCORE18V 8.0Ah (1 600 A01 6GK) Auxiliary handle (2 602 025 141) x x x Cardboard box x Depth stop 210 mm (1 613 001 010) x x x LBOXX 136 (1 600 A01 2G0) x x Machine cloth x x Quick change chuck 13 mm (2 608 572 212) x x x Quick charger GAL 1880 CV (1 600 A00 B8G) x Quick charger GAL 18V-160 C Professional (1 600 A01 957) x x SDS plus quick-change chuck (2 608 572 213) x x x

## ROTARY HAMMER GBH 18V-34 CF Professional



BITURBO BRUSHLESS	KICKBACK
Technical data	
Part number	0 611 914
Drilling dia. in concrete with hammer drill bits	8 - 32 mm
Max. drilling diameter in metal	13 mm
Max. drilling diameter in wood	40 mm
Max. impact energy	5.8 J
Rated speed	0 - 500 rpm
Impact rate at rated speed	0 - 2.900 bpm
Tool holder	SDS plus
Weight excl. battery	4.9 kg
Comes complete with	073
1 x Bluetooth Low Energy module GCY 42 Professional (1 600 A01 3WF)	Х
2 x battery ProCORE18V 5.5Ah (1 600 A02 149)	х
Auxiliary handle (2 608 000 703)	x
Carrying case (spare part number 1 605 438 1G2)	х
Depth stop (spare part number 1 613 001 009)	х
Grease tube (spare part number 1 615 430 010)	х
Machine cloth (spare part number: 1 619 200 413)	х
Quick charger GAL 1880 CV (1 600 A00 B8H)	X
Quick-change chuck 1.5 - 13 mm (2 608 000 710)	х
SDS plus quick-change chuck (2 608 000 704)	X

## ROTARY HAMMER GBH 18V-28 DC Professional



## ROTARY HAMMER GBH 18V-34 CF Professional

Depth gauge (1 613 001 009) Cleaning cloth (1 619 200 413) Carton box w/carton insert

(2)



BITURBO BRUSHLESS	KICKBACK
Technical data	
Part number	0 611 914
Drilling dia. in concrete with hammer drill bits	8 – 32 mm
Max. drilling diameter in metal	13 mm
Max. drilling diameter in wood	40 mm
Max. impact energy	5.8 J
Rated speed	0 – 500 rpm
Impact rate at rated speed	0 - 2.900 bpm
Tool holder	SDS plus
Weight excl. battery	4.9 kg
Comes complete with	072
1 x Bluetooth Low Energy module GCY 42 Professional (1 600 A01 3WF)	х
2 x battery ProCORE18V 8.0Ah (1 600 A01 6GK)	X
Auxiliary handle (2 608 000 703)	x
Carrying case (spare part number 1 605 438 1G2)	X
Depth stop (spare part number 1 613 001 009)	x
Grease tube (spare part number 1 615 430 010)	X
Machine cloth (spare part number 1 619 200 413)	X
Quick charger GAL 1880 CV (1 600 A00 B8H)	x
Quick-change chuck 1.5 - 13 mm (2 608 000 710)	X
SDS plus quick-change chuck (2 608 000 704)	х

(**3**)

**①** 

(**1**)

#### **ROTARY HAMMERS**

#### **ROTARY HAMMER GBH 18V-34 CF Professional**



BITURBO BRUSHLESS	KICKBACK
Technical data	
Part number	0 611 914
Drilling dia. in concrete with hammer drill bits	8 – 32 mm
Max. drilling diameter in metal	13 mm
Max. drilling diameter in wood	40 mm
Max. impact energy	5.8 J
Rated speed	0 – 500 rpm
Impact rate at rated speed	0 - 2.900 bpm
Tool holder	SDS plus
Weight excl. battery	4.9 kg
Comes complete with	001
Body only	x
1 x Bluetooth Low Energy module GCY 42 Professional (1 600 A01 3WF)	x
Auxiliary handle (2 608 000 703)	x
Auxiliary handle (2 608 000 703) Carrying case (spare part number 1 605 438 1G2)	x x
Carrying case	x
Carrying case (spare part number 1 605 438 1G2)	x
Carrying case (spare part number 1 605 438 1G2) Depth stop (spare part number 1 613 001 009) Grease tube (spare part number	x x
Carrying case (spare part number 1 605 438 1G2) Depth stop (spare part number 1 613 001 009) Grease tube (spare part number 1 615 430 010) Machine cloth	x x x

#### **ROTARY HAMMER** GBH 18V-36 C Professional



KICKBACK
0 611 915
14 - 35 mm
7 J
0 – 500 rpm
0 - 2.900 bpm
SDS max
5.1 kg
073
x
х
х
X
х
х
x

#### **ROTARY HAMMER** GBH 18V-36 C Professional



#### **ROTARY HAMMER** GBH 18V-36 C Professional



DRUSHLESS —	
Technical data	
Part number	0 611 915
Drilling dia. in concrete with hammer drill bits	14 – 35 mm
Max. impact energy	7 J
Rated speed	0 – 500 rpm
Impact rate at rated speed	0 – 2.900 bpm
Tool holder	SDS max
Weight excl. battery	5.1 kg
Comes complete with	072
1 x Bluetooth Low Energy module GCY 42 Professional (1 600 A01 3WF)	Х
2 x battery ProCORE18V 8.0Ah (1 600 A01 6GK)	Х
Auxiliary handle (2 608 000 702)	x
Carrying case (spare part number 1 605 438 1G2)	X
Grease tube (spare part number 1 615 430 010)	Х
Machine cloth (spare part number 1 619 200 413)	X
Quick charger GAL 1880 CV (1 600 A00 B8H)	x

3

#### **ROTARY HAMMERS**

#### **ROTARY HAMMER** GBH 18V-45 C Professional



BITURBO BRUSHLESS	KICKBACK
Technical data	
Part number	0 611 913
Drilling dia. in concrete with hammer drill bits	12 - 45 mm
Max. impact energy	12.5 J
Rated speed	0 – 305 rpm
Impact rate at rated speed	0 - 2.760 bpm
Tool holder	SDS max
Weight excl. battery	8 kg
Comes complete with	000
Body only	х
1 x Bluetooth Low Energy module GCY 42 Professional (1 600 A01 6NH)	Х
Auxiliary handle (1 607 031 2E7)	х
Carrying case	x
Grease tube (spare part number 1 615 430 010)	х
Machine cloth	x

#### **ROTARY HAMMER GBH 18V-45 C Professional**

Auxiliary handle (1 607 031 2E7)

Grease tube (spare part number 1 615 430 010)

Quick charger GAL 18V-160 C Professional (1 600 A01 9S7)

Carrying case

Machine cloth



#### **RANDOM ORBIT SANDERS, MULTI-CUTTER**

#### **ORBITAL SANDER GSS 18V-10 Professional**



SYSTEM 115 x 140 mm	1	
Technical data		
Part number	0 601 9D0	
Battery voltage	18 V	
No-load orbital stroke rate	22.000 opm	
Orbit diameter	1.6 mm	
Sanding plate, width	113 mm	
Sanding plate, length	101 mm	
Comes complete with	200	202
1 x sanding sheet C470, Best for Wood + Paint, 120 (available separately as set of 10: 2 608 607 232)	=	х
1 x sanding sheet C470, Best for Wood + Paint, 120 (available separately as set of 10: 2 608 607 458)	х	х
1 x sanding sheet C470, Best for Wood + Paint, 120 (available separately as set of 10: 2 608 608 Z96)	-	х
Base plate, 113 x 101 mm (2 608 601 446) with sanding plate (2 608 601 443)	х	х
Base plate, 80 x 130 mm (2 608 601 447) with sanding plate (2 608 601 444)	-	х
Cardboard box	х	-
Delta base plate, 100 x 150 mm (2 608 601 448) with sanding plate (2 608 601 445)	-	х
Hole punch (2 608 190 059)	x	х
L-BOXX 136 (1 600 A01 2G0)	-	x
L-BOXX inlay	-	X
Microfilter box	x	x
Sanding paper G120	х	-
Screwdriver	-	х

#### **ORBITAL SANDER GSS 160 Multi Professional**



Technical data	
Part number	0 601 2A2
Comes complete with	370
1 x sanding sheet C470, Best for Wood + Paint, 120 (available separately as set of 10: 2 608 607 232)	х
1 x sanding sheet C470, Best for Wood + Paint, 120 (available separately as set of 10: 2 608 607 458)	х
1 x sanding sheet C470, Best for Wood + Paint, 120 (available separately as set of 10: 2 608 608 Z96)	х
Base plate, 113 x 101 mm (2 608 601 446) with sanding plate (2 608 601 443)	Х
Base plate, 80 x 130 mm (2 608 601 447) with sanding plate (2 608 601 444)	х
Delta base plate, 100 x 150 mm (2 608 601 448) with sanding plate (2 608 601 445)	X
Dust box (2 605 411 240) incl. Microfilter (2 605 411 241)	Х
Hole punch (2 608 190 059)	x
L-BOXX 136 (1 600 A01 2G0)	x
L-BOXX inlay	x
Screwdriver	x
Voltage 240 V	х

#### **RANDOM ORBIT SANDER GEX 18V-125 Professional**



Technical data		
Part number	0 601 372	
No-load speed	6.000 - 10.000 rpm	
Orbital stroke rate	12.000 - 20.000 opm	
Orbit diameter	2.5 mm	
Eccentricity	1.25 mm	
Sanding pad diameter	125 mm	
Sanding sheet / disc attachment	Hook-and-loop fastening	
Tool dimensions (width x length x height)	153 x 224 x 108 mm	
Weight excl. battery	1.1 kg	
Comes complete with	200	201
Body only	х	Х
1 x sanding sheet C430, Expert for Wood + Paint, 120 (available separately as set of 5:	х	х
2 608 605 643)		
Dust bag (2 608 000 715)	x	x
	x x	x -
Dust bag (2 608 000 715)		x - x
Dust bag (2 608 000 715) L-BOXX 136 (1 600 A01 2G0)	x	-
Dust bag (2 608 000 715) L-BOXX 136 (1 600 A01 2G0)	x	-

#### **MULTI-CUTTER** GOP 18V-28 Professional



#### **MULTI-CUTTERS, PLANERS**

#### **MULTI-CUTTER GOP 18V-28 Professional**



18V SYSTEM		BRUSHLESS MOTOR
Technical data		_
Part number	0 601 8B6	
Battery voltage	18 V	
No-load rotation	8.000 - 20.000 opm	
Oscillation angle on left and right	1.4 °	
Weight excl. battery	1.2 kg	
Comes complete with	071	
1 x Starlock BIM plunge cut saw blade AII 65 APB, Curved-Tec, Wood + Metal (2 608 661 781)	х	
1 x Starlock BIM plunge cut saw blade AII 65 BSPB, Curved-Tec, Hard Wood (2 608 662 017)	Х	
1 x Starlock BIM plunge cut saw blade AIZ 20 AB, Wood + Metal (2 608 661 640)	х	
1 x Starlock BIM plunge cut saw blade AIZ 32 APB, Wood + Metal, Curved-Tec (2 608 661 644)	x	
1 x Starlock BIM segment saw blade ACZ 85 EB, Wood + Metal (2 608 661 636)	Х	
1 x Starlock Carbide-RIFF sanding plate AVZ 78 RT2, Grout + Abrasive (2 608 661 648)	Х	
1 x Starlock Carbide-RIFF segment saw blade ACZ 85 RT3, Grout + Abrasive (2 608 661 642)	X	
1 x Starlock delta sanding plate AVZ 93 G (2 608 000 493)	Х	
1 x StarlockPlus BIM plunge cut saw blade PAII 65 APB, Curved-Tec, Wood + Metal (2 608 662 564)	х	
1 x StarlockPlus BIM plunge cut saw blade PAIZ 32 APB, Curved-Tec, Wood + Metal (2 608 662 558)	х	
1 x StarlockPlus Carbide plunge cut saw blade PAIZ 32 AT, Metal (2 608 662 555)	Х	
2 x battery GBA 18V 5.0Ah (1 600 A00 2U5)	x	
5 x sanding sheets, K 2x80, 2x120, 1x240 (2 608 621 104)	Х	
L-BOXX 136 (1 600 A01 2G0)	x	
Quick charger GAL 1880 CV (1 600 A00 B8H)	х	

#### **PLANER GHO 18 V-LI Professional**



#### **PLANER GHO 18 V-LI Professional**



Technical data	
Part number	0 601 5A0
No-load speed	14,000 rpm
Planing width, max.	82 mm
Rebating depth	0 – 8 mm
Planing depth	0 - 1,6 mm
Comes complete with	300
Body only	X
L-BOXX 238 (1 600 A01 2G2)	X
L-BOXX inlay for tool and charger	х

#### **JIGSAWS, RECIPROCATING SAWS AND BAND SAWS**

#### **JIGSAW GST 18 V-LI B Professional**



Technical data	
Part number	0 601 5A6
Battery voltage	18 V
Stroke rate at no load	0 - 2.700 spm
Cutting depth in wood	120 mm
Mitre cuts	0-45
Cutting depth in aluminium	20 mm
Cutting depth in unalloyed steel	8 mm
Weight excl. battery	1.8 kg

Comes complete with	100	101	174
1 x jigsaw blade T 144 DP, Precision for Wood (available separately as set of 3: 2 608 633 A31)	Х	x	х
1 x jigsaw blade T 244 D, Speed for Wood (available separately as set of 3: 2 608 630 879)	X	x	х
1 x jigsaw blade T 308 BP, Precision for Wood (available separately as set of 3: 2 608 667 399)	Х	x	х
1/1 L-BOXX inlay for tool and charger (1 600 A00 3NH)	-	х	х
Cardboard box	х	-	-
Hood (2 601 016 096)	Х	х	-
L-BOXX 136 (1 600 A01 2G0)	-	х	x
2 x battery GBA 18V 4.0Ah	-	-	x
Quick charger GAL 18V-40 Professional	-	-	x

#### **JIGSAW GST 18 V-LI S Professional**



Technical data			
Part number	0 601 5A5		
Battery voltage	18 V		
Stroke rate at no load	550 - 2.700 spm		
Cutting depth in wood	120 mm		
Cutting depth in aluminium	20 mm		
Cutting depth in unalloyed steel	8 mm		
Weight excl. battery	1.8 kg		
Comes complete with	100	101	
Body only	x	X	
1 x jigsaw blade T 144 DP, Precision for Wood (available separately as set of 3: 2 608 633 A31)	х	х	
1 x jigsaw blade T 244 D, Speed for Wood (available separately as set of 3: 2 608 630 879)	х	х	
1 x jigsaw blade T 308 BP, Precision for Wood (available separately as set of 3: 2 608 667 399)	х	x	
1/1 L-BOXX inlay for tool and charger (1 600 A00 3NH)	-	х	
Cardboard box	х	-	
Hood (2 601 016 096)	х	X	
L-BOXX 136 (1 600 A01 2G0)	-	X	

#### **BAND SAW** GCB 18V-63 Professional



SYSTEM	Ha.		
Technical data			
Part number	0 601 2A0		
No-load speed	162 m/min		
Saw blade dimensions	733,0 x 12,7 x 0	,4 mm	
Max. cutting depth	63.5 mm	63.5 mm	
Weight excl. battery	3.3 kg		
Comes complete with	400	401	
Body only	X	x	
1 x band saw blade, 18 TPI (available separately as set of 2: 2 608 649 000)	х	х	
1/1 L-BOXX inlay for GCB 18V-63 (1 600 A02 063)	-	Х	
Cardboard box	х	-	
L-BOXX 238 (1 600 A01 2G2)	-	x	

#### **RECIPROCATING SAW GSA 18 V-LI Professional**



18V SYSTEM	
Technical data	
Part number	0 601 64J
Battery voltage	18 V
Stroke lengths	28 mm
Comes complete with	077
1 x reciprocating saw blade S 123 XF, Progressor for Metal (available separately as set of 2: 2 608 654 416)	x
1 x reciprocating saw blade S 2345 X, Progressor for Wood (available separately as set of 2: 2 608 654 403)	х
1/1 L-BOXX inlay for tool and charger (1 600 A00 2UZ, 1 600 A00 2VF)	х
2 x battery GBA 18V 5.0Ah (1 600 A00 2U5)	x
L-BOXX 238 (1 600 A01 2G2)	x
Quick charger GAL 1880 CV (1 600 A00 B8H)	x

#### **RECIPROCATING SAWS, HAND-HELD CIRCULAR SAW**

#### **RECIPROCATING SAW GSA 18 V-LI Professional**



Technical data	
Part number	0 601 64J
Battery voltage	18 V
Stroke lengths	28 mm
Comes complete with	007
Body only	Х
1 x reciprocating saw blade S 123 XF, Progressor for Metal (available separately as set of 2: 2 608 654 416)	х
1 x reciprocating saw blade S 2345 X, Progressor for Wood (available separately as set of 2: 2 608 654 403)	х
1/1 L-BOXX inlay for tool and charger (1 600 A00 2UZ, 1 600 A00 2VF)	Х
L-BOXX 238 (1 600 A01 2G2)	x

#### **RECIPROCATING SAW GSA 18 V-LI C Professional**



#### **RECIPROCATING SAW GSA 18V-32 Professional**



SELECTION (SELECTION)			
VARIABLE SPEED			
18V SYSTEM VBBARROL			BRUSHLESS MOTOR
Technical data			
Part number	0 601 6A8		
Battery voltage	18 V		
Stroke lengths	32 mm		
Comes complete with	108	109	
Body only	Х	х	
1 x reciprocating saw blade S 1110 VF, Heavy for Wood + Metal (available separately as set of 5: 2 608 657 610)	х	-	
1 x reciprocating saw blade S 1130 CF, Endurance for Heavy Metal (available separately as set of 5: 2 608 657 528)	-	х	
Cardboard box	х	-	
Carrying case	-	x	

#### HAND-HELD CIRCULAR SAW **GKS 18 V-LI Professional**



( 77,2)	4
Technical data	
Part number	0 601 66H
Battery voltage	18 V
No-load speed	3.900 rpm
Max. cutting capacity in wood (90°)	51 mm
Max. cutting capacity in wood (45°)	40 mm
Saw blade diameter	165 mm
Saw blade bore diameter	20 mm
Comes complete with	006
Body only	X
1/1 L-BOXX inlay for tool and charger (1 600 A00 2UY)	Х
L-BOXX 238 (1 600 A01 2G2)	х

#### **HAND-HELD CIRCULAR SAWS**

#### HAND-HELD CIRCULAR SAW **GKS 18V-57 Professional**



Technical data Part number	0.601.6A2	
Battery voltage	18 V	
No-load speed	3.400 rpm	
•	57 mm	
Max. cutting capacity in wood (90°)		
Max. cutting capacity in wood (45°)	39 mm	
Saw blade diameter	165 mm	
Saw blade bore diameter	20 mm	
Comes complete with	200	
Body only	X	
Cardboard box	x	
Dust extraction adapter	x	
Internal hexagon	x	
Parallel guide	x	
Saw blade	x	

#### HAND-HELD CIRCULAR SAW **GKS 18V-57 G Professional**



Part number	0 601 6A2
Battery voltage	18 V
No-load speed	3.400 rpm
Max. cutting capacity in wood (90°)	57 mm
Max. cutting capacity in wood (45°)	42 mm
Saw blade diameter	165 mm
Saw blade bore diameter	20 mm
Comes complete with	101
Body only	х
1 x circular saw blade, Standard for Wood, 165 x 1.7/1.2 x 20 mm, 36 (2 608 642 602)	Х
Dust extraction adapter	х
Internal hexagon	х
L-BOXX 238 (1 600 A01 2G2)	x
L-BOXX inlay	x
Parallel guide	x

#### HAND-HELD CIRCULAR SAW **GKS 18V-57 G Professional**



	C 31
18	
V 45/30° 42/57 mm	THE STATE OF THE S
	4
ALUMINUM BASE	Miles
Technical data	
Part number	0 601 6A2
Battery volatge	18 V
No-load speed	3,400 rpm
Saw blade diameter	165 mm
Saw blade bore diameter	20 mm
Comes complete with	175
2 x 4.0Ah batteries	x
Quick charger GAL 18V-40 (1 600 A01 9RK)	х

#### HAND-HELD CIRCULAR SAW GKS 18V-68 C Professional



#### **HAND-HELD CIRCULAR SAWS**

#### HAND-HELD CIRCULAR SAW **GKS 18V-68 C Professional**



#### HAND-HELD CIRCULAR SAW **GKS 18V-68 C Professional**



#### HAND-HELD CIRCULAR SAW **GKS 18V-68 GC Professional**



#### HAND-HELD CIRCULAR SAW **GKS 18V-68 GC Professional**



#### HAND-HELD CIRCULAR SAW, PLUNGE SAWS, SLIDING MITRE SAW

#### HAND-HELD CIRCULAR SAW **GKS 18V-68 GC Professional**



#### **PLUNGE SAW GKT 18V-52 GC Professional**

ECO



#### **PLUNGE SAW GKT 18V-52 GC Professional**



#### **SLIDING MITRE SAW** GCM 18V-216 Professional



#### **SLIDING MITRE SAWS, ANGLE GRINDERS**

#### **SLIDING MITRE SAW** GCM 18V-305 GDC Professional



#### **SLIDING MITRE SAW** GTS 18V-216 Professional



#### **ANGLE GRINDER GWS 18V-7 Professional**



ERIGONOMIC V EQUIVALENT	BRUSHLESS MOTOR
Technical data	
Part number	0 601 9H9
Battery voltage	18 V
No-load speed	11.000 rpm
Grinding spindle thread	M 14 (M 10)
Bore size, diameter	22,2 (16) (15) mm
Equivalent	700 W
Grinding/cutting disc, diameter	125 (100) (115) mm
Noise level	A-rated noise level of the power tool is typically as follows: Sound pressure level 79.5 dB(A)
Uncertainty	K= 3 dB
Charging time (80%/100%)	approx. • 48/65 min [4.0 Ah]
Grinding/cutting disc, diameter	115 mm
Packaging dimensions	(width x length x height) 360 x 445 x 155 mm
Weight excl. battery	1.6 kg
Comes complete with	070
Backing flange	х
Locking nut	X
Two-hole spanner	Х
Protective guard	Х
Auxiliary handle	х
2 x battery GBA 18V 4.0Ah	Х
Quick charger GAL 18V-40 Professional	X
L-BOXX 136 (1 600 A01 2G0)	Х
1/1 L-BOXX inlay (1 600 A02 2ZN)	х

#### **ANGLE GRINDER GWS 18V-7 Professional**



#### **ANGLE GRINDERS**

#### **ANGLE GRINDER GWS 18V-7 Professional**



#### **ANGLE GRINDER GWS 18V-7 Professional**



#### **ANGLE GRINDER GWS 18V-10 SC Professional**



#### **ANGLE GRINDER GWS 18V-10 SC Professional**



#### **ANGLE GRINDERS**

## ANGLE GRINDER GWS 18V-10 PC Professional



## ANGLE GRINDER GWS 18V-10 PSC Professional



#### ANGLE GRINDER GWS 18V-15 C Professional



## ANGLE GRINDER GWS 18V-15 SC Professional



#### **ANGLE GRINDERS**

#### **ANGLE GRINDER GWS 18-125 V-LI Professional**



Technical data		
Part number	0 601 93A	
Battery voltage	18 V	
No-load speed	11.000 rpm	
Grinding/cutting disc, diameter	125 mm	
Comes complete with	307	308
Body only	х	x
1/1 L-BOXX inlay for tool and charger (1 600 A00 2WH)	-	Х
Auxiliary handle (1 602 025 024)	х	x
Backing flange (spare part number 2 605 703 014)	-	Х
Cardboard box	х	-
L-BOXX 136 (1 600 A01 2G0)	-	x
Locking nut (1 603 340 040)	-	x
Protective guard (1 619 P06 548)	х	x
Two-hole spanner (1 607 950 043)	-	x
Two-hole spanner (spare part number 1 607 950 060)	-	х

#### **ANGLE GRINDER GWX 18V-7 Professional**



#### **ANGLE GRINDER GWX 18V-10 Professional**



Technical data			
Part number	0 601 7B0		
No-load speed	9.000 rpm		
Grinding/cutting disc, diameter	125 mm		
Weight excl. battery	2 kg		
Comes complete with	100	101	
Body only	Х	х	
1/1 L-BOXX inlay for tool and charger (1 600 A01 166)	-	х	
Auxiliary handle (1 602 025 024)	х	х	
Cardboard box	X	-	
L-BOXX 136 (1 600 A01 2G0)	-	х	
Protective guard (1 605 510 365)	х	х	

#### **ANGLE GRINDER GWX 18V-10 PC Professional**



#### **ANGLE GRINDERS, STRAIGHT GRINDERS**

#### **ANGLE GRINDER GWX 18V-15 SC Professional**



#### **STRAIGHT GRINDER GGS 18 V-LI Professional**



#### STRAIGHT GRINDER GGS 18V-10 SLC Professional



#### STRAIGHT GRINDER GGS 18V-23 LC Professional



### STRAIGHT GRINDERS, SHEAR, DUST EXTRACTORS

### **STRAIGHT GRINDER GGS 18V-23 PLC Professional**



SYSTEM PROtection Switch	MOTOR
Technical data	
Part number	0 601 229
No-load speed	23,500 rpm
Tool holder	Collet
Weight excl. battery	1.4 kg
Comes complete with	200
Body only	x
Collet with locking nut 6 mm (2 608 570 137)	x
L-BOXX 136 (1 600 A01 2G0)	x
Spanner 13 mm (spare part number 3 607 950 025)	х
Spanner 19 mm (spare part number 3 607 950 024)	х

### **SHEAR GSC 18V-16 Professional**



cutting capacity in steet (600 N/IIIII ), max.	1.2 11111
Cutting capacity in steel (800 N/mm²), max.	0.7 mm
Cutting capacity in aluminium (200 N/mm²), max.	2.2 mm
No-load stroke rate	3,400 spm
Weight excl. battery	1.5 kg
Comes complete with	200
Body only	x
Cardboard box	x

### **DUST EXTRACTOR GAS 18V-1 Professional**



Technical data		
Part number	0 601 9C6	
Battery voltage	18 V	
Container volume	0.70 l	
Filter surface area	55 cm <sup>2</sup>	
Max. vacuum pressure (turbine)	60 mbar	
Max. airflow rate (turbine)	10.0 l/s	
Weight excl. battery	1.3 kg	
Comes complete with	200	ļ
Body only	х	
2 x suction tubes	х	
Cardboard box	х	
Crevice nozzle	х	
Flexible extension tube	x	
Floor nozzle	x	

### **DUST EXTRACTOR** GAS 18V-10 L Professional



STSTEM	
Technical data	
Part number	0 601 9C6
Battery voltage	18 V
Filter surface area	2,375 cm <sup>2</sup>
Max. vacuum pressure (turbine)	115 mbar
Max. airflow rate (turbine)	34.0 l/s
Weight excl. battery	4.7 kg
Comes complete with	302
Body only	
1 x 1.6 m hose (2 608 000 658)	х
1 x crevice nozzle, 250 mm (2 608 000 661)	x
1 x elbow pipe (2 608 000 659)	х
1 x flat-pleated filter (2 608 000 663)	x
1 x floor nozzle (2 608 000 707)	х
1 x power tool adapter (2 608 000 708)	x
1 x shoulder strap (2 608 000 706)	x
3-piece suction pipe set (2 608 000 660)	x
4-piece casters set (2 608 000 705)	х
Cardboard box	x

### **DUST EXTRACTOR, HEAT GUNS**

### **DUST EXTRACTOR** GDE 18V-26 D Professional



HEPA HILTER	
Technical data	
Part number	1 600 A01
Compatible with	GBH 2-28 (0.611.267.5xx) GBH 2-28 F (0.611.267.6xx) GBH 2-28 L (0.611.268.5xx) GBH 2-26 (0.611.2A3.0xx) GBH 2-26 F (0.611.2A4.0xx) 11255VSR (0.611.276.0xx) GBH 18V-26 D (0.611.916.0xx)
Drilling diameter	26
Maximum drilling depth	100 mm
Weight	1700 g
Comes complete with	TX0
Body only	X
Cardboard box	х
Dust eye fixed chuck, 16 mm diameter (1 600 A01 E28)	х
Dust eye fixed chuck, 26 mm diameter (1 600 A01 E29)	х
Dust eye quick change chuck, 16 mm diameter (1 600 A01 W0K)	х
Dust eye quick change chuck, 26 mm diameter (1 600 A01 W0J)	х
Extension (1 600 A01 E27)	х
Metal adapter (1 600 A01 W0P)	X

# **GDE 18V-16 Professional**

**DUST EXTRACTOR** 



### **DUST EXTRACTOR** GDE 28 D Professional



ERICONOMIC DISTRIBUTION OF THE PROPERTY OF THE	
Technical data	
Part number	1 600 A02
Max. drilling diameter	28 mm
Max. drilling depth	100 mm
Max. drill bit length	265 mm
Power source	No intergrated power source, via GBH 18V-28 DC
Length (w/o extension)	x height x width - 425 x 191 x 80 mm
Compitable Rotary Hammer	GBH 18V-28 DC
Weight	0.8 kg
Comes complete with	1BH
Carton only	1BH x
-	
-	
-	
-	
-	
-	
-	
-	
-	
-	
-	
-	

### **HEAT GUN** GHG 18V-50 Professional





LED LIGHT PROTECTION	The second second	
Technical data		
Part number	0 601 2A6	
Heat-up time (up to 300°C)	<6 seconds	
Temperature levels	300/500 °C	
Max. airflow	175 l/min	
Airflow adjustable	No	
LEF work light	Yes	
Tool dimensions	77 x 209 x 183 mm	
Accessories	Reduction nozzle, refle	ction nozzle
Weight	0.59 kg	
Comes complete with	500	501
Body only	X	х
Reflector nozzle - 32 x 33mm	-	х
Reduction nozzle - 9mm	-	х
L-BOXX	-	х

### **CAULK GUN, BLOWER, WORKLIGHTS**

### **CAULK GUN** GCG 18V-310 Professional



SYSTEM 310ml	and the same of th
Technical data	
Part number	0 601 9C4
Battery voltage	18 V
Push Force	3.5 kN
Capacity Cartridges	310 ml
Feed rate	8 mm/sec
Weight excl. battery	2 kg
Comes complete with	100
Body only	х
Cardboard box	х

### **CAULK GUN** GCG 18V-600 Professional



### **BLOWER GBL 18V-120 Professional**



Technical data	
Part number	0 601 9F5
Battery voltage	18 V
No-load speed	17.000 rpm
Max. air speed	75 m/s
Max. airflow	120 m³/h
Runtime	Speed I: 9 min/Ah; Speed II: 5 min/Ah
Weight excl. battery	1.1 kg
Comes complete with	100
Body only	х
4 x Accessories (Nozzle, Extension tube, Deep hole Nozzle, Dust Collection Tube)	Х

### **WORKLIGHT GLI VariLED Professional**

Cardboard box



SYSTEM WORK LIGHT	
Technical data	
Part number	0 601 443
Battery voltage	14,4-18 V
Max. operating time 14.4 V	115 mins/Ah
Max. operating time 18 V	135 mins/Ah
Weight excl. battery	0.3 kg
Luminous flux	420 lumen
Comes complete with	400
Body only	X
Belt clip (spare part number 2 601 329 113)	X

### **WORKLIGHTS**

### **WORKLIGHT GLI 18V-300 Professional**





SYSTEM	
Technical data	
Part number	0 601 4A1
Battery voltage	14,4-18 V
Max. operating time 14.4 V	250 mins/Ah
Max. operating time 18 V	300 mins/Ah
Weight excl. battery	0.3 kg
Luminous flux	300 lumen
Comes complete with	100
Body only	х

### **WORKLIGHT** GLI 18V-1200 C Professional





Part number	0 601 446
Battery voltage	14,4-18 V
Max. operating time 18 V	130 mins/Ah
Weight excl. battery	1.4 kg
Luminous flux	1200 lumen
Comes complete with	700
Body only	X
Cardboard box	X

### **WORKLIGHT** GLI 18V-1900 Professional











### **WORKLIGHT** GLI 18V-2200 C Professional









Technical data	
Part number	0 601 446
Battery voltage	14,4-18 V
Max. operating time 14.4 V	80 mins/Ah
Max. operating time 18 V	100 mins/Ah
Weight excl. battery	1.9 kg
Luminous flux	2200 lumen
Comes complete with	501
Body only	Х
Cardboard box	X

### **WORKLIGHTS**

### **WORKLIGHT** GLI 18V-4000 C Professional



COMIEN	
Technical data	
Part number	0 601 446
Battery voltage	18 V
Max. operating time 18 V	30 mins/Ah
Weight excl. battery	2 kg
Luminous flux	4000 lumen
Comes complete with	800
Body only	x
Cardboard box	х

### **WORKLIGHT** GLI 18V-10000 C Professional



Technical data	
Part number	0 601 446
Battery voltage	18 V
Max. operating time 18 V	12.5 mins/Ah
Weight excl. battery	3.9 kg
Luminous flux	10000 lumen
Comes complete with	900
Body only	х
Cardboard box	x





From light to robust series – Bosch Professional drill drivers are truly versatile tools made to help you fit and loosen screws the right way.

### **Summary of contents**

80	Cordless drill drivers
84	Cordless screwdriver
85	FlexiClick adapters
88	Cordless impact drivers/wrenches
92	Cordless drywall screwdrivers
94	Cordless combi drills



### **CORDLESS DRILL DRIVERS**

Cordless drill/drivers from Bosch are not only powerful, they also set standards in size and weight. They impress with their optimum weight, robustness and long battery runtime.

### **CORDLESS DRILL DRIVER GSR 12V-15 Professional**



12V SYSTEM 2-GEAR		
Technical data		
Part number	0 601 868	
Battery voltage	12 V	
Torque (soft/hard/max.)	15/30/- Nm	
No-load speed (1st gear / 2nd gear)	0 - 400 / 0 - 1.300	rpm
Max. screw diameter	7 mm	
Max. drilling diameter in wood	19 mm	
Comes complete with	101	17A
1/2 L-BOXX inlay for tool (1 600 A00 2V8)	х	-
Cardboard box	х	-
2 x battery GBA 12V 2.0Ah (1 600 Z00 02X)	-	x
Charger GAL 12V-20 Porfessional	-	x

### **CORDLESS DRILL DRIVER GSR 12V-15 FC Professional**



Technical data Part number	0.601.9F6		
Battery voltage	12 V		
Torque (soft/hard/max.)	15/30/- Nm		
No-load speed (1st gear / 2nd gear)	0 - 400 / 0 -	1.300 rpm	
Max. screw diameter	7 mm		
Max. drilling diameter in wood	19 mm		
Weight excl. battery	0.6 kg		
Comes complete with	002	070	071
1/2 L-BOXX inlay 12 V adapters (1 600 A01 1UW)	х	х	х
1/2 L-BOXX inlay for tool and charger (1 600 A00 2UV)	х	x	х
2 x battery GBA 12V 2.0Ah (1 600 Z00 02X)	-	x	x
Angle adapter GFA 12-W Professional (1 600 A00 F5K)	-	×	-
Bit holder adapter GFA 12-X (1 600 A00 F5J)	-	x	-
Drill chuck adapter GFA 12-B (1 600 A00 F5H)	х	x	x
L-BOXX 102 (1 600 A01 2FZ)	x	х	х
Offset angle adapter GFA 12-E (1 600 A00 F5L)	-	x	-
Quick charger GAL 12V-40 Professional (1 600 A01 9R4)	-	x	х

### **CORDLESS DRILL DRIVERS**

### **CORDLESS DRILL DRIVER**



### **CORDLESS DRILL DRIVER GSR 12V-35 Professional**



### **CORDLESS DRILL DRIVER GSR 12V-35 FC Professional**



### **CORDLESS DRILL DRIVER GSR 12V-35 HX Professional**

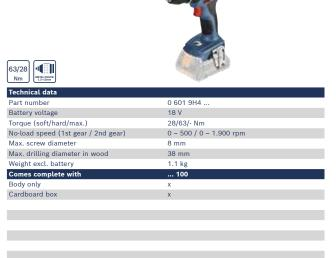


### **CORDLESS DRILL DRIVERS**

### **CORDLESS DRILL DRIVER GSR 12V-35 HX Professional**



### **CORDLESS DRILL DRIVER GSR 18V-28 Professional**



### **CORDLESS DRILL DRIVER GSR 18V-55 Professional**



### **CORDLESS DRILL DRIVER GSR 18V-55 Professional**



### **CORDLESS DRILL DRIVERS**

### **CORDLESS DRILL DRIVER** GSR 18V-60 C Professional



### **CORDLESS DRILL DRIVER** GSR 18V-60 C Professional



### **CORDLESS DRILL DRIVER GSR 18V-60 FC Professional**



### **CORDLESS DRILL DRIVER** GSR 18V-110 C Professional



### **CORDLESS DRILL DRIVERS, CORDLESS SCREWDRIVER**

### **CORDLESS DRILL DRIVER GSR 18V-110 C Professional**



### **CORDLESS DRILL DRIVER GSR 18V-150 C Professional**



### **CORDLESS DRILL DRIVER** GSR 18V-150 C Professional



### **CORDLESS SCREWDRIVER Bosch GO Professional**



### **FLEXICLICK ADAPTERS**

### **FLEXICLICK ADAPTER GFA 12-B Professional**



### **FLEXICLICK ADAPTER GFA 12-E Professional**



### **FLEXICLICK ADAPTER GFA 12-W Professional**



FLEXICLICK SYSTEM 1/4"		
Technical data		
Part number	1 600 A00	
Weight	0.3 kg	
Size	61 mm	
Comes complete with	F5K	
-	=	

### **FLEXICLICK ADAPTER GFA 12-X Professional**



FLEXICLICK SYSTEM 1/4"	
Technical data	
Part number	1 600 A00
Weight	0.1 kg
Size	27 mm
Comes complete with	F5J
Cardboard box	x

### **FLEXICLICK ADAPTERS**

### **FLEXICLICK ADAPTER GFA 18-M Professional**



FERCUCK SYSTEM	
Technical data	
Part number	1 600 A01
Weight	0.4 kg
Size	71x48x52 mm
Comes complete with	3P6
Comes complete with	
	_

### **FLEXICLICK ADAPTER GFA 18-W Professional**

FLEXICLICK SYSTEM



Technical data		
Part number	1 600 A01	
Weight	0.4 kg	
Size	92x48x75 mm	
Comes complete with	3P7	
-	-	

### **FLEXICLICK ADAPTER GFA 18-B Professional**





### **FLEXICLICK ADAPTER GFA 18-WB Professional**





FLEXICLICK 1.5-13 mm	
Technical data	
Part number	1 600 A00
Corner dimensions	24 mm
Chuck capacity, min./max.	13 mm
Weight	0.6 kg
Size	95x48x98 mm
Comes complete with	1SK
Cardboard box	X

### **FLEXICLICK ADAPTERS**

### **FLEXICLICK ADAPTER GFA 18-E Professional**



C6+E6 SYSTEM		
Technical data		
Part number	1 600 A00	
Corner dimensions	11 mm	
Weight	0.4 kg	
Size	91x48x61 mm	
Comes complete with	1SJ	
Cardboard box	x	

### **FLEXICLICK ADAPTER GFA 18-H Professional**



SYSTEM		
Technical data		
Part number	1 600 A00	
Weight	0.8 kg	
Size	146x58x58 mm	
Comes complete with	3NF	
Auxiliary handle (2 602 025 141)	х	
Cardboard box	x	



### **IMPACT DRIVERS/WRENCHES**

The high impact forces of the Bosch impact wrenches enable powerful and rapid bolting, e.g. for fitting truck wheels, mechanical engineering with steel and constructing scaffolding and shelf systems.

=(3)

18V

### **CORDLESS IMPACT WRENCH** GDS 12V-115 Professional



12V SYSTEM		BRUSHLESS MOTOR
Technical data		
Part number	0 601 9E0	
Battery voltage	12 V	
Torque, max.	115 Nm	
Screw diameter	M 4 - M 12	
No-load speed	0-2.600 rpm	
No-load speed (1st level)	0-1.200 rpm	
Impact rate	0-3.100 bpm	
Tool holder	3/8" Square	
Comes complete with	101	
Body only	х	
Cardboard box	x	
L-BOXX inlay for tool	x	

### **CORDLESS IMPACT WRENCH** GDS 18V-300 Professional



SYSTEM				
Technical data				
Part number	0 601 9D8			
Battery voltage	18 V			
Torque, max.	300 Nm			
Screw diameter	M 10 - M 18			
No-load speed	0-2.400 rpm			
Impact rate	0-3.400 bpm			
Tool holder	1/2" Square			
Weight excl. battery	1.3 kg			
Comes complete with	200	201	270	
1/2 L-BOXX inlay for accessories (1 600 A00 2WC)	-	х	х	
1/2 L-BOXX inlay for tool (1 600 A00 M7R)	х	х	х	
2 x battery ProCORE18V 4.0Ah (1 600 A01 6GB)	=	=	х	
Cardboard box	х	-	-	
L-BOXX 136 (1 600 A01 2G0)	-	x	х	
Quick charger GAL 18V-40 Professional (1 600 A01 9RK)	-	-	х	

### **CORDLESS IMPACT DRIVERS/WRENCHES**

### **CORDLESS IMPACT WRENCH** GDS 18V-1000 Professional



### **CORDLESS IMPACT WRENCH** GDS 18V-1000 C Professional





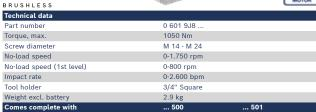
BRUSHLESS				
Technical data				
Part number	0 601 9J8			
Torque, max.	1000 Nm			
Screw diameter	M 14 - M 2	24		
No-load speed	0-1.750 rp	m		
No-load speed (1st level)	0-800 rpm			
Impact rate	0-2.600 bp	om		
Tool holder	1/2" Squa	re		
Weight excl. battery	2.9 kg			
Comes complete with	000	001	070	071
1 x Bluetooth Low Energy module GCY 42 Professional (1 600 A01 6NH)	=	Х	=	-
1/1 L-BOXX inlay for tool and charger (1 600 A02 58Y)	-	х	х	х
2 x battery ProCORE18V 5.5Ah (1 600 A02 149)	-	-	-	х
2 x battery ProCORE18V 8.0Ah (1 600 A01 6GK)	-	-	x	-
Cardboard box	х	-	-	-
L-BOXX 136 (1 600 A01 2G0)	-	х	х	х
Quick charger GAL 1880 CV (1 600 A00 B8H)	-	-	х	х

### **CORDLESS IMPACT WRENCH** GDS 18V-1050 H Professional









Impact rate	0-2.600 bpm	
Tool holder	3/4" Square	
Weight excl. battery	2.9 kg	
Comes complete with	500	501
Body only	х	Х
1/1 L-BOXX inlay for tool and charger (1 600 A02 58Y)	-	х
Cardboard box	х	-
Ladder clip (1600 A02 3G7)	х	х
L-BOXX 136 (1 600 A01 2G0)	-	X

### **CORDLESS IMPACT WRENCH** GDS 18V-1050 HC Professional





**(III)** 





BITURBO		3
BRUSHLESS	September 1	
Technical data		
Part number	0 601 9J8	
Torque, max.	1050 Nm	
Screw diameter	M 14 - M 24	
No-load speed	0-1.750 rpm	
No-load speed (1st level)	0-800 rpm	
Impact rate	0-2.600 bpm	
Tool holder	3/4" Square	
Weight excl. battery	2.9 kg	
Comes complete with	200	201
Body only	X	X
1 x Bluetooth Low Energy module GCY 42 Professional (1 600 A01 6NH)	-	x
1/1 L-BOXX inlay for tool and charger (1 600 A02 58Y)	=	х
Cardboard box	х	-
L-BOXX 136 (1 600 A01 2G0)	-	x

### **CORDLESS IMPACT DRIVERS/WRENCHES**

### **CORDLESS IMPACT DRIVER GDR 12V-105 Professional**



### **CORDLESS IMPACT DRIVER** GDR 12V-110 Professional



### **CORDLESS IMPACT DRIVER** GDR 18V-160 Professional



### **CORDLESS IMPACT DRIVER GDR 18V-200 Professional**



### **CORDLESS IMPACT DRIVERS/WRENCHES**

### **CORDLESS IMPACT DRIVER/WRENCH GDX 18V-200 Professional**



### **CORDLESS IMPACT DRIVER/WRENCH GDX 18V-200 Professional**





### **DRYWALL SCREWDRIVERS**

Precise and rapid screwdriving for drywall work - also in continuous use. Bosch depth stop screwdrivers provide exceptional comfort due to their handy shape.

### **CORDLESS DRYWALL SCREWDRIVER** GTB 12V-11 Professional



### **CORDLESS DRYWALL SCREWDRIVER** GTB 12V-11 Professional





### **COMBI DRILLS**

Cordless combis from Bosch in the 12 V to 36 V classes are power tools for the toughest screwdriving and drilling applications in wood and metal, and for impact drilling applications in masonry.



## **GSB 18V-60 C Professional**

(see page 96)

- ▶ Ideal combination of power and size due to 60 Nm of hard torque and a 174-mm head length
- ► KickBack Control for increased user protection, safer work, and perfect tool control; precision clutch for convenience
- ▶ Bluetooth Connectivity option to connect directly to a smartphone for additional tool control

### **CORDLESS COMBI DRILLS**

### **CORDLESS COMBI DRILL GSB 12V-15 Professional**



	_	_	
Technical data			
Part number	0 601 9B6		
Battery voltage	12 V		
Torque (soft/hard/max.)	15/30/- Nm		
No-load speed (1st gear / 2nd gear)	0 - 380 / 0 - 1	1.300 rpm	
Max. screw diameter	7 mm		
Max. drilling diameter in masonry	10 mm		
Comes complete with	901	97J	97K
1/2 L-BOXX inlay for tool and charger (1 600 A00 2UV)	x	_	_
Cardboard box	х	-	_
Tool bag	-	x	x
1 x battery GBA 12V 2.0Ah (1 600 Z00 02X)	-	-	х
1 x battery GBA 12V 4.0Ah (1 600 Z00 02Y)	-	=	x
2 x battery GBA 12V 2.0Ah (1 600 Z00 02X)	-	x	-
Charger GAL 12V-20 Porfessional	-	x	-
Charger GAL Professional	-	-	х
7-piece metal drill bit set (2/3/4/5/6/7/8 mm)	-	-	x
7-piece wood drill bit set (3/4/5/6/7/8 mm)	-	-	х
25-piece screwdriver bit set (2 607 017 037)	-	-	х

### **CORDLESS COMBI DRILL GSB 18V-21 Professional**

55/21 Technical data Battery voltage

Torque (soft/hard/max.)

Weight excl. battery



### **CORDLESS COMBI DRILL GSB 18V-21 Professional**



Nm 1.5-13 mm	
Technical data	
Part number	0 601 9H1
Battery voltage	18 V
Torque (soft/hard/max.)	21/55/- Nm
No-load speed (1st gear / 2nd gear)	0 - 480 / 0 - 1.800 rpm
Max. screw diameter	10 mm
Max. drilling diameter in masonry	10 mm
Weight excl. battery	1.2 kg
Comes complete with	175
L-BOXX 136 (1 600 A00 1RR)	X
2 x battery GBA 18V 2.0Ah (1 600 Z00 036)	x

### **CORDLESS COMBI DRILL GSB 18V-28 Professional**



Technical data	
Part number	0 601 9H4
Battery voltage	18 V
Torque (soft/hard/max.)	28/63/- Nm
No-load speed (1st gear / 2nd gear)	0 - 500 / 0 - 1.900 rpm
Max. screw diameter	8 mm
Max. drilling diameter in masonry	13 mm
Weight excl. battery	1.2 kg
Comes complete with	000
Body only	х
Cardboard box	x

55/21

### **CORDLESS COMBI DRILLS**

### **CORDLESS COMBI DRILL GSB 18V-28 Professional**



$\overline{}$	
63/28	
Nm	METAL CHUCK 1.5-13mm

Nm METAL CHUCK	
Technical data	
Part number	0 601 9H4
Battery voltage	18 V
Torque (soft/hard/max.)	28/63/- Nm
No-load speed (1st gear / 2nd gear)	0 – 500 / 0 – 1.900 rpm
Max. screw diameter	8 mm
Max. drilling diameter in masonry	13 mm
Weight excl. battery	1.2 kg
Comes complete with	008
Body only	х
L-BOXX 136 (1 600 A01 2G0)	x

### **CORDLESS COMBI DRILL GSB 18V-55 Professional**



### **CORDLESS COMBI DRILL GSB 18V-55 Professional**





55/28 1 1 1 1 1 1 1 1 1 1 1 1 1 1 1 1 1 1 1			BRUSHLESS MOTOR
Technical data			
Part number	0 601 9H5		
Torque (soft/hard/max.)	28/55/- Nm		
No-load speed (1st gear / 2nd gear)	0 - 460 / 0 - 1	.800 rpm	
Max. screw diameter	10 mm		
Max. drilling diameter in masonry	13 mm		
Weight excl. battery	1.1 kg		
Comes complete with	302	303	
Body only	х	X	
Cardboard box	x	-	
L-BOXX 136 (1 600 A01 2G0)	-	X	
L-BOXX inlay for tool	-	X	

### **CORDLESS COMBI DRILL** GSB 18V-55 Professional

55/28





Nm MTV-13mm		MOTOR
Technical data		
Part number	0 601 9H5	
Torque (soft/hard/max.)	28/55/- Nm	
No-load speed (1st gear / 2nd gear)	0 - 460 / 0 - 1.800 rpm	
Max. screw diameter	10 mm	
Max. drilling diameter in masonry	13 mm	
Weight excl. battery	1.1 kg	
Comes complete with	372	
2 x battery ProCORE18V 4.0Ah (1 600 A01 6GB)	х	
L-BOXX 136 (1 600 A01 2G0)	x	
L-BOXX inlay for tool	х	
Quick charger GAL 18V-40 Professional (1 600 A01 9RJ)	х	

### **CORDLESS COMBI DRILLS**

### **CORDLESS COMBI DRILL** GSB 18V-60 C Professional



### **CORDLESS COMBI DRILL GSB 18V-60 C Professional**



### **CORDLESS COMBI DRILL** GSB 18V-60 C Professional



### **CORDLESS COMBI DRILL** GSB 18V-110 C Professional



### **CORDLESS COMBI DRILLS**





### **CORDLESS COMBI DRILL** GSB 18V-110 C Professional



### **CORDLESS COMBI DRILL** GSB 18V-150 C Professional



### **CORDLESS COMBI DRILL** GSB 18V-150 C Professional







Offering a professionally tested balance of power and durability, our professional impact drills and screwdrivers are designed to meet your standards and move your work forward.

### **Summary of contents**

100	Impact drills
101	System accessory
103	Drills
103	Cordless angle drill
104	Stirrer



### **IMPACT DRILLS**

The Bosch Professional impact drills meet the highest requirements with regard to power, versatility and precision. Bosch impact drills are developed for professional users with high requirements with regard to performance and lifetime.

### IMPACT DRILL **GSB 13 RE Professional**



SPEED SELECTION ADDRESS. SPEED		(3)B
Technical data		
Part number	0 601 217	
Rated input power	600 W	
No-load speed, 1st gear	0 - 2.800 rpm	
Drilling diameter in wood	25 mm	
Drilling diameter in steel	10 mm	
Rated torque	1,8 Nm	
Weight	1.8 kg	
Comes complete with	160	170
Depth stop 210 mm (2 603 001 019)	X	X
Keyless chuck 13 mm (2 608 572 149)	X	х
Voltage 110 V	X	-
Voltage 240 V	-	х

### **IMPACT DRILL GSB 1600 RE Professional**



SPEED		COMP.
Technical data		
Part number	0 601 218	
Rated input power	701 W	
No-load speed, 1st gear	0 - 3.000 rpm	
Drilling diameter in wood	30 mm	
Drilling diameter in steel	12 mm	
Drilling diameter in concrete	16 mm	
Weight	1.9 kg	
Comes complete with	162	172
Carrying case (2 605 438 607)	X	x
Depth stop 210 mm (2 603 001 019)	X	x
Keyless chuck 13 mm (2 608 572 105)	X	x
Voltage 110 V	Х	-
Voltage 240 V	-	x

### **IMPACT DRILLS, SYSTEM ACCESSORY**

### **IMPACT DRILL GSB 16 RE Professional**



SPEED SELECTION RECEIVES CONTROL CARTON		
Technical data		
Part number	0 601 14E	
Rated input power	750 W	
No-load speed, 1st gear	0 - 2.800 rpm	
Drilling diameter in wood	30 mm	
Drilling diameter in steel	13 mm	
Rated torque	2,3 Nm	
Weight	2.2 kg	
Comes complete with	560	570
Auxiliary handle (2 605 025 190)	x	x
Carrying case (2 605 438 524)	х	x
Depth stop 210 mm (1 613 001 010)	x	x
Keyless chuck 13 mm (2 608 572 149)	х	х
Voltage 110 V	x	-
Voltage 240 V	-	x

### **IMPACT DRILL GSB 21-2 RE Professional**



SELECTION		•
Technical data		
Part number	0 601 19C	
Rated input power	1,100 W	
No-load speed, 1st gear	0 – 900 rpm	
Rated speed	580 / 1.900 rpm	
Drilling diameter in wood	40 / 25 mm	
Drilling diameter in steel	16 / 8 mm	
Rated torque	9,6 / 3,2 Nm	
Weight	2.85 kg	
Comes complete with	560	570
Auxiliary handle (2 602 025 193)	X	X
Carrying case (2 605 438 524)	х	Х
Depth stop 210 mm (1 613 001 010)	х	Х
Keyless chuck 13 mm (2 608 572 150)	х	Х
Voltage 110 V	Х	-
Voltage 240 V	-	х

### **IMPACT DRILL GSB 162-2 RE Professional**




0 601 18B	
1,500 W	
0 - 750 rpm	
555 / 1.300 rpm	
50 / 32 mm	
20 / 14 mm	
17,0 / 5,0 Nm	
4.8 kg	
060	070
х	х
х	х
5) x	x
х	х
х	=
-	x
	1,500 W 0 - 750 rpm 555 / 1.300 rpm 50 / 32 mm 20 / 14 mm 17,0 / 5,0 Nm 4.8 kg 060 x x x

### **SYSTEM ACCESSORY GDE 16 Cyl Professional**



Technical data	
Part number	1 600 A00
Compatible with	many Bosch impact drills
Drilling diameter	max. 16 mm; with holesaw max. 82 mm
Maximum drilling depth	120 mm
Weight	520 g
Comes complete with	1FJ
=	-



### **DRILLS AND ANGLE DRILLS**

The powerful Bosch drills with durable drill chuck offer high torque, a compact design and easy handling.



### **GBM 13-2 RE Professional**

(see page 103)

- ▶ Powerful 750 W motor and high torque for fast work progress, drilling holes in steel of up to 13 mm in diameter
- ► Compact and ergonomic design providing good tool handling for precise results
- ▶ 2-speed gearbox with speed preselection setting wheel for accurate performance in versatile applications

### **DRILLS, CORDLESS ANGLE DRILL**

### **DRILL GBM 13-2 RE Professional**



SPEED SELECTION RETURNS CONTROL CARDON		ь
Technical data		
Part number	0 601 1B2	
Rated input power	750 W	
No-load speed, 1st gear	0 – 1.100 rpm	
Drilling diameter in aluminium	20 / 12 mm	
Drilling diameter in wood	32 / 20 mm	
Drilling diameter in steel	13 / 8 mm	
Rated torque	6,8 / 2,5 Nm	
Weight	2.4 kg	
Comes complete with	060	
Auxiliary handle (2 602 025 190)	Х	
Cardboard box	x	
Depth stop 210 mm (1 613 001 010)	Х	
Keyless chuck 13 mm (2 608 572 105)	x	
Voltage 110 V	x	

### **DRILL GBM 13-2 RE Professional**



Technical data	
Part number	0 601 1B2
Rated input power	710 W
No-load speed, 1st gear	0 – 1.000 rpm
Drilling diameter in aluminium	20 / 12 mm
Drilling diameter in wood	32 / 20 mm
Drilling diameter in steel	13 / 8 mm
Rated torque	6,8 / 2,5 Nm
Weight	2.4 kg
Comes complete with	070
Auxiliary handle (2 602 025 190)	х
Cardboard box	x
Depth stop 210 mm (1 613 001 010)	x
Keyless chuck 13 mm (2 608 572 105)	x
Voltage 240 V	x

### **CORDLESS ANGLE DRILL GWB 12V-10 Professional**



12V RYSTEM LIT-ION	
Technical data	
Part number	0 601 390
Battery voltage	12 V
Torque (soft/hard/max.)	3/11/- Nm
Max. screw diameter	6 mm
Max. drilling diameter in wood	10 mm
Comes complete with	909
Body only	х
1/2 L-BOXX inlay for accessories (1 600 A00 2WY)	Х
1/2 L-BOXX inlay for tool (1 600 A00 2W8)	x
L-BOXX 102 (1 600 A01 2FZ)	х



### **STIRRERS**


Materials with different viscosity, such as paints, lacquers, concrete and mortar, can be thoroughly mixed with the powerful stirrers from Bosch.

### **STIRRER GRW 12 E Professional**



# **NOTES**













# ROTARY HAMMERS, DEMOLITION HAMMERS AND BREAKERS

Concrete, stone and armour – the hardest materials on the job site set the standards for tools by Bosch Professional with high performance and robustness.

### **Summary of contents**

109	Cordless rotary hammers
114	Rotary hammers with SDS plus
117	Dust extractions with SDS plus
117	Rotary hammers with SDS max
119	Dust extractions with SDS max
121	Demolition hammers with SDS plus / SDS max
122	Dust extraction system demolition hammer
124	Breakers
124	Dust extraction system breaker

# **ROTARY HAMMERS, DEMOLITION HAMMERS AND BREAKERS**



### **ROTARY HAMMERS WITH SDS PLUS / SDS MAX**

Developed for various drilling applications in concrete, stone, metal and steel, Bosch rotary hammers set standards with regard to performance and sturdiness.



### **GBH 18V-26 F Professional**

(see page 110)

- ▶ Optional GDE 18V-16 Professional dust extraction unit integrates with the hammer for a self-contained HEPA dust solution
- ► KickBack Control and Electronic Precision Control for better tool handling and increased user protection
- ▶ Delivers 2.6 J of impact energy for fast drilling and high chisel removal performance

### **CORDLESS ROTARY HAMMERS**

### **CORDLESS ROTARY HAMMER GBH 18V-LI Compact Professional**



### **CORDLESS ROTARY HAMMER GBH 18V-21 Professional**



### **CORDLESS ROTARY HAMMER GBH 18V-21 Professional**



### **CORDLESS ROTARY HAMMER GBH 18V-21 Professional**



#### **CORDLESS ROTARY HAMMERS**

### **CORDLESS ROTARY HAMMER GBH 18V-26 Professional**



### **CORDLESS ROTARY HAMMER GBH 18V-26 D Professional**



#### **CORDLESS ROTARY HAMMER GBH 18V-26 F Professional**



#### **CORDLESS ROTARY HAMMER GBH 18V-26F Professional**



(1)

# **ROTARY HAMMERS, DEMOLITION HAMMERS AND BREAKERS**

#### **CORDLESS ROTARY HAMMERS**

### **CORDLESS ROTARY HAMMER GBH 18V-34 CF Professional**



	CONTROL
Technical data	
Part number	0 611 914
Drilling dia. in concrete with hammer drill bits	8 – 32 mm
Max. drilling diameter in metal	13 mm
Max. drilling diameter in wood	40 mm
Max. impact energy	5.8 J
Rated speed	0 – 500 rpm
Impact rate at rated speed	0 - 2.900 bpm
Tool holder	SDS plus
Weight excl. battery	4.9 kg
Comes complete with	073
1 x Bluetooth Low Energy module GCY 42 Professional (1 600 A01 3WF)	X
2 x battery ProCORE18V 5.5Ah (1 600 A02 149)	X
Auxiliary handle (2 608 000 703)	х
Carrying case (spare part number 1 605 438 1G2)	X
Depth stop (spare part number 1 613 001 009)	x
Grease tube (spare part number 1 615 430 010)	X
Machine cloth (spare part number: 1 619 200 413)	Х
Quick charger GAL 1880 CV (1 600 A00 B8H)	x
Quick-change chuck 1.5 - 13 mm (2 608 000 710)	X
SDS plus quick-change chuck (2 608 000 704)	x

### **CORDLESS ROTARY HAMMER GBH 18V-34 CF Professional**



BITURBO BRUSHLESS	(NICKBACK CONTROL
Technical data	
Part number	0 611 914
Drilling dia. in concrete with hammer drill bits	8 – 32 mm
Max. drilling diameter in metal	13 mm
Max. drilling diameter in wood	40 mm
Max. impact energy	5.8 J
Rated speed	0 – 500 rpm
Impact rate at rated speed	0 - 2.900 bpm
Tool holder	SDS plus
Weight excl. battery	4.9 kg
Comes complete with	001
Body only	x
1 x Bluetooth Low Energy module GCY 42 Professional (1 600 A01 3WF)	Х
Auxiliary handle (2 608 000 703)	x
Carrying case (spare part number 1 605 438 1G2)	X
Depth stop (spare part number 1 613 001 009)	х
Grease tube (spare part number 1 615 430 010)	х
Machine cloth (spare part number 1 619 200 413)	х
Quick-change chuck 1.5 - 13 mm (2 608 000 710)	х
SDS plus quick-change chuck (2 608 000 704)	х

### **CORDLESS ROTARY HAMMER GBH 18V-34 CF Professional**



CONTROL
0 611 914
8 – 32 mm
13 mm
40 mm
5.8 J
0 – 500 rpm
0 - 2.900 bpm
SDS plus
4.9 kg
072
Х
х
x
Х
x
X
х
x
х
х

### **CORDLESS ROTARY HAMMER** GBH 18V-36 C Professional



#### **CORDLESS ROTARY HAMMERS**

### **CORDLESS ROTARY HAMMER** GBH 18V-36 C Professional



### **CORDLESS ROTARY HAMMER** GBH 18V-36 C Professional



### **CORDLESS ROTARY HAMMER GBH 18V-45 C Professional**



### **CORDLESS ROTARY HAMMER** GBH 18V-45 C Professional



### **CORDLESS ROTARY HAMMERS**

### **CORDLESS ROTARY HAMMER GBH 36 V-LI Plus Professional**



### **CORDLESS ROTARY HAMMER** GBH 36 V-LI Plus Professional



### **CORDLESS ROTARY HAMMER GBH 36 VF-LI Plus Professional**



VIBRATION CONTROL	
LI-ION COOLPACK	KICKBACK
Technical data	
Part number	0 611 907
Battery voltage	36 V
Drilling dia. in concrete with hammer drill bits	4 – 28 mm
Max. drilling diameter in metal	13 mm
Max. drilling diameter in wood	30 mm
Max. impact energy	3.2 J
Rated speed	0 – 940 rpm
Impact rate at rated speed	0 – 4.200 bpm
Tool holder	SDS plus
Comes complete with	000
Body only	X
Depth stop (spare part number 1 613 001 009)	x
Grease tube (spare part number 1 615 430 010)	х
L-BOXX	x
Machine cloth (spare part number 1 619 200 413)	х

#### **BATTERY** GBA 36V 2.0Ah Professional



Ah COOLPACK	
Technical data	
Part number	1 600 Z00
Comes complete with	03B
1 x battery GBA 36V 2.0Ah (1 600 Z00 03B)	x
Cardboard box	х

### **BATTERY, CHARGER, ROTARY HAMMER WITH SDS PLUS**

### **BATTERY** GBA 36V 6.0Ah Professional



All COOLPACK	
Technical data	
Part number	1 600 A00
Comes complete with	L1M
1 x battery GBA 36V 6.0Ah (1 600 A00 L1M)	X
Cardboard box	X

#### **CHARGER GAL 3680 CV Professional**



A	
Technical data	
Part number	1 600 A00
Comes complete with	4ZT
Cardboard box	X
Quick charger GAL 3680 CV (2 607 225 902)	X

### **STARTER SET** 2 x GBA 36V 6.0Ah + GAL 3680 CV Professional



COOLPACK COOLPACK	
Technical data	
Part number	1 600 A00
Comes complete with	L1V
2 x battery GBA 36V 6.0Ah (1 600 A00 L1M)	x
Cardboard box	X
Quick charger GAL 3680 CV (2 607 225 902)	X

### **ROTARY HAMMER WITH SDS PLUS GBH 2-21 Professional**



Technical data	
Part number	0 611 2A6
Rated input power	720 W
Impact energy	2 J
Impact rate at rated speed	0 – 4.800 bpm
Drilling dia. concrete, hammer drill bits	4 – 21 mm
Max. drilling diameter in metal	13 mm
Max. drilling diameter in wood	30 mm
Vibration level (drilling/chiselling)	11,9 m/s <sup>2</sup>
Tool holder	SDS plus
Weight	2.3 kg
Comes complete with	071
1 x drill bit SDS plus, 10 mm (2 608 680 273)	X
1 x drill bit SDS plus, 8 mm (2 608 680 270)	х
1 x drill bit, SDS plus, 6 mm (2 608 680 263)	х
Auxiliary handle (1 619 P16 286)	x
Carrying case (1 619 P10 938)	х
Depth gauge (2 603 001 009)	x
Machine cloth (spare part number: 1 619 200 413)	x
Voltage 240 V	х

### **ROTARY HAMMERS WITH SDS PLUS**

### **ROTARY HAMMER WITH SDS PLUS GBH 2-21 Professional**



W Smax.22mm	•
Technical data	
Part number	0 611 2A6
Rated input power	110 W
Impact energy	2 J
Impact rate at rated speed	0 - 4.800 bpm
Drilling dia. concrete, hammer drill bits	4 – 21 mm
Max. drilling diameter in metal	13 mm
Max. drilling diameter in wood	30 mm
Vibration level (drilling/chiselling)	11,9 m/s <sup>2</sup>
Tool holder	SDS plus
Weight	2.3 kg
Comes complete with	061
1 x drill bit SDS plus, 10 mm (2 608 680 273)	X
1 x drill bit SDS plus, 8 mm (2 608 680 270)	х
1 x drill bit, SDS plus, 6 mm (2 608 680 263)	X
Auxiliary handle (1 619 P16 286)	х
Carrying case (1 619 P10 938)	X
Depth gauge (2 603 001 009)	х
Machine cloth (spare part number: 1 619 200 413)	х
Voltage 110 V	x

### **ROTARY HAMMER WITH SDS PLUS GBH 2-26 Professional**



	_	
Technical data		
Part number	0 611 2A3	
Rated input power	830 W	
Impact energy	2,7 J	
Rated speed	0 – 900 rpm	
Impact rate at rated speed	0 - 4.000 bpm	
Drilling dia. concrete, hammer drill bits	4 - 26 mm	
Max. drilling diameter masonry, core cutters	68 mm	
Max. drilling diameter in metal	13 mm	
Max. drilling diameter in wood	30 mm	
Vibration level (drilling/chiselling)	17,5/14,0 m/s <sup>2</sup>	
Tool holder	SDS plus	
Weight	2.7 kg	
Comes complete with	060	070
Auxiliary handle (2 602 025 141)	х	Х
Carrying case	х	х
Depth stop 210 mm (1 613 001 010)	х	X
Machine cloth	х	X
Voltage 110 V	х	=
Voltage 240 V	-	Х

### **ROTARY HAMMER WITH SDS PLUS GBH 2-26 F Professional**



	_	
Technical data		
Part number	0 611 2A4	
Rated input power	830 W	
Impact energy	2,7 J	
Rated speed	0 – 900 rpm	
Impact rate at rated speed	0 - 4.000 bpm	
Drilling dia. concrete, hammer drill bits	4 - 26 mm	
Max. drilling diameter masonry, core cutters	68 mm	
Max. drilling diameter in metal	13 mm	
Max. drilling diameter in wood	30 mm	
Vibration level (drilling/chiselling)	16,5/14,0 m/s <sup>2</sup>	
Tool holder	SDS plus	
Weight	2.9 kg	
Comes complete with	060	070
Auxiliary handle (2 602 025 141)	X	X
Carrying case	х	Х
Depth stop 210 mm (1 613 001 010)	х	X
Machine cloth	х	X
Quick change chuck 13 mm (2 608 572 212)	х	Х
SDS plus quick-change chuck (2 608 572 213)	х	X
Voltage 110 V	х	-
Voltage 240 V	-	х

### **ROTARY HAMMER WITH SDS PLUS GBH 2-28 Professional**



Max. drilling diameter in wood	30 mm		
Vibration level (drilling/chiselling)	11,5/11,0 m/s <sup>2</sup>		
Tool holder	SDS plus		
Weight	2.9 kg		
Comes complete with	561	571	
Auxiliary handle (2 602 025 141)	х	Х	
Depth stop 210 mm (1 613 001 010)	х	х	
L-BOXX 136 (1 600 A01 2G0)	х	X	
L-BOXX inlay	x	Х	
Machine cloth	х	х	
Voltage 110 V	х	-	
Voltage 240 V	-	Х	

### **ROTARY HAMMERS WITH SDS PLUS**

### **ROTARY HAMMER WITH SDS PLUS GBH 2-28 F Professional**



CHISEL FUNCTION		KICKBACK
Technical data		
Part number	0 611 267	
Rated input power	880 W	
Impact energy	3,2 J	
Rated speed	0 – 900 rpm	
Impact rate at rated speed	0 - 4.000 bpm	
Drilling dia. concrete, hammer drill bits	4 - 28 mm	
Max. drilling diameter masonry, core cutters	68 mm	
Max. drilling diameter in metal	13 mm	
Max. drilling diameter in wood	30 mm	
Vibration level (drilling/chiselling)	11,0/11,0 m/s <sup>2</sup>	
Tool holder	SDS plus	
Weight	3.1 kg	
Comes complete with	661	671
Auxiliary handle (2 602 025 141)	Х	Х
Carrying case	-	Х
Depth stop 210 mm (1 613 001 010)	Х	X
L-BOXX 136 (1 600 A01 2G0)	Х	-
L-BOXX inlay	X	-
Machine cloth	Х	x
Quick change chuck 13 mm (2 608 572 212)	Х	X
SDS plus quick-change chuck (2 608 572 213)	х	Х
Voltage 110 V	х	-
Voltage 240 V	-	х

### **ROTARY HAMMER WITH SDS PLUS GBH 3-28 DFR Professional**



### **ROTARY HAMMER WITH SDS PLUS GBH 4-32 DFR Professional**



VIBRATION CONTROL		
Technical data		
Part number	0 611 332	
Rated input power	900 W	
Impact energy	4,2 J	
Rated speed	0 – 800 rpm	
Impact rate at rated speed	0 - 3.600 bpm	
Drilling dia. concrete, hammer drill bits	6 - 32 mm	
Max. drilling diameter masonry, core cutters	90 mm	
Max. drilling diameter in metal	13 mm	
Max. drilling diameter in wood	32 mm	
Vibration level (drilling/chiselling)	12,0/9,0 m/s <sup>2</sup>	
Tool holder	SDS plus	
Weight	4.7 kg	
Comes complete with	161	171
Auxiliary handle (2 602 025 176)	X	X
Carrying case (2 605 438 651)	х	x
Depth stop 310 mm (1 613 001 003)	X	x
Quick change chuck 13 mm (2 608 572 212)	х	х
SDS plus quick-change chuck (2 608 572 213)	X	х
Voltage 110 V	Х	-
Voltage 240 V	=	х

### **ATTACHMENT Dust collection cover Professional**

Quick change chuck 13 mm (2 608 572 212) SDS plus quick-change chuck (2 608 572 213)

Voltage 110 V Voltage 240 V



Technical data		
Part number	1 600 A00	
Comes complete with	F85	
-	-	

### **DUST EXTRACTIONS WITH SDS PLUS, ROTARY HAMMER WITH SDS MAX**

### **DUST EXTRACTION WITH SDS PLUS** GDE 18V-26 D Professional



HEPA FILTER	
Technical data	
Part number	1 600 A01
Compatible with	GBH 2-28 (0.611.267.5xx) GBH 2-28 F (0.611.267.6xx) GBH 2-28 L (0.611.268.5xx) GBH 2-26 (0.611.2A3.0xx) GBH 2-26 F (0.611.2A4.0xx) 11255VSR (0.611.276.0xx) GBH 18V-26 D (0.611.916.0xx)
Drilling diameter	26
Maximum drilling depth	100 mm
Weight	1700 g
Comes complete with	TX0
Body only	X
Cardboard box	х
Dust eye fixed chuck, 16 mm diameter (1 600 A01 E28)	х
Dust eye fixed chuck, 26 mm diameter (1 600 A01 E29)	х
Dust eye quick change chuck, 16 mm diameter (1 600 A01 WOK)	Х
Dust eye quick change chuck, 26 mm diameter (1 600 A01 WOJ)	х

### **DUST EXTRACTION WITH SDS PLUS** GDE 18V-16 Professional



### **DUST EXTRACTION WITH SDS PLUS GDE 16 Plus Professional**

Metal adapter (1 600 A01 W0P)



Technical data	
Part number	1 600 A00
Compatible with	all 2 and 3 kg Bosch SDS plus hammers with 50 mm collar
Drilling diameter	max. 16 mm; with core cutter max. 82 mm
Maximum drilling depth	120 mm
Weight	520 g
Comes complete with	15Z
-	-

### **ROTARY HAMMER WITH SDS MAX** GBH 5-40 D Professional

**(5)** \*



0 611 269
1,100 W
8,5 J
170 – 340 rpm
1.500 - 2.900 bpm
12 - 40 mm
90 mm
14,0/11,5 m/s <sup>2</sup>
SDS max
6.8 kg
060
х
Х
х
х
x

### **ROTARY HAMMERS WITH SDS MAX**

### **ROTARY HAMMER WITH SDS MAX GBH 5-40 DCE Professional**



ANTINION CONTROL  VIBRATION CONTROL		1
Technical data		
Part number	0 611 264	
Rated input power	1,150 W	
Impact energy	8,8 J	
Rated speed	170 – 340 rpm	
Impact rate at rated speed	1.500 - 3.050 bpm	
Drilling dia. concrete, hammer drill bits	12 - 40 mm	
Vibration level (drilling/chiselling)	10,5/7,5 m/s <sup>2</sup>	
Tool holder	SDS max	
Weight	6.8 kg	
Comes complete with	060	070
Auxiliary handle (2 602 025 117)	X	X
Carrying case (spare part number 1 615 438 460)	х	х
Grease tube (spare part number 1 615 430 010)	х	х
Machine cloth	x	х
Voltage 110 V	х	-
Voltage 240 V	-	х

### **ROTARY HAMMER WITH SDS MAX GBH 8-45 D Professional**



	•
Technical data	
Part number	0 611 265
Rated input power	1,500 W
Impact energy	12,5 J
Rated speed	150 – 305 rpm
Impact rate at rated speed	1.380 - 2.720 bpm
Drilling dia. concrete, hammer drill bits	12 - 45 mm
Max. drilling diameter masonry, core cutters	45 mm
Max. drilling diameter in metal	125 mm
Max. drilling diameter in wood	80 mm
Vibration level (drilling/chiselling)	18,5/14,0 m/s <sup>2</sup>
Tool holder	SDS max
Weight	8.2 kg
Comes complete with	160
Auxiliary handle (spare part number 1 612 025 004)	X
Carrying case (spare part number 1 615 438 51A)	X
Grease tube (spare part number 1 615 430 010)	х
Machine cloth	x
Voltage 110 V	х

#### **ROTARY HAMMER WITH SDS MAX GBH 8-45 DV Professional**



(\$5) WISBATION VIGORITION	
Technical data	
Part number	0 611 265
Rated input power	1,500 W
Impact energy	12,5 J
Rated speed	150 – 305 rpm
Impact rate at rated speed	1.380 - 2.760 bpm
Drilling dia. concrete, hammer drill bits	12 – 45 mm
Vibration level (drilling/chiselling)	8,0/7,0 m/s <sup>2</sup>
Tool holder	SDS max
Weight	8.9 kg
Comes complete with	060
Comes complete with  Auxiliary handle (spare part number 1 612 025 004)	060 x
Auxiliary handle	
Auxiliary handle (spare part number 1 612 025 004)  Carrying case	х
Auxiliary handle (spare part number 1 612 025 004)  Carrying case (spare part number 1 615 438 51A)  Grease tube (spare part number	x x
Auxiliary handle (spare part number 1 612 025 004)  Carrying case (spare part number 1 615 438 51A)  Grease tube (spare part number 1 615 430 010)	x x
Auxiliary handle (spare part number 1 612 025 004)  Carrying case (spare part number 1 615 438 51A)  Grease tube (spare part number 1 615 430 010)  Machine cloth	x x x
Auxiliary handle (spare part number 1 612 025 004)  Carrying case (spare part number 1 615 438 51A)  Grease tube (spare part number 1 615 430 010)  Machine cloth	x x x
Auxiliary handle (spare part number 1 612 025 004)  Carrying case (spare part number 1 615 438 51A)  Grease tube (spare part number 1 615 430 010)  Machine cloth	x x x

### **ROTARY HAMMER WITH SDS MAX GBH 12-52 D Professional**



rechnical data		
Part number	0 611 266	
Rated input power	1,700 W	
Impact energy	19 J	
Rated speed	0 – 220 rpm	
Impact rate at rated speed	1.750 - 2.150 bpm	
Drilling dia. concrete, hammer drill bits	12 - 52 mm	
Vibration level (drilling/chiselling)	20,0/15,0 m/s <sup>2</sup>	
Tool holder	SDS max	
Weight	11.5 kg	
Comes complete with	160	170
Auxiliary handle (spare part number 1 612 025 004)	х	х
Carrying case (spare part number 1 615 438 705)	х	х
Grease tube (spare part number 1 615 430 010)	х	х
Machine cloth	х	х
Voltage 110 V	X	-
Voltage 240 V	-	х

**ROTARY HAMMER WITH SDS MAX, DUST EXTRACTIONS WITH SDS MAX** 

### **ROTARY HAMMER WITH SDS MAX GBH 12-52 DV Professional**



(\$5\$) WEBATION VONTROL		
Technical data		
Part number	0 611 266	
Rated input power	1,700 W	
Impact energy	19 J	
Rated speed	0 – 220 rpm	
Impact rate at rated speed	1.750 - 2.150 bpm	
Drilling dia. concrete, hammer drill bits	12 - 52 mm	
Vibration level (drilling/chiselling)	10,0/8,0 m/s <sup>2</sup>	
Tool holder	SDS max	
Weight	11.9 kg	
Comes complete with	060	070
Auxiliary handle (spare part number 1 612 025 004)	х	х
Carrying case (spare part number 1 615 438 705)	х	х
Grease tube (spare part number 1 615 430 010)	х	х
Machine cloth	х	Х
Voltage 110 V	x	-
Voltage 240 V	-	Х

### **DUST EXTRACTION WITH SDS MAX GDE 68 Professional**



### **DUST EXTRACTION WITH SDS MAX GDE 162 Professional**



CONCRETE	
Technical data	
Part number	1 600 A00
Compatible with	all drilling tools
Drilling diameter	max. 162 mm
Weight	500 g
Comes complete with	1G8
-	=



### **DEMOLITION HAMMERS WITH SDS PLUS / SDS MAX**

Developed for the toughest chiselling applications in concrete and stone, Bosch demolition hammers set standards with regard to performance and sturdiness. For more comfort during continuous use – Bosch Vibration Control.



### **GSH 7 VC Professional**

(see page 121)

- ▶ Perfect power-to-weight ratio for performing a variety of SDS max demolition tasks
- ▶ Durable due to robust metal components
- ▶ Powerful motor enables the delivery of 13 J of impact energy for fast chiselling and high removal rate

### **DEMOLITION HAMMERS WITH SDS PLUS / SDS MAX**

**DEMOLITION HAMMER WITH SDS PLUS / SDS MAX GSH 5 Professional** 



Professional	
Technical data	
Part number	0 611 338
Rated input power	1100 W
Impact energy	7,5 J
Impact rate at rated speed	2.900 bpm
Tool holder	SDS max
Weight	5.8 kg
Comes complete with	770
1 x pointed chisel, SDS max, 280 mm (1 618 600 023)	х
Auxiliary handle (2 602 025 142)	х
Carrying case	х
Voltage 240 V	х

**DEMOLITION HAMMER WITH SDS PLUS / SDS MAX GSH 5 CE Professional** 



Technical data		
Part number	0 611 321	
Rated input power	1,150 W	
Impact energy	2 - 8,3 J	
Impact rate at rated speed	1.300 - 2.900 bpn	n
Vibration level (drilling/chiselling)	11,0 m/s <sup>2</sup>	
Tool holder	SDS max	
Weight	6.2 kg	
Comes complete with	060	070
Auxiliary handle (2 602 025 142)	х	х
Carrying case (spare part number 1 605 438 1CC)	х	х
Grease tube (spare part number 1 615 430 010)	х	х
Machine cloth	х	Х
Pointed chisel 400 mm (2 608 690 103)	х	Х
Voltage 110 V	х	-
Voltage 240 V	-	Х

### **DEMOLITION HAMMER WITH SDS PLUS / SDS MAX GSH 7 VC Professional**



VIBRATION SPEED SELECTION	
Technical data	
Part number	0 611 322
Rated input power	1,500 W
Impact energy	13 J
Impact rate at rated speed	2.720 bpm
Vibration level (drilling/chiselling)	9,5 m/s <sup>2</sup>
Tool holder	SDS max
Weight	8.5 kg
Comes complete with	060
1 x pointed chisel, SDS max, RTec Speed, 400 mm (2 608 690 167)	Х
Auxiliary handle	х
Carrying case (spare part number 1 615 438 51A)	X
Grease tube (spare part number 1 615 430 010)	х
Machine cloth	х
Voltage 110 V	х

### **DEMOLITION HAMMER WITH SDS PLUS / SDS MAX GSH 11 E Professional**

SPEED SPEED



Technical data		
Part number	0 611 316	
Rated input power	1,500 W	
Impact energy	16.8 J	
Impact rate at rated speed	900 – 1.890 br	om
Vibration level (drilling/chiselling)	18,5 m/s²	
Tool holder	SDS max	
Weight	10.1 kg	
Comes complete with	741	742
1 x flat chisel, SDS max, RTec Sharp, 400 mm (2 608 690 124)	х	х
Auxiliary handle (2 602 025 076)	X	x
Carrying case (2 605 438 297)	х	×
Grease tube (spare part number 1 615 430 010)	х	х
Machine cloth	х	×
Voltage 110 V	х	-
Voltage 240 V	-	x

**DEMOLITION HAMMER WITH SDS PLUS / SDS MAX, DUST EXTRACTION SYSTEM DEMOLITION HAMMER** 

**DEMOLITION HAMMER WITH SDS PLUS / SDS MAX GSH 11 VC Professional** 



0 611 336
1,700 W
23 J
900 - 1.700 bpm
8,0 m/s <sup>2</sup>
SDS max
11.4 kg
060
х
х
х
х
x

**DUST EXTRACTION SYSTEM DEMOLITION HAMMER GDE max Professional** 



Technical data	
Part number	1 600 A00
Compatible with	all current Bosch SDS max rotary and demolition hammers
Weight	750 g
Comes complete with	1G9
Cardboard box	х



### **BREAKERS**

Breakers from Bosch impress with their high material removal rate. Vibration Control allows for a longer operating time and greater comfort.



### **GSH 27 VC Professional**

(see page 124)

- ▶ 62 J of impact energy for the highest demolition power possible within the Bosch range
- ▶ Highly durable due to extremely robust metal components
- ▶ Vibration Control for comfortable handling and reduced user fatigue in time-intensive applications

W~

# **ROTARY HAMMERS, DEMOLITION HAMMERS AND BREAKERS**

### **BREAKERS, DUST EXTRACTION SYSTEM BREAKER**

### **BREAKER GSH 16-28 Professional**



CONTROL	,
Technical data	
Part number	0 611 335
Rated input power	1,750 W
Impact energy	41 J
Impact rate at rated speed	1.300 bpm
Vibration level (drilling/chiselling)	13,0 m/s <sup>2</sup>
Tool holder	HEX 28 mm
Weight	18.3 kg
Comes complete with	060
1 x pointed chisel, 28 mm hex shank, 400 mm (2 608 690 106)	х
Carrying case (1 615 438 432)	x
Carrying handle	х
Grease tube (spare part number 1 615 430 010)	х
Machine cloth	х
Voltage 110 V	х

#### **BREAKER GSH 27 VC Professional**



### **TROLLEY GSH 27 Transport trolley**



Technical data		
Part number	1 610 795	
Comes complete with	007	
Transport cart only	х	


### **DUST EXTRACTION SYSTEM BREAKER GDE hex Professional**



CONCRETE	The state of the s
Technical data	
Part number	1 600 A00
Compatible with	all Bosch breakers
Weight	915 g
Comes complete with	1GA
_	-

# **NOTES**













Tradesmen know that working with wood requires both power and precision – and woodworking tools by Bosch Professional are designed to give you both.

### **Summary of contents**

128	Cordless random orbit sanders
129	Random orbit sanders
131	Orbital sander
133	Routers
133	Multifunction router
133	Cordless palm router
134	Palm routers
134	Plunge units
136	Cordless multi-cutters
137	Multi-cutters
140	Cordless planers
140	Planers



With a Bosch random orbit sander, you will achieve the best results on different surfaces such as wood, metal or plastic. These handy tools are suitable both for sanding and polishing – even on curved surfaces.

#### **CORDLESS RANDOM ORBIT SANDER GEX 12V-125 Professional**

**AND ORBITAL SANDERS** 



#### **CORDLESS RANDOM ORBIT SANDER GEX 18V-125 Professional**



### **RANDOM ORBIT SANDERS**

### RANDOM ORBIT SANDER GEX 125-1 AE Professional



min¹/rpm Ø125mm	
Technical data	
Part number	0 601 387
Rated input power	250 W
No-load speed	7.500 – 12.000 rpm
Sanding pad diameter	125 mm
Orbit diameter	2.5 mm
Orbital stroke rate	15.000 - 24.000 opm
Sanding sheet / disc attachment	Hook-and-loop fastening
Eccentricity	1.25 mm
Weight	1.3 kg
Comes complete with	571
Carrying case	x
Microfilter box (spare part number 2 609 199 133)	х
Sanding paper K80 (2 609 170 090)	х
Voltage 240 V	х

### RANDOM ORBIT SANDER GEX 34-150 Professional



Technical data		
Part number	0 601 372	
Rated input power	340 W	
No-load speed	4.500 - 12.000 rp	om
Sanding pad diameter	150 mm	
Orbit diameter	4.0 mm	
Orbital stroke rate	9.000 - 24.000 o	pm
Eccentricity	2.00 mm	
Weight	2.1 kg	
Comes complete with	860	870
1 x sanding sheet multi-hole C470, Best for Wood + Paint, 120 (available separately as set of 5: 2 608 608 X85)	х	х
Cardboard box	х	X
Voltage 110 V	х	-
Voltage 240 V	-	X

### RANDOM ORBIT SANDER GEX 40-150 Professional



Technical data	
Part number	0 601 37B
Rated input power	400 W
No-load speed	5.500 - 12.000 rpm
Sanding pad diameter	150 mm
Orbit diameter	4.0 mm
Orbital stroke rate	11.000 – 24.000 opm
Sanding sheet / disc attachment	Hook-and-loop fastening
Eccentricity	2.00 mm
Weight	2.4 kg
Comes complete with	270
1 x sanding sheet M480, Best for Wood + Paint, 120 (available separately as set of 5: 2 608 621 164)	x
L-BOXX238N (1 600 A01 2G2)	X
L-BOXX238N (1 600 A01 2G2) Voltage 240 V	x x

### RANDOM ORBIT SANDER GEX 150 Turbo (230 V) Professional



Technical data	
Part number	0 601 250
Rated input power	600 W
No-load speed	3.100 - 6,650 rpm
Sanding pad speed	290 – 620 rpm
Sanding pad diameter	150 mm
Orbit circuit diameter	4.5 mm
Orbital stroke rate	6.200 - 13,300 opm
Sanding sheet / disc attachment	Hook-and-loop fastening
Eccentricity	2.25 mm
Features	Constant Electronic, Dust extraction
Weight	2.4 kg
Comes complete with	783
Sanding paper K120 (2 608 Z00 036)	х
Sanding pad (2 608 601 184)	х
Key holder (2 601 010 072)	х
Guard ring for 125 mm (2 607 017 496)	x
Allen key KW 5 (ET no. 1 907 950 006)	х
Auxiliary handle (0 602 025 024)	x
Voltage 240 V	х

### **RANDOM ORBIT SANDER, CORDLESS ORBITAL SANDER**

### **RANDOM ORBIT SANDER GET 55-125 Professional**



Technical data	
Part number	0 601 257
Rated input power	550 W
No-load speed	3.300 - 7.800 rpm
Sanding pad speed	200 – 480 rpm
Sanding pad diameter	125 mm
Orbit diameter	3.5 mm
Orbital stroke rate	6.600 - 15.600 opm
Sanding sheet / disc attachment	Hook-and-loop fastening
Eccentricity	1.75 mm
Weight	2.4 kg
Comes complete with	070
1 x sanding sheet M480, Best for Wood + Paint, 120 (available separately as set of 5: 2 608 621 146)	х
Auxiliary handle incl. screw (2 607 017 500)	x
Cardboard box	x
Guard ring for 125 mm (2 607 017 496)	х
	X
Hex key	X
Hex key Sanding pad (125 mm) (2 608 601 332)	X
•	

### **RANDOM ORBIT SANDER GET 75-150 Professional**



Technical data	
Part number	0 601 257
Rated input power	750 W
No-load speed	3.300 - 7.300 rpm
Sanding pad speed	290 - 640 rpm
Sanding pad diameter	150 mm
Orbit diameter	4.5 mm
Orbital stroke rate	6.600 - 14.600 opm
Sanding sheet / disc attachment	Hook-and-loop fastening
Eccentricity	2.25 mm
Weight	2.6 kg
Comes complete with	170
1 x sanding sheet M480, Best for Wood + Paint, 120 (available separately as set of 5: 2 608 621 164)	х
Auxiliary handle incl. screw (2 607 017 500)	x
Cardboard box	x
Guard ring for 150 mm (2 607 017 497)	x
Hex key	x
Sanding pad (150 mm) (2 608 601 335)	x
Suction socket for 150 mm (2 607 017 498)	x
Voltage 240 V	

### **CORDLESS ORBITAL SANDER GSS 18V-10 Professional**



SYSTEM 115×140mm		
Technical data		
Part number	0 601 9D0	
Battery voltage	18 V	
No-load orbital stroke rate	22.000 opm	
Orbit diameter	1.6 mm	
Sanding plate, width	113 mm	
Sanding plate, length	101 mm	
Comes complete with	200	202
Body only	X	X
1 x sanding sheet C470, Best for Wood + Paint, 120 (available separately as set of 10: 2 608 607 232)	-	х
1 x sanding sheet C470, Best for Wood + Paint, 120 (available separately as set of 10: 2 608 607 458)	х	х
1 x sanding sheet C470, Best for Wood + Paint, 120 (available separately as set of 10: 2 608 608 Z96)	-	х
Base plate, 113 x 101 mm (2 608 601 446) with sanding plate (2 608 601 443)	х	х
Base plate, 80 x 130 mm (2 608 601 447) with sanding plate (2 608 601 444)	-	х
Cardboard box	Х	-
Delta base plate, 100 x 150 mm (2 608 601 448) with sanding plate (2 608 601 445)	-	х
Hole punch (2 608 190 059)	х	x
L-BOXX 136 (1 600 A01 2G0)	-	х
L-BOXX inlay	-	х
Microfilter box	X	X
Sanding paper G120	X	-
Screwdriver	-	x

### **ORBITAL SANDERS**

### **ORBITAL SANDER GSS 160 Multi Professional**



12000 Page Page Page Page Page Page Page Page	
Technical data	
Part number	0 601 2A2
Rated input power	180 W
No-load speed	12.000 rpm
No-load orbital stroke rate	24.000 opm
Orbit diameter	1.6 mm
Weight	1.2 kg
Comes complete with	370
1 x sanding sheet C470, Best for Wood + Paint, 120 (available separately as set of 10: 2 608 607 232)	х
1 x sanding sheet C470, Best for Wood + Paint, 120 (available separately as set of 10: 2 608 607 458)	х
1 x sanding sheet C470, Best for Wood + Paint, 120 (available separately as set of 10: 2 608 608 Z96)	х
Base plate, 113 x 101 mm (2 608 601 446) with sanding plate (2 608 601 443)	х
Base plate, 80 x 130 mm (2 608 601 447) with sanding plate (2 608 601 444)	х
Delta base plate, 100 x 150 mm (2 608 601 448) with sanding plate (2 608 601 445)	х
Dust box (2 605 411 240) incl. Microfilter (2 605 411 241)	х
Hole punch (2 608 190 059)	х
L-BOXX 136 (1 600 A01 2G0)	х
L-BOXX inlay	х
Screwdriver	x
Voltage 240 V	х



### **ROUTERS, PALM ROUTERS AND BISCUIT JOINER**

Bosch routers set standards in precision and are truly multi-talented tools: Their applications range from exact groove, edge and copy routing through to benchtop work. All different kinds of materials can easily be processed with an extremely high level of convenience and precision.



### **GOF 1250 LCE Professional**

(see page 133)

- ► Ergonomic handle designed for various comfortable grip positions and excellent tool
- ▶ Patented 1/10-mm fine adjustment steps and digital display ensure depth regulation with optimal precision
- ► Unique Spindle Lock system enables fast accessory changes

### **ROUTERS, MULTIFUNCTION ROUTER, CORDLESS PALM ROUTER**

### **ROUTER GOF 1250 LCE Professional**



w = I	
Technical data	
Part number	0 601 626
Rated input power	1,250 W
No-load speed	10.000 - 24.000 rpm
Bit holder	6 – 8,0 mm
Maximum router cage stroke	60 mm
Template guide diameter	17.0 mm
Collet diameter	8.0 mm
Weight	3.6 kg
Comes complete with	171
Collet with nut 8 mm (2 608 570 102)	X
L-BOXX 238 (1 600 A01 2G2)	x
Open-ended spanner 19 mm (spare part number 1 907 950 511)	х
Parallel guide with fine adjustment (2 607 001 387)	х
Template guide adapter (spare part number 2 610 991 370)	х
Voltage 240 V	x

### **ROUTER OFZ Professional**



### **MULTIFUNCTION ROUTER GMF 1600 CE Professional**



Technical data	
Part number	0 601 624
Rated input power	1,600 W
No-load speed	10.000 - 25.000 rpm
Bit holder	8 – 12,0 mm
Maximum router cage stroke	76 mm
Comes complete with	072
2 x collet with nut 1/4" (2 608 570 104) + 1/2" (2 608 570 108)	X
2 x template guide 17mm (2 609 200 139) + 30 mm (2 609 200 142)	X
Centring pin 8 mm/12 mm	х
Open-ended spanner	x
Parallel guide with fine adjustment	x
Template guide adapter	x
Voltage 240 V	х

### **CORDLESS PALM ROUTER GKF 12V-8 Professional**



### **PALM ROUTERS, PLUNGE UNITS**

### **PALM ROUTER GKF 600 Professional**



SPINDLE 100K	

	•	
Technical data		
Part number	0 601 60A	
Rated input power	600 W	
No-load speed	33.000 rpm	
Weight	1.5 kg	
Comes complete with	161	171
Collet with nut 1/4" (2 608 570 135)	-	x
Voltage 110 V	X	-
Voltage 240 V	-	x

### **PLUNGE UNIT** TE 600 Professional



### **PLUNGE UNIT GKF 1600 Professional**





	11
Technical data	
Part number	1 600 A00
Positioning	GKF 1600, the compact fixed-base unit for the GOF 1600 CE Professional
User benefit incl. Reason to believe	The GKF 1600 turns the GOF 1600 CE into a compact and 100% tight-fitting fixed-base router
Comes complete with	1GJ
-	-



### **MULTI-CUTTERS AND MULTI ROTARY TOOLS**

Bosch multi-cutters enable perfect trimming, adjustment and repairs. The comprehensive range of accessories offers you an endless range of applications.



### **GOP 55-36 Professional**

(see page 138)

- ▶ 550 W motor and superior Starlock interface with optimised 3-dimensional tight fit for best power transfer
- ▶ Highly durable due to robust metal components
- ► Snap-in function enables fast and easy tool accessory changes

### **CORDLESS MULTI-CUTTERS**

### **CORDLESS MULTI-CUTTER GRO 12V-35 Professional**



THE CANAL CONTRACT OF THE CONTRACT OF THE CONTRACT OF THE CANAL CONTRACT OF THE CONTRACT OF THE CONTRACT OF TH		
Technical data		
Part number	0 601 9C5	
Battery voltage	12 V	
No-load speed	5.000 - 35.000 rpm	
Comes complete with	000	070
1 x battery GBA 12V 2.0Ah (1 600 Z00 02X)	-	х
1/2 L-BOXX inlay for battery and charger (1 600 A00 2WV)	-	х
1/2 L-BOXX inlay for tool (1 600 A00 2WY)	х	х
5 x cutting disc, 32 mm	х	х
Accessory box	х	х
Arbour (2 610 927 731)	Х	х
Cardboard box	х	-
Collet (1 619 P11 363)	Х	х
Housing adapter (1 619 P11 344)	х	x
Key (2 610 930 692)	Х	х
L-BOXX 102 (1 600 A01 2FZ)	=	х
Quick charger GAL 12V-40 Professional (1 600 A01 9R4)	-	х

### **CORDLESS MULTI-CUTTER GOP 12V-28 Professional**



### **CORDLESS MULTI-CUTTER GOP 18V-28 Professional**



### **CORDLESS MULTI-CUTTERS, MULTI-CUTTER**

### **CORDLESS MULTI-CUTTER** GOP 18V-28 Professional



SYSTEM SNAP-IN	MOTOR
Technical data	
Part number	0 601 8B6
Battery voltage	18 V
No-load rotation	8.000 - 20.000 opm
Oscillation angle on left and right	1.4 °
Weight excl. battery	1.2 kg
Comes complete with	071
1 x Starlock BIM plunge cut saw blade All 65 APB, Curved-Tec, Wood + Metal (2 608 661 781)	х
1 x Starlock BIM plunge cut saw blade All 65 BSPB, Curved-Tec, Hard Wood (2 608 662 017)	X
1 x Starlock BIM plunge cut saw blade AIZ 20 AB, Wood + Metal (2 608 661 640)	X
1 x Starlock BIM plunge cut saw blade AIZ 32 APB, Wood + Metal, Curved-Tec (2 608 661 644)	x
1 x Starlock BIM segment saw blade ACZ 85 EB, Wood + Metal (2 608 661 636)	х
1 x Starlock Carbide-RIFF sanding plate AVZ 78 RT2, Grout + Abrasive (2 608 661 648)	X
1 x Starlock Carbide-RIFF segment saw blade ACZ 85 RT3, Grout + Abrasive (2 608 661 642)	Х
1 x Starlock delta sanding plate AVZ 93 G (2 608 000 493)	Х
1 x StarlockPlus BIM plunge cut saw blade PAII 65 APB, Curved-Tec, Wood + Metal (2 608 662 564)	х
1 x StarlockPlus BIM plunge cut saw blade PAIZ 32 APB, Curved-Tec, Wood + Metal (2 608 662 558)	х
1 x StarlockPlus Carbide plunge cut saw blade PAIZ 32 AT, Metal (2 608 662 555)	х
2 x battery GBA 18V 5.0Ah (1 600 A00 2U5)	x
5 x sanding sheets, K 2x80, 2x120, 1x240 (2 608 621 104)	х
L-BOXX 136 (1 600 A01 2G0)	х
Quick charger GAL 1880 CV (1 600 A00 B8H)	х

### **MULTI-CUTTER GOP 30-28 Professional**



SPEED			
Technical data			
Part number	0 601 237		
Rated input power	300 W		
No-load oscillation	8.000 - 20.000	opm	
Oscillation angle on left and right	1.4 °		
Weight	1.5 kg		
Comes complete with	061	070	071
1 x Starlock BIM plunge cut saw blade AII 65 APB, Curved-Tec, Wood + Metal (2 608 661 781)	-	х	-
1 x Starlock BIM plunge cut saw blade AII 65 BSPB, Curved-Tec, Hard Wood (2 608 662 017)	-	x	-
1 x Starlock BIM plunge cut saw blade AIZ 20 AB, Wood + Metal (2 608 661 640)	-	x	-
1 x Starlock BIM plunge cut saw blade AIZ 32 APB, Wood + Metal, Curved-Tec (2 608 661 644)	-	х	-
1 x Starlock BIM segment saw blade ACZ 85 EB, Wood + Metal (2 608 661 636)	-	х	-
1 x Starlock Carbide-RIFF sanding plate AVZ 78 RT2, Grout + Abrasive (2 608 661 648)	-	х	-
1 x Starlock Carbide-RIFF segment saw blade ACZ 85 RT3, Grout + Abrasive (2 608 661 642)	-	х	-
1 x Starlock delta sanding plate AVZ 93 G (2 608 000 493)	-	x	-
1 x StarlockPlus BIM plunge cut saw blade PAII 65 APB, Curved-Tec, Wood + Metal (2 608 662 564)	-	х	-
1 x StarlockPlus BIM plunge cut saw blade PAIZ 32 APB, Curved-Tec, Wood + Metal (2 608 662 558)	х	х	х
1 x StarlockPlus Carbide plunge cut saw blade PAIZ 32 AT, Metal (2 608 662 555)	-	х	-
5 x sanding sheets, K 2x80, 2x120, 1x240 (2 608 621 104)	-	х	-
Cardboard box	х	-	х
L-BOXX 136 (1 600 A01 2G0)	-	х	-
Voltage 110 V	х	-	-
Voltage 240 V	-	x	x

### **MULTI-CUTTERS**

### **MULTI-CUTTER GOP 40-30 Professional**



SNAP-IN CONSTANT SPEED	
Technical data	
Part number	0 601 231
Rated input power	400 W
No-load oscillation	8.000 - 20.000 opm
Oscillation angle on left and right	1.5 °
Weight	1.5 kg
Comes complete with	071
1 x Starlock BIM plunge cut saw blade AII 65 APB, Curved-Tec, Wood + Metal (2 608 661 781)	х
1 x Starlock BIM plunge cut saw blade AII 65 BSPB, Curved-Tec, Hard Wood (2 608 662 017)	х
1 x Starlock BIM plunge cut saw blade AIZ 20 AB, Wood + Metal (2 608 661 640)	х
1 x Starlock BIM plunge cut saw blade AIZ 32 APB, Wood + Metal, Curved-Tec (2 608 661 644)	х
1 x Starlock BIM segment saw blade ACZ 100 BB, Wood + Metal (2 608 661 633)	х
1 x Starlock Carbide-RIFF sanding plate AVZ 78 RT2, Grout + Abrasive (2 608 661 648)	X
1 x Starlock Carbide-RIFF segment saw blade ACZ 85 RT3, Grout + Abrasive (2 608 661 642)	х
1 x Starlock delta sanding plate AVZ 93 G (2 608 000 493)	X
1 x StarlockPlus BIM plunge cut saw blade PAII 65 APB, Curved-Tec, Wood + Metal (2 608 662 564)	х
1 x StarlockPlus BIM plunge cut saw blade PAIZ 32 APB, Curved-Tec, Wood + Metal (2 608 662 558)	х
1 x StarlockPlus Carbide plunge cut saw blade PAIZ 32 AT, Metal (2 608 662 555)	х
5 x sanding sheets, K 2x80, 2x120, 1x240 (2 608 621 104)	X
L-BOXX 136 (1 600 A01 2G0)	x
Voltage 240 V	x

### **MULTI-CUTTER GOP 55-36 Professional**



SNAP-IN SPEED	
Technical data	
Part number	0 601 231
Rated input power	550 W
No-load oscillation	8.000 - 20.000 opm
Oscillation angle on left and right	1.8 °
Weight	1.6 kg
Comes complete with	171
1 x Starlock BIM segment saw blade ACZ 100 BB, Wood + Metal (2 608 661 633)	Х
1 x Starlock Carbide-RIFF sanding plate AVZ 78 RT2, Grout + Abrasive (2 608 661 648)	X
1 x Starlock Carbide-RIFF segment saw blade ACZ 85 RT3, Grout + Abrasive (2 608 661 642)	X
1 x Starlock delta sanding plate AVZ 93 G (2 608 000 493)	X
1 x StarlockMax BIM plunge cut saw blade MAII 52 APB, Curved-Tec, Wood + Metal (2 608 662 574)	х
1 x StarlockMax BIM plunge cut saw blade MAIZ 32 APB, Curved-Tec, Wood + Metal (2 608 662 571)	х
1 x StarlockMax Carbide plunge cut saw blade MAIZ 32 AT, Metal (2 608 662 567)	х
1 x StarlockMax Carbide-RIFF plunge cut saw blade MATI 68 RT3, Grout + Abrasive (2 608 662 577)	х
1 x StarlockMax HCS plunge cut saw blade MAII 32 SC, Multi Material (2 608 662 583)	X
1 x StarlockMax HCS plunge cut saw blade MAIZ 32 EPC, Curved-Tec, Wood (2 608 662 568)	х
25 x sanding sheet, K 10x80, 10x120, 5x240 (2 608 621 105)	X
L-BOXX 136 (1 600 A01 2G0)	x
Starlock vacuum adapter with clamping neck (2 608 000 636)	х



### **PLANERS**

Planers from Bosch are particularly powerful and impress with their precision. The patented Wood Razor single-blade system impresses with extreme blade sharpness and allows for fast blade changes without time-consuming fine adjustment.



### **GHO 18 V-LI Professional**

(see page 140)

- ▶ Continuously adjustable depth-of-cutting setting of up to 1.6 mm for fast, uninterrupted work progress
- ▶ Fitted with ultra-sharp, durable carbide reversible blades for high-quality, accurate surface results
- ▶ Lightweight design for easy and comfortable handling

### **CORDLESS PLANERS, PLANER**

### **CORDLESS PLANER GHO 12V-20 Professional**



SYSTEM EXTRA BLADE			BRUSHLES MOTOR	5
Technical data				
Part number	0 601 5A7			
No-load speed	14,500 rpm			
Planing width, max.	56 mm			
Rebating depth	0 - 17 mm			
Planing depth	0 – 2 mm			
Weight excl. battery	1.5 kg			
Comes complete with	070	071	072	
2 x battery GBA 12V 3.0Ah (1 600 A00 X79)	-	х	-	Ī
2 x planer blade, 56 x 5.5 x 1.1 mm (2 608 000 672)	х	х	х	
L-BOXX 136 (1 600 A01 2G0)	-	x	x	
Quick charger GAL 1230 CV (1 600 A00 R44)	-	x	-	
Quick charger GAL 12V-40 Professional (1 600 A01 9R4)	-	Х	-	

### **CORDLESS PLANER GHO 18 V-LI Professional**



recimicat data	
Part number	0 601 5A0
No-load speed	14,000 rpm
Planing width, max.	82 mm
Rebating depth	0 – 8 mm
Planing depth	0 - 1,6 mm
Comes complete with	373
2 x battery GBA 18V 5.0Ah (1 600 A00 2U5)	x
L-BOXX 238 (1 600 A01 2G2)	x
L-BOXX inlay for tool and charger	x
Quick charger GAL 1880 CV (1 600 A00 B8H)	X

### **CORDLESS PLANER GHO 18 V-LI Professional**



3 x 45°	
O-1.6 mm	
18V SYSTEM	C. W.
Technical data	
Part number	0 601 5A0
No-load speed	14,000 rpm
Planing width, max.	82 mm
Rebating depth	0 – 8 mm
Planing depth	0 - 1,6 mm
Comes complete with	300
Body only	х
L-BOXX 238 (1 600 A01 2G2)	х
L-BOXX inlay for tool and charger	X

### **PLANER** GHO 16-82 Professional



Technical data	
Part number	0 601 5A4
Rated input power	630 W
No-load speed	18,000 rpm
Planing width	82 mm
Planing depth	1,6 mm
Adjustable rebating depth	9 mm
Weight	2.8 kg
Comes complete with	070
Fabric dust bag	Х
Hex key WAF 2.5 (spare part number 1 907 950 003)	Х
Parallel guide	х
Voltage 240 V	х

### **PLANER**

### **PLANER GHO 26-82 D Professional**





Technical data			
Part number	0 601 5A4		
Rated input power	710 W		
No-load speed	18,000 rpm		
Planing width	82 mm		
Planing depth	2,6 mm		
Adjustable rebating depth	9 mm		
Weight	2.8 kg		
Comes complete with	360	370	
Carrying case	х	Х	
Fabric dust bag	х	X	
Hex key WAF 2.5 (spare part number 1 907 950 003)	х	х	
Parallel guide	х	X	
Voltage 110 V	х	-	
Voltage 240 V	-	х	






# **SAWS**

Bosch Professional saws offer you the power and control to make an accurate cut every time – and the perfect handling and ergonomics to work in any position.

### **Summary of contents**

144	Cordless jigsaws
145	Jigsaws
146	Foam rubber cutter
149	Reciprocating saws
149	Cordless band saw
151	Cordless hand-held circular saws
153	Hand-held circular saws
154	Plunge saws
157	Parallel guide
157	Guide rails
161	System package
161	Clamp
161	Adapter
161	Jigsaw adapters



### **JIGSAWS**

Bosch developed the first jigsaw – and has since reinvented it over and over again. Regardless of whether you need a tool for precise sawing at accurate angles or for robust use, Bosch offers professionals the right jigsaw for every application.

### **CORDLESS JIGSAW GST 12V-70 Professional**











Battery vottage	12 4	
Stroke rate at no load	1.500 - 2.800 spm	
Cutting depth in wood	70 mm	
Cutting depth in aluminium	3 mm	
Cutting depth in unalloyed steel	3 mm	
Mitre cuts	0-45	
Weight excl. battery	1.5 kg	
Comes complete with	001	070
1 x jigsaw blade T 144 D, Speed for Wood (available separately as set of 3: 2 608 630 560)	х	х
1 x jigsaw blade T 308 B, Extra-clean for Wood (available separately as set of 3: 2 608 663 750)	х	х
2 x battery GBA 12V 2.0Ah (1 600 Z00 02X)	-	х
Anti-splinter guard	х	х
Cardboard box	X	-
Dust extraction set	х	x
Glide shoe	X	X
L-BOXX 102 (1 600 A01 2FZ)	-	х
L-BOXX inlay	х	х
Quick charger GAL 12V-40 Professional (1 600 A01 9R4)	-	х

### **CORDLESS JIGSAW GST 18 V-LI B Professional**







Technical data	
Part number	0 601 5A6
Battery voltage	18 V
Stroke rate at no load	0 - 2.700 spm
Stroke height	23 mm
Mitre cuts	0 - 45°
Comes complete with	174
2 x 4.0Ah batteries	X
Quick charger GAL 18V-40 ( 1 600 A01 9RK)	X
L-BOXX	X

#### **CORDLESS JIGSAW, JIGSAWS**

#### **CORDLESS JIGSAW GST 18 V-LI B Professional**



min <sup>-1</sup> /rpm 23 mm	1	
Technical data		
Part number	0 601 5A6	
Battery voltage	18 V	
Stroke rate at no load	0 - 2.700 spm	
Cutting depth in wood	120 mm	
Cutting depth in aluminium	20 mm	
Cutting depth in unalloyed steel	8 mm	
Mitre cuts	0-45	
Weight excl. battery	1.8 kg	
Comes complete with	100	101
Body only	X	X
1 x jigsaw blade T 144 DP, Precision for Wood (available separately as set of 3: 2 608 633 A31)	х	х
1 x jigsaw blade T 244 D, Speed for Wood (available separately as set of 3: 2 608 630 879)	x	х
1 x jigsaw blade T 308 BP, Precision for Wood (available separately as set of 3: 2 608 667 399)	х	х
1/1 L-BOXX inlay for tool and charger (1 600 A00 3NH)	-	х
Cardboard box	х	-
Hood (2 601 016 096)	х	х
L-BOXX 136 (1 600 A01 2G0)	-	X

#### **CORDLESS JIGSAW GST 18 V-LI S Professional**



	*	
Technical data		
Part number	0 601 5A5	
Battery voltage	18 V	
Stroke rate at no load	550 - 2.700 spm	
Cutting depth in wood	120 mm	
Cutting depth in aluminium	20 mm	
Cutting depth in unalloyed steel	8 mm	
Weight excl. battery	1.8 kg	
Comes complete with	100	101
Body only	X	X
1 x jigsaw blade T 144 DP, Precision for Wood (available separately as set of 3: 2 608 633 A31)	х	х
1 x jigsaw blade T 244 D, Speed for Wood (available separately as set of 3: 2 608 630 879)	х	X
1 x jigsaw blade T 308 BP, Precision for Wood (available separately as set of 3: 2 608 667 399)	х	х
1/1 L-BOXX inlay for tool and charger (1 600 A00 3NH)	-	х
Cardboard box	X	-
Hood (2 601 016 096)	х	Х
L-BOXX 136 (1 600 A01 2G0)	-	X

#### **JIGSAW GST 90 BE Professional**



0 601 58F
650 W
90 mm
20 mm
10 mm
070
х
х
х
x
х
x

#### **JIGSAW GST 150 CE Professional**



Technical data	
Part number	0 601 512
Rated input power	780 W
Cutting depth in wood	150 mm
Cutting depth in aluminium	20 mm
Cutting depth in non-alloyed steel	10 mm
Comes complete with	070
1 x jigsaw blade T 144 DP, Precision for Wood (available separately as set of 3: 2 608 633 A31)	x
Dust extraction set (2 605 510 294)	x
Glide shoe (spare part number 2 601 099 183)	х
Hood (2 601 016 096)	x
Hood (spare part number 2 605 510 293)	х
Suction nozzle (spare part number 2 605 730 055)	X
Voltage 240 V	х

#### **JIGSAW, FOAM RUBBER CUTTER**

#### **JIGSAW GST 150 BCE Professional**



(IIIII //piii) (28 IIIII)		
Technical data		
Part number	0 601 513	
Rated input power	780 W	
Cutting depth in wood	150 mm	
Cutting depth in aluminium	20 mm	
Cutting depth in non-alloyed steel	10 mm	
Comes complete with	060	070
1 x jigsaw blade T 144 DP, Precision for Wood (available separately as set of 3: 2 608 633 A31)	х	х
Dust extraction set (2 605 510 294)	х	х
Glide shoe (spare part number 2 601 099 183)	x	x
Hood (2 601 016 096)	х	х
Hood (spare part number 2 605 510 293)	х	x
Suction nozzle (spare part number 2 605 730 055)	х	х
Voltage 110 V	х	-
Voltage 240 V	-	х

#### **JIGSAW GST 160 BCE Professional**



#### **FOAM RUBBER CUTTER GSG 300 Professional**





### **RECIPROCATING SAWS AND BAND SAWS**

Bosch reciprocating saws excel due to their robustness and exceptional ease of use. The powerful motor ensures rapid sawing progress – even in the toughest applications.



### **GSA 18V-32 Professional**

(see page 149)

- ▶ Unique, ergonomically shaped handle and extra long switch enable more control for work overhead in tight spaces
- ▶ Brushless motor delivers corded power with cordless freedom
- ► Minimal vibration during use ensures fatigue-free work

#### **CORDLESS RECIPROCATING SAWS**

#### **CORDLESS RECIPROCATING SAW GSA 12V-14 Professional**



SYSTEM	
Technical data	
Part number	0 601 64L
Battery voltage	12 V
Stroke lengths	14,5 mm
Cutting depth in wood	65 mm
Cutting depth in metal profiles and metal pipes	50 mm
Stroke rate (1st gear / 2nd gear)	0 - 3.000 spm
Comes complete with	902
Body only	x
1 x reciprocating saw blade S 511 DF, Flexible for Wood + Metal (available separately as set of 2: 2 608 657 722)	х
1 x reciprocating saw blade S 522 EF, Flexible for Metal (available separately as set of 2: 2 608 657 721)	х
1/2 L-BOXX inlay for tool (1 600 A00 2VM)	x
Cardboard box	x

#### **CORDLESS RECIPROCATING SAW GSA 18 V-LI Professional**



#### **CORDLESS RECIPROCATING SAW GSA 18 V-LI Professional**



18V SYSTEM		
Technical data		
Part number	0 601 64J	
Battery voltage	18 V	
Stroke lengths	28 mm	
Stroke rate (1st gear / 2nd gear)	2.400 - 2.700 spm	
Comes complete with	007	
Body only	Х	
1 x reciprocating saw blade S 123 XF, Progressor for Metal (available separately as set of 2: 2 608 654 416)	х	
1 x reciprocating saw blade S 2345 X, Progressor for Wood (available separately as set of 2: 2 608 654 403)	х	
1/1 L-BOXX inlay for tool and charger (1 600 A00 2UZ, 1 600 A00 2VF)	х	
L-BOXX 238 (1 600 A01 2G2)	х	

#### **CORDLESS RECIPROCATING SAW GSA 18 V-LI C Professional**



18V SYSTEM	•
Technical data	
Part number	0 601 6A5
Battery voltage	18 V
Stroke lengths	21 mm
Cutting depth in wood	200 mm
Cutting depth in metal profiles and metal pipes	100 mm
Stroke rate (1st gear / 2nd gear)	0 - 3.050 spm
Comes complete with	001
Body only	X
1 x reciprocating saw blade S 922 AF, Flexible for Metal (available separately as set of 2: 2 608 656 036)	х
1 x reciprocating saw blade S 922 EF, Flexible for Metal (available separately as set of 2: 2 608 656 038)	х
1 x reciprocating saw blade S 922 HF, Flexible for Wood + Metal (available separately as set of 2: 2 608 656 039)	х
Inlay for L-BOXX 136	x
L-BOXX 136 (1 600 A01 2G0)	x

#### **CORDLESS RECIPROCATING SAW, RECIPROCATING SAWS, CORDLESS BAND SAW**

#### **CORDLESS RECIPROCATING SAW GSA 18V-32 Professional**

#### 123 E SPEED SELECTION **W**~ **18V** Technical data Part number Battery voltage 18 V Stroke lengths 32 mm Cutting depth in wood 230 mm Cutting depth in metal profiles and metal pipes Weight excl. battery Stroke rate (1st gear / 2nd gear) 3.5 kg 0 - 2.500 spm Comes complete with ... 108 1 x reciprocating saw blade S 1110 VF, Heavy for Wood + Metal (available separately as set of 5: 2 608 657 610) 1 x reciprocating saw blade S 1130 CF, Endurance for Heavy Metal (available separately as set of 5: 2 608 657 528) Cardboard box Carrying case

#### **RECIPROCATING SAW GSA 1100 E Professional**



#### **RECIPROCATING SAW GSA 1300 PCE Professional**



CONTROL CONTROL	
CONSTANT VARIABLE SPEED	•
Technical data	
Part number	0 601 64E
Rated input power	1,300 W
Cutting depth in wood	230 mm
Saw, stroke length	28 mm
Weight	4.1 kg
Comes complete with	270
1 x reciprocating saw blade S 123 XF, Progressor for Metal (available separately as set of 2: 2 608 654 416)	х
1 x reciprocating saw blade S 2345 X, Progressor for Wood (available separately as set of 2: 2 608 654 403)	х
Carrying case	x
Voltage 240 V	x

#### **CORDLESS BAND SAW** GCB 18V-63 Professional



Technical data			
Part number	0 601 2A0		
No-load speed	162 m/min		
Saw blade dimensions	733,0 x 12,7 x 0	),4 mm	
Max. cutting depth	63.5 mm		
Weight excl. battery	3.3 kg		
Comes complete with	400	401	
Body only	X	X	
1 x band saw blade, 18 TPI (available separately as set of 2: 2 608 649 000)	х	Х	
1/1 L-BOXX inlay for GCB 18V-63 (1 600 A02 063)	-	х	
Cardboard box	х	-	
L-BOXX 238 (1 600 A01 2G2)	-	Х	



### HAND-HELD CIRCULAR SAWS AND PLUNGE SAW

Bosch hand-held circular saws are sturdy and durable. Their powerful motors ensure rapid work progress in everyday construction work. You can therefore perform even the most demanding tasks reliably.



### **GKS 18V-57 G Professional**

(see page 151)

- ▶ Powerful and precise cuts up to 57 mm and compatibility to common guide rail systems
- ► Compatibility with Bosch guide rail system or even with guide rail systems of Mafell, Festool, and Makita.
- ► Fast motor brake that stops the saw blade immediately for increased user protection

#### **CORDLESS HAND-HELD CIRCULAR SAWS**

#### **CORDLESS HAND-HELD CIRCULAR SAW GKS 12V-26 Professional**



12V SYSTEM 12			
Technical data			
Part number	0 601 6A1		
Battery voltage	12 V		
No-load speed	1.400 rpm		
Max. cutting capacity in wood (90°)	26.5 mm		
Max. cutting capacity in wood (45°)	17 mm		
Saw blade diameter	85 mm		
Saw blade bore diameter	15 mm		
Comes complete with	001	002	070
1 x circular saw blade, Standard for Wood, 85 x 15 x 1.1 mm, 20 (2 608 643 071)	х	х	X
1/2 L-BOXX inlay for charger (1 600 A00 2WY)	-	х	Х
1/2 L-BOXX inlay for charger (1 600 A00 2WY) 1/2 L-BOXX inlay for tool (1 600 A00 2WU)	-	x x	x x
	-		**
1/2 L-BOXX inlay for tool (1 600 A00 2WU)	- - - x		x
1/2 L-BOXX inlay for tool (1 600 A00 2WU) 2 x battery GBA 12V 2.0Ah (1 600 Z00 02X)	- - - x	x -	x x
1/2 L-BOXX inlay for tool (1 600 A00 2WU) 2 x battery GBA 12V 2.0Ah (1 600 Z00 02X) Cardboard box		x - -	x x
1/2 L-BOXX inlay for tool (1 600 A00 2WU) 2 x battery GBA 12V 2.0Ah (1 600 Z00 02X) Cardboard box Dust extraction adapter	х	x x	x x - x

#### **CORDLESS HAND-HELD CIRCULAR SAW GKS 18 V-LI Professional**



#### **CORDLESS HAND-HELD CIRCULAR SAW GKS 18V-57 Professional**

Quick charger GAL 12V-40 Professional (1 600 A01 9R4)



0 601 6A2
18 V
3.400 rpm
57 mm
39 mm
165 mm
20 mm
200
х
x
х
x
х

#### **CORDLESS HAND-HELD CIRCULAR SAW** GKS 18V-57 G Professional



#### **CORDLESS HAND-HELD CIRCULAR SAWS**

#### **CORDLESS HAND-HELD CIRCULAR SAW GKS 18V-57 G Professional**



#### **CORDLESS HAND-HELD CIRCULAR SAW GKS 18V-68 C Professional**



#### **CORDLESS HAND-HELD CIRCULAR SAW** GKS 18V-68 C Professional



#### **CORDLESS HAND-HELD CIRCULAR SAW GKS 18V-68 C Professional**



#### **CORDLESS HAND-HELD CIRCULAR SAWS, HAND-HELD CIRCULAR SAW**

#### **CORDLESS HAND-HELD CIRCULAR SAW GKS 18V-68 GC Professional**



#### **CORDLESS HAND-HELD CIRCULAR SAW GKS 18V-68 GC Professional**



#### **CORDLESS HAND-HELD CIRCULAR SAW GKS 18V-68 GC Professional**



#### HAND-HELD CIRCULAR SAW **GKS 190 Professional**



#### HAND-HELD CIRCULAR SAWS, PLUNGE SAW

#### **HAND-HELD CIRCULAR SAW GKS 190 Professional**



w Line	48.
Technical data	
Part number	0 601 623
Rated input power	1,400 W
No-load speed	5.500 rpm
Max. cutting capacity in wood (90°)	70 mm
Max. cutting capacity in wood (45°)	50 mm
Saw blade diameter	190 mm
Saw blade bore diameter	30.0 mm
Weight	4.2 kg
Comes complete with	060
1 x circular saw blade, Optiline Wood, 190 x 30 x 2.0 mm, 16 (2 608 641 184)	x
Hex key WAF 5 (spare part number 1 907 950 006)	Х
Parallel guide (1 608 190 007)	х
Voltage 110 V	x

#### HAND-HELD CIRCULAR SAW **GKS 65 Professional**



W	.114	
Technical data		
Part number	0 601 667	
Rated input power	1,600 W	
No-load speed	5.900 rpm	
Max. cutting capacity in wood (90°)	65 mm	
Max. cutting capacity in wood (45°)	48 mm	
Saw blade diameter	190 mm	
Saw blade bore diameter	30.0 mm	
Weight	4.8 kg	
Comes complete with	070	
1 x circular saw blade, Optiline Wood, 190 x 30 x 2.0 mm, 16 (2 608 641 184)	Х	
Dust extraction adapter (spare part number 2 610 925 244)	Х	
Hex key WAF 5 (spare part number 1 907 950 006)	Х	
Parallel guide (1 608 190 007)	x	
Voltage 240 V	х	

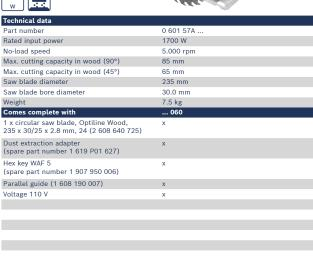
#### **HAND-HELD CIRCULAR SAW GKS 85 Professional**











#### **PLUNGE SAW GKT 18V-52 GC Professional**









	.,,
Technical data	
Part number	0 601 6B4
No-load speed, from	2,800 rpm
Weight excl. battery	4.1 kg
Saw blade bore diameter	20 mm
Saw blade diameter	140 mm
Baseplate	305 x 169 mm
Tool dimensions (width x length x height)	209 x 374 x 234 mm
No-load speed	2.800 - 5.500 rpm
Comes complete with	000
Body only	x
1 x Bluetooth Low Energy module GCY 42 Professional (1 600 A01 3WF)	х
1 x circular saw blade, Expert for Wood for cordless saws, 140 x 1.8/1.3 x 20 mm, 42 (2 608 644 500)	х
Dust bag (2 608 000 696)	x
Hex key	x
L-BOXX 238 (1 600 A01 2G2)	x

#### **PLUNGE SAWS**

#### **PLUNGE SAW GKT 18V-52 GC Professional**



min-1/rpm	
Technical data	
Part number	0 615 990
No-load speed, from	2,800 rpm
Weight excl. battery	4.1 kg
Saw blade bore diameter	20 mm
Saw blade diameter	140 mm
Baseplate	305 x 169 mm
Tool dimensions (width x length x height)	209 x 374 x 234 mm
No-load speed	2.800 - 5.500 rpm
Comes complete with	МОВ
1 x battery ProCORE18V 5.5Ah (1 600 A02 149)	х
1 x circular saw blade, Expert for Wood for cordless saws, 140 x 1.8/1.3 x 20 mm, 42 (2 608 644 500)	х
1 x guide rail FSN 1400 (1 600 A02 1AV)	х
Dust bag (2 608 000 696)	x
Hex key	х
L-BOXX 238 (1 600 A01 2G2)	x
Quick charger GAL 1880 CV (1 600 A00 B8H)	x

#### **PLUNGE SAW GKT 55 GCE Professional**



CONSTANT GUIDERAL COMPATIBLE	-	1	
Technical data			
Part number	0 601 675		
Rated input power	1400 W		
No-load speed	3.600 - 6.250 rpm		
Weight	4.7 kg		
Saw blade bore diameter	20 mm		
Saw blade diameter	165 mm		
Baseplate	310 x 240 mm		
Tool dimensions (width x length x height)	367 x 231 mm		
Comes complete with	061	071	
1 x circular saw blade, Top Precision Best for Wood, 165 x 1.8/1.3 x 20 mm, 48 (2 608 642 384)	х	х	
1/1 L-BOXX inlay for tool (1 600 A00 2UK)	х	х	
Hex key	х	х	
L-BOXX374N (1 600 A01 2G3)	х	х	



### **GUIDE RAIL SYSTEMS**

The guide rail system enables rapid completion of precise, straight cuts. The VEL connecting piece can be used to connect rails of different lengths precisely, sturdily and quickly. The WAN angle guide helps to align the guide rails precisely and at accurate angles on the workpiece.



### **FSN OFA 32 KIT 800 Professional**

(see page 161)

- ▶ Diverse routing options and cutting applications for multifunctional use
- ▶ Precise guidance and high-quality workmanship with perfect compatibility
- ► Extensive functionality on top of standard feature set due to 32-mm hole spacing layout

### **PARALLEL GUIDE, GUIDE RAILS**





Technical data		
Part number	1 600 Z00	
Comes complete with	00X	
=	=	

### **GUIDE RAIL**



Technical data		
Part number	1 600 Z00	
Tool dimensions (length)	800 mm	
Comes complete with	005	
-	=	

#### **GUIDE RAIL** FSN 1100 Professional



Technical data		
Part number	1 600 Z00	
Tool dimensions (length)	1100 mm	
Comes complete with	006	
-	-	

#### **GUIDE RAIL** FSN 1400 Professional



Technical data		
Part number	1 600 A02	
Tool dimensions (length x width)	1,100 x 142 mm	
Comes complete with	1AV	
-	-	

#### **GUIDE RAILS**

### **GUIDE RAIL**



Technical data		
Part number	1 600 Z00	
Tool dimensions (length)	1600 mm	
Comes complete with	00F	
=	=	

#### **GUIDE RAIL FSN 2100 Professional**



Technical data	
Part number	1 600 Z00
Tool dimensions (length)	2100 mm
Comes complete with	007
-	=

#### **GUIDE RAIL** FSN 3100 Professional



Technical data		
Part number	1 600 Z00	
Tool dimensions (length)	3100 mm	
Comes complete with	008	
-	-	

#### **GUIDE RAIL** FSN RA 32 800 Professional



Technical data		
Part number	1 600 Z00	
Tool dimensions (length)	800 mm	
Comes complete with	03V	
-	=	

#### **GUIDE RAILS**

#### **GUIDE RAIL** FSN RA 32 1600 Professional



Technical data	
Part number	1 600 Z00
Tool dimensions (length)	1600 mm
Comes complete with	03W
-	-

#### **GUIDE RAIL** FSN VEL (connecting piece) Professional



Part number	1 600 Z00	
Comes complete with	009	
-	_	

#### **GUIDE RAIL** FSN WAN (angle guide) Professional



Technical data		
Part number	1 600 Z00	
Comes complete with	00A	
-	-	

#### **GUIDE RAIL** FSN KK (plastic cap) Professional



Technical data		
Part number	1 600 Z00	
Comes complete with	00C	
-	-	

#### **GUIDE RAILS**

#### **GUIDE RAIL**

FSN SS (anti-splinter guard) Professional



Technical data	
Part number	1 600 Z00
Tool dimensions (length)	3400 mm
Comes complete with	00D
-	=

#### **GUIDE RAIL**

FSN HB (non-slip strip) Professional



Technical data	
Part number	1 600 Z00
Comes complete with	00E
-	-

#### **GUIDE RAIL** FSN RS (KickBack Control) Professional



Technical data		
Part number	1 600 Z00	
Comes complete with	00М	
-	-	

#### **GUIDE RAIL FSN BAG Professional**



Technical data		
Part number	1 610 Z00	
Tool dimensions (length)	1650 mm	
Comes complete with	020	
-	=	

### SYSTEM PACKAGE, CLAMP, ADAPTER, JIGSAW ADAPTER

#### **SYSTEM PACKAGE** FSN OFA 32 KIT 800 Professional



Technical data		
Part number	1 600 A00	
Comes complete with	1T8	
-	=	

#### **CLAMP FSN KZW Professional**



Technical data	,	
Part number	1 600 A00	
Comes complete with	1F8	
Pair of clamps FSN KZW (1 600 A00 1F8)	х	

#### **ADAPTER RA 32 Professional**



1 600 Z00
0.1 kg
03X
-

#### JIGSAW ADAPTER KS 3000 + FSN SA Professional



Technical data	
Part number	1 600 A00
Comes complete with	1FT
1 x jigsaw blade T 344 DP, Precision for Wood (available separately as set of 3: 2 608 633 A32)	x

#### **JIGSAW ADAPTER**

#### **JIGSAW ADAPTER FSN SA Professional**



Technical data				
Part number	1 600 A00			
Comes complete with	1FS			
1 x jigsaw blade T 344 DP, Precision for Wood (available separately as set of 3: 2 608 633 A32)	х			

# **NOTES**













Benchtop tools by Bosch Professional combine power and precision with a conveniently compact design – for robust work with any type of wood.

### **Summary of contents**

166	Sliding mitre saws
169	Combination saw
169	Table saws
170	Table saw stands
171	Saw stands for mitre and combination saws
172	Cold circular saw

#### **SLIDING MITRE SAWS**

#### **SLIDING MITRE SAW** GCM 18V-216 Professional



BRUSHLESS	
Technical data	
Part number	0 601 B41
Cutting capacity, 0°	70 x 270 mm
Cutting capacity, 45° mitre	70 x 190 mm
Cutting capacity, 45° bevel	45 x 270 mm
Mitre setting	47 ° L / 47 ° R
Bevel setting	45 ° L / 0 ° R
Tool dimensions (width x length x height)	520 x630 x770 mm
No-load speed	4.600 rpm
Saw blade diameter	216 mm
Weight	14.7 kg
Battery voltage	18 V
Comes complete with	000
Body only	X
1 x circular saw blade, Standard for Wood, 216 x 30 x 1.7 mm, 24 (2 608 837 721)	х
Cardboard box	x
Dust bag (1 609 B06 278)	х
Insert plate (spare part number 1 609 B03 717)	Х
SDS saw blade lock (spare part number 1 609 B05 323)	Х

#### **SLIDING MITRE SAW** GCM 800 SJ Professional



LOCK SOFT START	200
Technical data	
Part number	0 601 B19
Saw blade diameter	216 mm
Mitre setting	47 ° L / 47 ° R
Bevel setting	45 ° L / 0 ° R
Cutting capacity, 0°	70 x 270 mm
Cutting capacity, 45° mitre	70 x 190 mm
Cutting capacity, 45° bevel	48 x 270 mm
Rated input power	1400 W
No-load speed	5.500 rpm
Weight	13.5 kg
Comes complete with	070
1 x circular saw blade, Optiline Wood, 216 x 30 x 2.8 mm, 24 (2 608 640 431)	Х
Hex key	х
Voltage 240 V	x

#### **SLIDING MITRE SAW** GCM 18V-305 GDC Professional



BRUSHLESS	
Technical data	
Part number	0 601 B43
Cutting capacity, 0°	104 x 341 mm
Cutting capacity 0° with spacer (max. vertical)	120 x 200 mm
Cutting capacity 0° with spacer (max. horizontal)	45 x 400 mm
Cutting capacity, 45° mitre	104 x 240 mm
Cutting capacity, 45° bevel	40 x 341 mm
Mitre setting	52 ° L / 60 ° R
Bevel setting	47 ° L / 47 ° R
Tool dimensions (width x length x height)	630 x565 x790 mm
No-load speed	2,550 - 4,000 rpm
Saw blade diameter	305 mm
Saw blade bore diameter	30 mm
Sound pressure level	93 dB(A)
Sound power level	106 dB(A)
Uncertainty K	3 dB
Weight	26.9 kg
Battery voltage	18 V
Comes complete with	000
Body only	Х
1 x cordless saw blade, Expert for Wood, 305 x 2.2 /1.6 x 30 mm, 60	X
Dust bag	х
Clamp	x
Internal hexagon	x
1 x Bluetooth Low Energy module GCY 42 Professional	X
Insert plate	х
Cardboard box	х

#### **SLIDING MITRE SAW GCM 800 SJ Professional**



SPINDLE LOCK SOFT START	A 200
Technical data	
Part number	0 601 B19
Saw blade diameter	216 mm
Mitre setting	47 ° L / 47 ° R
Bevel setting	45 ° L / 0 ° R
Cutting capacity, 0°	70 x 270 mm
Cutting capacity, 45° mitre	70 x 190 mm
Cutting capacity, 45° bevel	48 x 270 mm
Rated input power	1250 W
No-load speed	5.500 rpm
Weight	13.5 kg
Comes complete with	060
1 x circular saw blade, Optiline Wood, 216 x 30 x 2.8 mm, 24 (2 608 640 431)	Х
Hex key	X
Voltage 110 V	X

BONNUE CONTROLL

#### **SLIDING MITRE SAWS**

#### **SLIDING MITRE SAW GCM 8 SJL Professional**



SOFT START	) 
	$\wedge$

SOFT START	
SPINDLE LOCK	

Technical data	
Part number	0 601 B19
Saw blade diameter	216 mm
Mitre setting	52 ° L / 60 ° R
Bevel setting	47 ° L / 2 ° R
Cutting capacity, 0°	70 x 312 mm
Cutting capacity, 45° mitre	70 x 214 mm
Cutting capacity, 45° bevel	48 x 312 mm
Rated input power	1400 W
No-load speed	5.500 rpm
Weight	17.3 kg
Comes complete with	160
1 x circular saw blade, Optiline Wood, 216 x 2.0/1.4 x 30 mm, 48 (2 608 640 432)	х
Clamp (1 609 B04 224)	x
Voltage 110 V	X

#### **SLIDING MITRE SAW GCM 8 SJL Professional**



0 601 B19
216 mm
52 ° L / 60 ° R
47 ° L / 2 ° R
70 x 312 mm
70 x 214 mm
48 x 312 mm
1600 W
5.500 rpm
17.3 kg
170
Х
x
х

#### **SLIDING MITRE SAW GCM 8 SDE Professional**





Technical data	
Part number	0 601 B19
Saw blade diameter	216 mm
Mitre setting	52 ° L / 60 ° R
Bevel setting	47 ° L / 47 ° R
Cutting capacity, 0°	70 x 312 mm
Cutting capacity, 45° mitre	70 x 214 mm
Cutting capacity, 45° bevel	48 x 312 mm
Rated input power	1600 W
No-load speed	3.500 - 5.000 rpm
Weight	18.5 kg
Comes complete with	270
1 x circular saw blade, Expert for Wood, 216 x 30 x 2.4 mm, 48 (2 608 642 497)	Х
Clamp (1 609 B04 224)	x
Voltage 240 V	x

#### **SLIDING MITRE SAW** GCM 350-254 Professional





Technical data	
Part number	0 601 B22
Saw blade diameter	254 mm
Mitre setting	52 ° L / 60 ° R
Bevel setting	47 ° L / 47 ° R
Cutting capacity, 0°	89 x 320 mm
Cutting capacity, 45° mitre	89 x 226 mm
Cutting capacity, 45° bevel	50 x 320 mm
Rated input power	1800 W
No-load speed	3.700 - 5.000 rpm
Weight	24.2 kg
Comes complete with	670
1 x circular saw blade, Expert for Wood, 254 x 30 x 2.4 mm, 60 (2 608 642 530)	х
Voltage 240 V	x

#### **SLIDING MITRE SAWS**

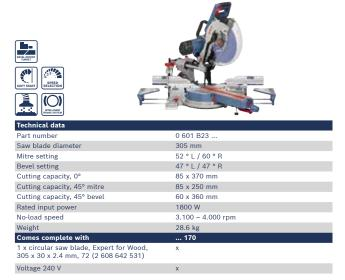
#### **SLIDING MITRE SAW** GCM 350-254 Professional



Technical data	
Part number	0 601 B22
Saw blade diameter	254 mm
Mitre setting	52 ° L / 60 ° R
Bevel setting	47 ° L / 47 ° R
Cutting capacity, 0°	89 x 320 mm
Cutting capacity, 45° mitre	89 x 226 mm
Cutting capacity, 45° bevel	50 x 320 mm
Rated input power	1450 W
No-load speed	3.700 - 5.000 rpm
Weight	24.2 kg
Comes complete with	660
1 x circular saw blade, Expert for Wood,	х

254 x 30 x 2.4 mm, 60 (2 608 642 530) Voltage 110 V

#### **SLIDING MITRE SAW GCM 12 SDE Professional**



#### **SLIDING MITRE SAW GCM 12 SDE Professional**



SOFT START  SPEED SELECTION	
Technical data	
Part number	0 601 B23
Saw blade diameter	305 mm
Mitre setting	52 ° L / 60 ° R
Bevel setting	47 ° L / 47 ° R
Cutting capacity, 0°	85 x 370 mm
Cutting capacity, 45° mitre	85 x 250 mm
Cutting capacity, 45° bevel	60 x 360 mm
Rated input power	1450 W
No-load speed	3.100 - 4.000 rpm
Weight	28.6 kg
Comes complete with	160
1 x circular saw blade, Expert for Wood, 305 x 30 x 2.4 mm, 72 (2 608 642 531)	X
Voltage 110 V	х

#### **SLIDING MITRE SAW GCM 12 GDL Professional**



LASER	
Technical data	
Part number	0 601 B23
Saw blade diameter	305 mm
Mitre setting	52 ° L / 60 ° R
Bevel setting	47 ° L / 47 ° R
Cutting capacity, 0°	104 x 341 mm
Cutting capacity, 45° mitre	104 x 240 mm
Cutting capacity, 45° bevel	51 x 341 mm
Rated input power	2000 W
No-load speed	4.000 rpm
Weight	32.1 kg
Comes complete with	670
1 x circular saw blade, Expert for Woo 305 x 30 x 2.4 mm, 72 (2 608 642 531	
Collet (spare part number 1 609 B02	585) x
Insert plate (1 609 B02 375)	Х
Internal hexagon (1 609 B00 256)	Х
Voltage 240 V	Х

### **SLIDING MITRE SAW, COMBINATION SAW, TABLE SAWS**

#### **SLIDING MITRE SAW GCM 12 GDL Professional**



Technical data	0.004.000
Part number	0 601 B23
Saw blade diameter	305 mm
Mitre setting	52 ° L / 60 ° R
Bevel setting	47 ° L / 47 ° R
Cutting capacity, 0°	104 x 341 mm
Cutting capacity, 45° mitre	104 x 240 mm
Cutting capacity, 45° bevel	51 x 341 mm
Rated input power	1500 W
No-load speed	4.000 rpm
Weight	32.1 kg
Comes complete with	660
1 x circular saw blade, Expert for Wood, 305 x 30 x 2.4 mm, 72 (2 608 642 531)	х
Collet (spare part number 1 609 B02 585)	х
Insert plate (1 609 B02 375)	x
Internal hexagon (1 609 B00 256)	х
Voltage 110 V	x

#### **COMBINATION SAW GTM 12 JL Professional**



LASER	
Technical data	
Part number	0 601 B15
Saw blade diameter	305 mm
Saw blade bore diameter	30 mm
Mitre setting	48 ° L / 48 ° R
Bevel setting	47 ° L / 2 ° R
Cutting capacity, 0°	95 x 150 mm
Cutting capacity, 45° mitre	95 x 90 mm
Rated input power	1800 W
No-load speed	3.800 rpm
Weight	21.0 kg
Comes complete with	071
1 x circular saw blade, Optiline Wood, 305 x 30 x 2.5 mm, 40 (2 608 640 440)	х
Push stick (1 619 P04 042)	x
Voltage 240 V	х

#### **TABLE SAW** GTS 18V-216 Professional



Technical data	0 601 B44	
Comes complete with	000	
Body only	х	
1 x cordless saw blade, Standard for Wood, 216 x 30 x 2.0 mm, 24 (2 608 837 724)	х	
Blade guard (1 609 B04 542)	х	
Cardboard box	x	
Mitre gauge (1 609 B04 510)	х	
Push stick (1 609 B06 410)	х	
Rip fence (1 609 B04 590)	x	

#### **TABLE SAW** GTS 10 J Professional



LOCK INSULATION		
Technical data		
Part number	0 601 B30	
Saw blade diameter	254 mm	
Saw blade bore diameter	30 mm	
Incline setting	47 ° L / 2 ° R	
Table size	642 x 634 mm	
Weight	27.0 kg	
No-load speed	3650 rpm	
Comes complete with	560	570
1 x circular saw blade, Optiline Wood, 254 x 2.8/1.8 x 30 mm, 24 (2 608 838 412)	х	х
Angle guide (2 610 015 507)	х	Х
Dust extraction adapter (2 610 015 509)	х	х
Parallel guide (2 610 016 853)	x	Х
Push stick (2 610 015 022)	х	х
Voltage 110 V	х	-
Voltage 240 V	-	X

### **TABLE SAWS, TABLE SAW STAND**

#### **TABLE SAW** GTS 10 XC Professional



SPEED			
Technical data			
Part number	0 601 B30		
Saw blade diameter	254 mm		
Saw blade bore diameter	30 mm		
Incline setting	47 ° L / 1 ° R		
Table size	640 x 705 mm		
Weight	35.0 kg		
No-load speed	3,200 rpm		
Comes complete with	460	470	
1 x circular saw blade, Optiline Wood, 254 x 2.8/1.8 x 30 mm, 24 (2 608 838 412)	х	х	
Angle guide (2 610 015 508)	х	х	
Dust extraction adapter (2 610 015 509)	х	х	
Parallel guide (2 610 016 851)	х	х	
Push stick (2 610 015 022)	Х	х	
Storage for additional saw blade	х	х	
Voltage 110 V	х	-	
Voltage 240 V	-	х	

#### **TABLE SAW** GTS 635-216 Professional



Technical data	
Part number	0 601 B42
Saw blade diameter	216 mm
Saw blade bore diameter	30 mm
Incline setting	45 ° L / 0 ° R
Table size	500 x 658 mm
Weight	28 kg
No-load speed	5500 rpm
Comes complete with	071
1 x circular saw blade, Optiline Wood, 216 x 30 x 1.6 mm, 22 (2 608 838 410)	х
Cardboard box	х
Saw stand GTA 560 Professional (0 601 B22 700)	х
Voltage 240 V	X

#### **TABLE SAW** GTS 635-216 Professional



Technical data	
Part number	0 601 B42
Saw blade diameter	216 mm
Saw blade bore diameter	30 mm
Incline setting	45 ° L / 0 ° R
Table size	500 x 658 mm
Weight	22 kg
No-load speed	5500 rpm
Comes complete with	070
1 x circular saw blade, Optiline Wood, 216 x 30 x 1.6 mm, 22 (2 608 838 410)	Х
Cardboard box	х
Voltage 240 V	х

#### **TABLE SAW STAND GTA 600 Professional**



	-	
Technical data		
Part number	0 601 B22	
Length of work bench	520 mm	
Height of work bench	602 mm	
Suitable for	GTS 10 J/GTS 1031 only	
Weight with/without accessories	6,3 kg	
Comes complete with	001	
=	=	

### **TABLE SAW STANDS, SAW STAND FOR MITRE AND COMBINATION SAWS**

#### **TABLE SAW STAND GTA 6000 Professional**



	•
Technical data	
Part number	0 601 B24
Length of work bench	750 mm
Height of work bench	602 mm
Suitable for	GTS 10 XC only
Comes complete with	100
-	-

#### **TABLE SAW STAND GTA 60 W Professional**



Technical data	
Part number	0 601 B12
Length of work bench	1,220 mm
Height of work bench	622 mm
Suitable for	GTS 10, GTS 10 XC, GTS 10 J Professional
Comes complete with	000
-	=

#### **TABLE SAW STAND GTA 560 Professional**



recillicat data	
Part number	0 601 B22
Length of work bench	682 mm
Height of work bench	564 mm
Suitable for	GTS 635-216 only
Weight with/without accessories	6,0 / 6,0 kg
Comes complete with	700
Cardboard box	X

#### **SAW STAND FOR MITRE AND COMBINATION SAWS GTA 2600 Professional**



Part number	0 601 B12
Length of work bench	2,600 mm
Length of work bench with extension	2,600 mm
Height of work bench	947 mm
Weight with/without accessories	19,6 kg
Comes complete with	300
-	-

#### SAW STANDS FOR MITRE AND COMBINATION SAWS, COLD CIRCULAR SAW

#### **SAW STAND FOR MITRE AND COMBINATION SAWS** GTA 3800 Professional



	•
Technical data	
Part number	0 601 B24
Length of work bench	1,578 mm
Length of work bench with extension	3,877 mm
Height of work bench	824 mm
Weight with/without accessories	22,3 / 18,9 kg
Comes complete with	000
Machine holder (2 610 948 622)	х
Spanner (1 609 B01 937)	x
Workpiece supports with roller and length stop (1 609 B01 850)	х

**SAW STAND FOR MITRE AND COMBINATION SAWS** GTA 2500 W Professional



Technical data	
Part number	0 601 B12
Length of work bench	1,044 mm
Length of work bench with extension	2,504 mm
Height of work bench	947 mm
Weight with/without accessories	34,8 kg
Comes complete with	100
Machine holder (2 610 948 622)	х


#### **COLD CIRCULAR SAW** GCD 12 JL Professional



SOFT START			
Technical data			
Part number	0 601 B28		
No-load speed	1,500 rpm		
Cutting capacity at rectangle 0°	158 x 80 mm		
Cutting capacity at rectangle 45° mitre	85 x 85 mm		
Cutting capacity at square 0°	100 x 100 mm		
Cutting capacity at square 45° mitre	85 x 85 mm		
Cutting capacity at L-profile 0°	110 x 110 mm		
Cutting capacity at L-profile 45° mitre	85 x 85 mm		
Weight	20.0 kg		
Comes complete with	060	070	
1 x circular saw blade, Expert for steel,	х	х	
305 x 25.4 x 2.6 mm, 60 (2 608 643 060)			
	х	-	
305 x 25.4 x 2.6 mm, 60 (2 608 643 060)	x -	- x	
305 x 25.4 x 2.6 mm, 60 (2 608 643 060) Voltage 110 V	x -	- x	
305 x 25.4 x 2.6 mm, 60 (2 608 643 060) Voltage 110 V	x -	- x	
305 x 25.4 x 2.6 mm, 60 (2 608 643 060) Voltage 110 V	x -	- x	
305 x 25.4 x 2.6 mm, 60 (2 608 643 060) Voltage 110 V	x -	- x	
305 x 25.4 x 2.6 mm, 60 (2 608 643 060) Voltage 110 V	x -	- x	
305 x 25.4 x 2.6 mm, 60 (2 608 643 060) Voltage 110 V	x -	- x	
305 x 25.4 x 2.6 mm, 60 (2 608 643 060) Voltage 110 V	x -	- x	

# **NOTES**













# ANGLE GRINDERS AND METAL-WORKING

Working with metal requires durable tools. Bosch Professional has developed a line of grinders with the versatility and strength that meets the needs of tradesmen and users working in the metal industry.

#### **Summary of contents**

176	X-Lock Page
179	Large angle grinders
179	System accessory for large angle grinders
180	Cordless angle grinders
181	Small angle grinders
187	System accessories for small angle grinders
190	Cordless straight grinders
191	Straight grinders
191	Polisher



# **JUST ONE CLICK.**

The ultimate changing system for grinders.





World's-First by Bosch Professional the innovative system to change angle grinder accessories with just one click.

#### X-TRA REVOLUTIONARY

#### ► CONVENIENT:

Easy change of grinder accessories without any losable parts or additional mounting equipment - up to 5 times faster compared to conventional changing solutions.

#### ► COMPREHENSIVE:

We offer a huge range of grinders and accessories to cope with all kinds of tasks,

#### ► RELIABLE:

Directional accessories like diamond discs can't be incorrectly mounted thanks to the innovative X-LOCK System. This leads to better working results.

# **ANGLE GRINDERS AND METALWORKING**



### **LARGE ANGLE GRINDERS**

Bosch power tools for metalworking stand for maximum power – even in the toughest applications such as surface finishing or cutting a wide variety of materials.

#### LARGE ANGLE GRINDER **GWS 22-230 H Professional**



PROTECTION GUARD PROTECTION Switch	
Technical data	
Part number	0 601 882
Rated input power	2,200 W
No-load speed	6.500 rpm
Disc diameter	230 mm
Grinding spindle thread	M14
Switch	Lockable Switch
Weight	5.2 kg
Comes complete with	L63
Auxiliary handle (1 602 025 022)	х
Backing flange (1 605 703 099)	х
Locking nut (1 603 340 040)	х
Protective guard (2 605 510 298)	х
Two-hole spanner (1 607 950 048)	х
Voltage 110 V	X

#### **LARGE ANGLE GRINDER GWS 22-230 LVI Professional**



VIBRATION CONTROL PROtection Switch			CONTROL
Technical data			
Part number	0 601 891		
Rated input power	2200 W		
No-load speed	6.600 rpm		
Disc diameter	230 mm		
Grinding spindle thread	M14		
Switch	PROtection Swi	tch	
Weight	5.4 kg		
Comes complete with	C60	C70	
Backing flange (1 605 703 099)	х	x	
Locking nut (1 603 340 040)	X	x	
Quick adjustment protective guard (2 605 510 281)	Х	х	
Two-hole spanner (1 607 950 048)	х	x	
Vibration Control auxiliary handle (2 602 025 181)	х	х	
Voltage 110 V	х	-	
Voltage 240 V	-	x	

# **ANGLE GRINDERS AND METALWORKING**

#### LARGE ANGLE GRINDERS, SYSTEM ACCESSORY FOR LARGE ANGLE GRINDERS

Voltage

Weight

(2)

Comes complete with

#### **LARGE ANGLE GRINDER GWS 22-230 P Professional**



Technical data		
Part number	0 601 8C1	
Rated input power	2,200 W	
No-load speed	6.500 rpm	
Disc diameter	230 mm	
Grinding spindle thread	M14	
Switch	PROtection Switch	
Auxiliary Handle	Anti-vibration	
Frequency	50 - 60 Hz	
Voltage	220 - 240 V	
Weight	5.4 kg	
Comes complete with	170	
Anti-vibration auxiliary handle	Х	
Carton	Х	

#### **LARGE ANGLE GRINDER GWS 20-230 P Professional**



Carton	x	

220 - 240 V

5.4 kg

... 171

#### **LARGE ANGLE GRINDER GWS 24-230 LVI Professional**



VIBRATION CONTROL			KICKBACK CONTROL
Technical data			
Part number	0 601 893		
Rated input power	2,400 W		
No-load speed	6.500 rpm	6.500 rpm	
Disc diameter	230 mm		
Grinding spindle thread	M14		
Switch	PROtection Sw	PROtection Switch	
Weight	5.5 kg		
Comes complete with	H64	H74	
Backing flange (1 605 703 099)	х	х	
Quick adjustment protective guard (2 605 510 281)	х	х	
SDS quick-locking nut (1 603 340 031)	х	х	
Two-hole spanner (1 607 950 048)	х	х	
Vibration Control auxiliary handle (2 602 025 181)	х	х	
Voltage 110 V	x	-	
Voltage 240 V	-	х	

#### SYSTEM ACCESSORY FOR LARGE ANGLE GRINDERS GDE 230 FC-S Professional



# **ANGLE GRINDERS AND METALWORKING**



### **SMALL ANGLE GRINDERS**

Small angle grinders from Bosch impress with their power and handling especially for continuous use. Restart protection and KickBack Control ensure safety.

#### **CORDLESS ANGLE GRINDER GWS 12V-76 Professional**



STSTEM		
Technical data		
Part number	0 601 9F2	
Battery voltage	12 V	
No-load speed	19.500 rpm	
Grinding/cutting disc, diameter	76 mm	
Bore size, diameter	10.0 mm	
Grinding spindle thread	M5	
Weight excl. battery	0.5 kg	
Comes complete with	000	003
Body only	X	x
1 x carbide cutting disc, Carbide Multiwheel, 76 x 10 mm (2 608 623 011)	Х	x
1/2 L-BOXX inlay for charger and battery	=	x
1/2 L-BOXX inlay for GWS 12V-76 (1 600 A00 F0F)	Х	х
2 x inox cutting disc, Expert for Inox, 76 x 10 mm (available separately as set of 5: 2 608 601 520)	x	х
Cardboard box	х	-
L-BOXX 102 (1 600 A01 2FZ)	=	х
Protective guard (2 608 000 632)	Х	х

#### **CORDLESS ANGLE GRINDER GWS 18-125 V-LI Professional**



min-/rpm		
Technical data		
Part number	0 601 93A	
Battery voltage	18 V	
No-load speed	11.000 rpm	
Grinding/cutting disc, diameter	125 mm	
Comes complete with	307	308
Body only	X	x
1/1 L-BOXX inlay for tool and charger (1 600 A00 2WH)	-	х
Auxiliary handle (1 602 025 024)	х	x
Backing flange (spare part number 2 605 703 014)	-	х
Cardboard box	х	-
L-BOXX 136 (1 600 A01 2G0)	-	х
Locking nut (1 603 340 040)	=	x
Protective guard (1 619 P06 548)	х	x
Two-hole spanner (1 607 950 043)	=	x
Two-hole spanner (spare part number 1 607 950 060)	-	х

#### **CORDLESS ANGLE GRINDERS, SMALL ANGLE GRINDERS**

#### **CORDLESS ANGLE GRINDER GWS 18V-10 Professional**



#### **CORDLESS ANGLE GRINDER GWS 18V-10 Professional**



#### **SMALL ANGLE GRINDER GWS 18V-7 Professional**



#### **SMALL ANGLE GRINDER GWS 18V-7 Professional**



#### **SMALL ANGLE GRINDERS**

#### **SMALL ANGLE GRINDER GWS 18V-7 Professional**



#### **SMALL ANGLE GRINDER GWS 18V-10 SC Professional**



#### **SMALL ANGLE GRINDER GWS 18V-10 SC Professional**



#### **SMALL ANGLE GRINDER GWS 18V-10 PC Professional**



#### **SMALL ANGLE GRINDERS**

#### **SMALL ANGLE GRINDER GWS 18V-10 PSC Professional**



#### **SMALL ANGLE GRINDER GWS 18V-15 C Professional**



#### **SMALL ANGLE GRINDER GWS 18V-15 SC Professional**



#### **SMALL ANGLE GRINDER GWS 7-115 Professional**



#### **SMALL ANGLE GRINDERS**

#### **SMALL ANGLE GRINDER GWS 9-115 S Professional**



WARIABLE SPEED	
Technical data	
Part number	0 601 396
Rated input power	900 W
No-load speed	2.800 - 11.000 rpm
Disc diameter	115 mm
Grinding spindle thread	M14
Switch	Lockable Switch
Weight	1.9 kg
Comes complete with	161
Auxiliary handle	X
Backing flange	X
Cardboard box	X
Locking nut	X
Protective guard	X
Two-hole spanners	X
Voltage 110 V	X

#### **SMALL ANGLE GRINDER GWS 9-115 S Professional**



Technical data	
Part number	0 601 396
Rated input power	900 W
No-load speed	2.800 - 11.000 rpm
Disc diameter	115 mm
Grinding spindle thread	M14
Switch	Lockable Switch
Weight	1.9 kg
Comes complete with	171
Auxiliary handle	х
Backing flange	х
Cardboard box	х
Locking nut	х
Protective guard	х
Two-hole spanners	х
Voltage 240 V	х

#### **SMALL ANGLE GRINDER GWS 11-125 Professional**





Technical data Part number	0 601 79D	
Rated input power	1100 W	
No-load speed	11.500 rpm	
Disc diameter	125 mm	
Grinding spindle thread	M14	
Switch	Lockable Switch	1
Weight	2.2 kg	
Comes complete with	060	070
Auxiliary handle	х	x
Backing flange (spare part number 2 605 703 014)	х	х
Locking nut (1 603 340 040)	х	х
Protective guard (1 605 510 365)	х	х
Two-hole spanner (1 607 950 043)	х	x
Voltage 110 V	х	-
Voltage 240 V	-	x

#### **SMALL ANGLE GRINDER GWS 11-125P Professional**



PROtection Switch DIRECT COOLING		
Technical data		
Part number	0 601 792	
Rated input power	1100 W	
No-load speed	11.500 rpm	
Disc diameter	125 mm	
Grinding spindle thread	M14	
Switch	PROtection Switch	
Weight	2.3 kg	
Comes complete with	260	270
Auxiliary handle (1 602 025 024)	х	x
Backing flange (spare part number 2 605 703 014)	Х	х
Locking nut (1 603 340 040)	х	х
Protective guard (1 605 510 365)	х	x
Two-hole spanner (1 607 950 043)	х	x
Voltage 110 V	х	-
Voltage 240 V	-	x

#### **SMALL ANGLE GRINDERS**

#### **SMALL ANGLE GRINDER** GWS 12-125 CI Professional



#### **SMALL ANGLE GRINDER GWS 13-125 CI Professional**



#### **SMALL ANGLE GRINDER GWX 18V-7 Professional**



#### **SMALL ANGLE GRINDER GWX 18V-10 Professional**



#### **SMALL ANGLE GRINDERS**

#### **SMALL ANGLE GRINDER GWX 18V-10 SC Professional**



#### **SMALL ANGLE GRINDER GWX 18V-10 PC Professional**



#### **SMALL ANGLE GRINDER GWX 18V-10 PSC Professional**



#### **SMALL ANGLE GRINDER GWX 18V-15 SC Professional**



#### **SMALL ANGLE GRINDERS, SYSTEM ACCESSORIES FOR SMALL ANGLE GRINDERS**

**SMALL ANGLE GRINDER GWX 750-115 Professional** 



Technical data	_	
Part number	0 601 7C9	
Rated input power	750 W	
No-load speed	11.000 rpm	
Disc diameter	115 mm	
Switch	Lockable Swit	tch
Weight	2 kg	
Comes complete with	060	070
Auxiliary handle (1 602 025 024)	х	х
Cardboard box	х	x
Protective guard (2 608 000 677)	х	х
Voltage 110 V	X	-
Voltage 240 V	-	x

**SMALL ANGLE GRINDER GWX 9-115 S Professional** 



LOCK			
Technical data			
Part number	0 601 7B1		
Rated input power	900 W		
No-load speed	2.800 - 11.00	2.800 - 11.000 rpm	
Disc diameter	115 mm		
Switch	Lockable Swi	ch	
Weight	2.1 kg		
Comes complete with	060	070	
Auxiliary handle (spare part number 2 602 025 067)	x	х	
Cardboard box	х	Х	
Protective guard (2 608 000 677)	х	x	

#### **SYSTEM ACCESSORY FOR SMALL ANGLE GRINDERS GDE 125 EA-S Professional**



Technical data	
Part number	1 600 A00
Suiable for cutting disc diameter	125 mm
Maximum cutting depth	25 mm
Guard-type: Screwed guard	Ø125 mm
Cutting depth adjustment	Yes
Rotating hose connection	Yes
Suitable for right and left handers	Yes
Compatible with	GWS 600 - GWS 880; GWS 6-125; GWS 7-125; GWS 18V-125 LI
Weight	300 g
Comes complete with	3DH
-	-

#### SYSTEM ACCESSORY FOR **SMALL ANGLE GRINDERS GDE 125 EA-T Professional**



#### SYSTEM ACCESSORY FOR SMALL ANGLE GRINDERS

SYSTEM ACCESSORY FOR SMALL ANGLE GRINDERS GDE 115/125 FC-T Professional





#### **STRAIGHT GRINDERS AND POLISHERS**

The straight grinders from Bosch deliver precise results and are versatile even in hard-to-reach areas.



#### **GGS 8 CE Professional**

(see page 191)

- ▶ 750 W motor with soft start facilitates fast work progress
- ▶ High torque and handy design ideal for use on surfaces with flap wheels, brushes, and other accessories
- ▶ Increased user protection due to KickBack Control feature

#### **CORDLESS STRAIGHT GRINDERS**

#### **CORDLESS STRAIGHT GRINDER GGS 18 V-LI Professional**



#### **CORDLESS STRAIGHT GRINDER** GGS 18V-10 SLC Professional



#### **CORDLESS STRAIGHT GRINDER** GGS 18V-23 LC Professional



#### **CORDLESS STRAIGHT GRINDER GGS 18V-23 PLC Professional**



#### STRAIGHT GRINDERS, POLISHER

#### **STRAIGHT GRINDER GGS 28 C Professional**



#### STRAIGHT GRINDER **GGS 28 LC Professional**



#### **STRAIGHT GRINDER GGS 8 CE Professional**



#### **POLISHER GPO 14 CE Professional**

ATT.





### SHEARS, NIBBLERS AND CUTTING GRINDERS

Metalworking from Bosch: Powerful and handy shears for cutting metal plates, for example, as well as for curved cuts.

#### **CORDLESS NIBBLER GNA 18V-16 Professional**



RESTART PROTECTION STORY OF THE PROTECTION STORY OF TH	
18V SYSTEM	
Technical data	
Part number	0 601 529
Battery voltage	18 V
Cutting capacity in steel (400 N/mm²), max.	1.6 mm
Cutting capacity in steel (600 N/mm²), max.	1 mm
Cutting capacity in steel (800 N/mm²), max.	0.7 mm
Cutting capacity in aluminium (200 N/mm²), max.	2.0 mm
No-load stroke rate	1,400 spm
Weight excl. battery	1.5 kg
Comes complete with	500
Body only	x
Cardboard box	x

#### **CORDLESS SHEAR GUS 12V-300 Professional**



12V SYSTEM AUTOSMARP	4.1
Technical data	
Part number	0 601 9B2
Battery voltage	12 V
No-load stroke rate	700 spm
Comes complete with	901
Body only	X
1/2 L-BOXX inlay for tool (1 600 A00 2W3)	Х
Cardboard box	X

#### **CORDLESS SHEAR**

#### **CORDLESS SHEAR GSC 18V-16 Professional**



SYSTEM (400N/mm)	
Technical data	
Part number	0 601 926
Battery voltage	18 V
Cutting capacity in steel (400 N/mm²), max	k. 1.6 mm
Cutting capacity in steel (600 N/mm²), max	k. 1.2 mm
Cutting capacity in steel (800 N/mm²), max	k. 0.7 mm
Cutting capacity in aluminium (200 N/mm²), max.	2.2 mm
No-load stroke rate	3,400 spm
Weight excl. battery	1.5 kg
Comes complete with	200
Body only	х
Cardboard box	х

#### **CORDLESS SHEAR GSC 12V-13 Professional**



Technical data	
Part number	0 601 926
Cutting capacity in steel (400 N/mm²), max.	1.3 mm
Cutting capacity in steel (600 N/mm²), max.	0.8 mm
Cutting capacity in steel (800 N/mm²), max.	0.6 mm
Cutting capacity in aluminium (200 N/mm²), max.	2.0 mm
Comes complete with	105

Comes complete with	105
Body only	x
1/2 L-BOXX inlay for tool (1 600 A00 2VD)	x
Cardboard box	х
Hex key	x





## DUST EXTRACTORS, GLUE GUNS AND HEAT GUNS

Bosch Professional knows how important a clean job site is for health and safety. That's why our dust extractors keep them that way and with our glue guns and heat guns, we offer unequalled precision.

#### **Summary of contents**

196	Cordless dust extractors
197	Wet/dry dust extractors
198	Heat guns
199	Cordless blower

## **DUST EXTRACTORS, GLUE GUNS AND HEAT GUNS**

#### **CORDLESS DUST EXTRACTORS**

#### **CORDLESS DUST EXTRACTOR GAS 12V Professional**



12V SYSTEM		
Technical data		
Part number	0 601 9E3	
Battery voltage	12 V	
Container volume	0.35 l	
Filter surface area	408 cm <sup>2</sup>	
Max. vacuum pressure (turbine)	45 mbar	
Max. airflow rate (turbine)	15.0 l/s	
Weight excl. battery	0.7 kg	
Comes complete with	000	
Body only	х	
1 x flat-pleated filter (2 607 432 046)	х	
Cardboard box	x	
Crevice nozzle (spare part number 1 600 A00 2PP)	х	

#### **CORDLESS DUST EXTRACTOR GAS 18V-1 Professional**



#### **CORDLESS DUST EXTRACTOR** GAS 18V-10 L Professional



SYSTEM ROTATIONAL AIRFLOW	
Technical data Part number	0.601.906
Battery voltage	18 V
Filter surface area	2.375 cm <sup>2</sup>
Max. vacuum pressure (turbine)	115 mbar
Max. airflow rate (turbine)	34.0 l/s
Weight excl. battery	4.7 kg
Comes complete with	302
Body only	х
1 x 1.6 m hose (2 608 000 658)	x
1 x crevice nozzle, 250 mm (2 608 000 661)	x
1 x elbow pipe (2 608 000 659)	x
1 x flat-pleated filter (2 608 000 663)	х
1 x floor nozzle (2 608 000 707)	х
1 x power tool adapter (2 608 000 708)	х
1 x shoulder strap (2 608 000 706)	х
3-piece suction pipe set (2 608 000 660)	X
4-piece casters set (2 608 000 705)	х
Cardboard box	X

#### **WET/DRY DUST EXTRACTOR** GAS 25 L SFC Professional

Floor nozzle



BANK-GUTMANTC PETER CLEARNOR		
Technical data		
Part number	0 601 979	
Max. input power	1,200 W	
Max. vacuum pressure (turbine)	248 mbar	
Max. airflow rate (turbine)	61 l/s	
Dust class of wet/dry extractor	L	
Container volume, gross	25 l	
Container volume, net	20 l	
Container volume, net, water	16 l	
Dust bag volume, net	9 l	
Filter surface area	4,300 cm <sup>2</sup>	
Weight	12.7 kg	
Comes complete with	141	142
1 x polyester filter (2 607 432 015)	X	X
2 x dust extraction pipe length 0.5 m, diameter 35 mm (2 607 000 162)	x	х
3 m hose, 35 mm diameter (2 609 390 392)	X	х
Coarse dirt nozzle, 35 mm diameter (2 607 000 170)	х	х
Crevice nozzle, 35 mm diameter (2 607 000 165)	х	х
Floor nozzle set, 35 mm diameter (1 609 390 478)	Х	х
Paper dust bag (2 605 411 167)	X	х
Suction regulator control (2 607 000 164)	Х	х
Voltage 110 V	X	-
Voltage 110 V Voltage 240 V	x -	- x

## **DUST EXTRACTORS, GLUE GUNS AND HEAT GUNS**

#### **WET/DRY DUST EXTRACTORS**

#### **WET/DRY DUST EXTRACTOR GAS 35 L SFC+ Professional**





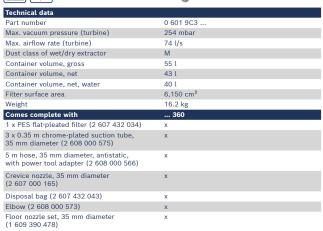
AFC

Voltage 240 V

REMA-ACCOMENTS: PILITE CLEANING PLUS	
Technical data	
Part number	0 601 9C3
Max. vacuum pressure (turbine)	254 mbar
Max. airflow rate (turbine)	74 l/s
Dust class of wet/dry extractor	L
Container volume, gross	35 L
Container volume, net	23 l
Container volume, net, water	19.2 l
Filter surface area	6,150 cm <sup>2</sup>
Weight	11.6 kg
Comes complete with	060
1 x cellulose flat-pleated filter (2 607 432 033)	x
3 m hose, 35 mm diameter, with power tool adapter (2 608 000 569)	х
3 x 0.35 m chrome-plated suction tube, 35 mm diameter (2 608 000 575)	Х
Crevice nozzle, 35 mm diameter (2 607 000 165)	х
Disposal bag (2 607 432 043)	x
Elbow (2 608 000 573)	x
Floor nozzle set, 35 mm diameter (1 609 390 478)	X
SFC+ module	x
Voltage 240 V	Y

#### WET/DRY DUST EXTRACTOR **GAS 55 M AFC Professional**





#### **WET/DRY DUST EXTRACTOR GAS 35 M AFC Professional**



Technical data Part number 0 601 9C3  Max. vacuum pressure (turbine) 254 mbar  Max. airflow rate (turbine) 74 l/s  Dust class of wet/dry extractor M  Container volume, gross 35 l  Container volume, net 23 l  Container volume, net, water 19.2 l	
Max. vacuum pressure (turbine)  Max. airflow rate (turbine)  Dust class of wet/dry extractor  Container volume, gross  Container volume, net  Container volume, net, water  M  23 l  Container volume, net, water	
Max. airflow rate (turbine)         74 l/s           Dust class of wet/dry extractor         M           Container volume, gross         35 l           Container volume, net         23 l           Container volume, net, water         19.2 l	
Dust class of wet/dry extractor         M           Container volume, gross         35 l           Container volume, net         23 l           Container volume, net, water         19.2 l	
Container volume, gross         35 l           Container volume, net         23 l           Container volume, net, water         19.2 l	
Container volume, net 23 l Container volume, net, water 19.2 l	
Container volume, net, water 19.2 l	
Filter surface area 6,150 cm <sup>2</sup>	
Weight 12.4 kg	
Comes complete with 160 170	
1 x PES flat-pleated filter (2 607 432 034) x x	
3 x 0.35 m chrome-plated suction tube, x x x 35 mm diameter (2 608 000 575)	
5 m hose, 35 mm diameter, antistatic, x x with power tool adapter (2 608 000 566)	
Crevice nozzle, 35 mm diameter x x	
(2 607 000 165)	
(2 607 000 165)	
(2 607 000 165) Disposal bag (2 607 432 043) x x	
(2 607 000 165)  Disposal bag (2 607 432 043) x x  Elbow (2 608 000 573) x x  Floor nozzle set, 35 mm diameter x x	

#### **WET/DRY DUST EXTRACTOR GAS 35 H AFC Professional**



CERTIFICATION PLTES CLEANING	•	
Technical data		
Part number	0 601 9C3	
Max. vacuum pressure (turbine)	254 mbar	
Max. airflow rate (turbine)	74 l/s	
Dust class of wet/dry extractor	Н	
Container volume, gross	35 l	
Container volume, net	23 l	
Container volume, net, water	19.2 l	
Filter surface area	5,000 cm <sup>2</sup>	
Weight	12.4 kg	
Comes complete with	660	670
1 x flat-pleated filter H-class (HEPA), PTFE (2 607 432 052)	х	х
1 x PE disposable bag (available separately as set of 10: 2 607 432 051)	х	х
1 x safety filter bag (available separately as set of 5: 2 607 432 050)	х	х
3 x 0.35 m chrome-plated suction tube, 35 mm diameter (2 608 000 575)	х	х
5 m hose, 35 mm diameter, antistatic, with power tool adapter (2 608 000 566)	х	х
Crevice nozzle, 35 mm diameter (2 607 000 165)	х	Х
Elbow (2 608 000 573)	х	x
Floor nozzle set, 35 mm diameter (1 609 390 478)	х	х
Voltage 110 V	х	
Voltage 240 V		X

## **DUST EXTRACTORS, GLUE GUNS AND HEAT GUNS**

#### WET/DRY DUST EXTRACTORS, HEAT GUN

#### **HEAT GUN** GHG 23-66 Professional



TEMPERATURE ARRIVE RANGE	ı
Technical data	
Part number	0 601 2A6
Rated input power	2,300 W
Working temperature	50 - 650 °C
Airflow	150 – 500 l/min
Weight	0.7 kg
Comes complete with	370
Carrying case	X
Glass protection nozzle 75 mm (1 609 390 452)	x
Surface nozzle 50 mm (1 609 201 795)	x
Voltage 240 V	x

#### **HEAT GUN GHG 23-66 Professional**




## **CORDLESS BLOWER**



## **NOTES**













Your comfort comes first. Thoughtful on-site solutions improve the quality of your work-life with good lighting, great sound, and heated workwear.

#### **Summary of contents**

202	Cordless lights
204	Cordless Radios
206	Heated work wear

#### **CORDLESS LIGHTS**

#### **CORDLESS LIGHT GLI 12V-80 Professional**



0 601 437	
12 V	
590 mins/Ah	
0.14 kg	
80 lumen	
V00	
х	
	12 V 590 mins/Ah 0.14 kg 80 lumen V00

#### **CORDLESS LIGHT GLI 12V-300 Professional**



#### **CORDLESS LIGHT GLI 12V-330 Professional**



12V SYSTEM WORK LIGHT	
Technical data	
Part number	0 601 4A0
Battery voltage	12 V
Max. operating time 12 V	180 mins/Ah
Weight excl. battery	0.3 kg
Luminous flux	330 lumen
Comes complete with	000
Body only	X
Cardboard box	X

#### **CORDLESS LIGHT GLI 18V-300 Professional**

10V



0 601 4A1	
14,4-18 V	
250 mins/Ah	
300 mins/Ah	
0.3 kg	
300 lumen	
100	
х	
	14,4–18 V 250 mins/Ah 300 mins/Ah 0.3 kg 300 lumen 100

#### **CORDLESS LIGHTS**

#### **CORDLESS LIGHT** GLI 18V-1200 C Professional



SYSTEM LUMEN		
Technical data		
Part number	0 601 446	
Battery voltage	14,4-18 V	
Max. operating time 18 V	130 mins/Ah	
Weight excl. battery	1.4 kg	
Luminous flux	1200 lumen	
Comes complete with	700	
Body only	х	
Cardboard box	x	

#### **CORDLESS LIGHT** GLI 18V-1900 Professional



#### **CORDLESS LIGHT** GLI 18V-2200 C Professional



JIJIEM LOWEN		
Technical data		
Part number	0 601 446	
Battery voltage	14,4-18 V	
Max. operating time 14.4 V	80 mins/Ah	
Max. operating time 18 V	100 mins/Ah	
Weight excl. battery	1.9 kg	
Luminous flux	2200 lumen	
Comes complete with	501	
Body only	х	
Cardboard box	x	

#### **CORDLESS LIGHT** GLI 18V-4000 C Professional



**CORDLESS LIGHTS, RADIOS** 

#### **CORDLESS LIGHT** GLI 18V-10000 C Professional



18V 10000 SYSTEM LUMEN	
Technical data	
Part number	0 601 446
Battery voltage	18 V
Max. operating time 18 V	12.5 mins/Ah
Weight excl. battery	3.9 kg
Luminous flux	10000 lumen
Comes complete with	900
Body only	х
Cardboard box	х

#### **CORDLESS LIGHT GLI VariLED Professional**



#### **CORDLESS RADIO GPB 18V-2 C Professional**



**(\$)** 










USB CHARGER TWS	
Technical data	
Part number	0 601 4A3
Output Wattage	2 x 7.5 W
Sources	FM, Bluetooth, AUX-in
FM Frequency	87.5 - 108 MHz
DAB+ Frequency	- MHz
Radio Presets	8 x FM
USB Charging	1.2 A
IP Protection	IP54
Weight excl. battery	2.32 kg
Comes complete with	070
Cardboard box	х
1 x DC-in power adapter	x
1 x AUX cable	х
1 x 3 V CR2032 lithium button cell battery	Х





Technical data	
Part number	0 601 4A3
Output Wattage	2 x 7.5 W
Sources	FM, DAB+, Bluetooth, AUX-in
FM Frequency	87.5 - 107.9 MHz
DAB+ Frequency	174.928 - 239.200 MHz
Radio Presets	8 x FM, 8 x DAB+
USB Charging	1.2 A
IP Protection	IP54
Weight excl. battery	2.32 kg
Comes complete with	170
Cardboard box	х
1 x DC-in power adapter	Х
1 x AUX cable	X
1 x 3 V CR2032 lithium button cell battery	х

#### **CORDLESS RADIO**











Technical data	
Part number	0 601 4A4
Output Wattage	20 (4 x 5) W
Subwoofer Output Wattage	20 W
Sources	FM, DAB+, Bluetooth, AUX-in
FM Frequency	87.5 - 108 MHz
DAB+ Frequency	174.928 - 239.200 MHz
Radio Presets	4 x FM, 4 x DAB+
USB Charging	2.1 A
Power Outlets	2
IP Protection	IP54
Dimensions	351 x 368 x 341 mm
Weight excl. battery	8.6 kg
Comes complete with	170
Cardboard box	x
1 x AUX cable	х
2 x 1.5 V LR6 battery (AA)	х

#### **HEATED WORK WEAR**

#### **HEATED WORK WEAR** GHJ 12+18V XA Professional



Black

12.0 V

Comes complete with Battery adapter GAA 12V-21 Professional (0 618 800 079)

Available colours

Battery voltage

#### **HEATED WORK WEAR GHV 12+18V XA Professional**




#### **HEATED WORK WEAR** GHH 12+18V XA Professional



Part number	S:	0 618 800 0EP
	M:	0 618 800 0ER
	L:	0 618 800 0ES
	XL:	0 618 800 0ET
	3XL:	0 618 800 0EV
	2XL:	0 618 800 0EU
Fabric blend		fabric: 95% polyester, 5% spandex; : 100% polyester
Available colours	Black	
Battery voltage	12.0 V	
Comes complete with		
Battery adapter GAA 12V-21 Professional (0 618 800 079)	X	

## **NOTES**













# DIGITAL MEASURING TOOLS

Every detail of a construction project should be considered right from the very start. Digital measuring tools by Bosch Professional allow you to measure, align and detect with absolute precision.

#### **Summary of contents**

212	Laser measures
214	Measuring wheels
215	Inclinometers
217	Thermo detectors
218	Detectors
219	Cordless inspection cameras
220	Inspection camera accessories
221	Point lasers
222	Combi lasers
223	Line lasers
228	Optical levels
229	Accessories



## **UPGRADE YOURSELF.**

Connect your smartphone or tablet to the newest generation of Bosch Professional Measuring Tools.





Transfer measuring results to your smart device and easily manage documentation, planning and quotation preparation.

Remotely control your levelling device and avoid unnecessary movement and inaccuracies caused by touching the tool.

#### **DOCUMENTATION:**

Our laser measures and thermo detectors deliver data to your smartphone or tablet, where you can then use the MeasureOn app (for laser measures) or Thermal app (for thermo detectors) to document it. This saves time and makes your work more efficient.

#### **▶ QUOTATION PREPARATION:**

With the MeasureOn app and Thermal app, you can convert your measurements into a PDF document, which you can then send straight off from your smartphone or tablet.

#### ► CONTROL:

Via the Bosch Levelling Remote app, our combi and line lasers can be adjusted quickly and precisely from your smartphone, even from far away.

## **DIGITAL MEASURING TOOLS**



#### **MEASURING TASKS**

The laser measures from Bosch are ideal for every professional user who wants to take exact measurements quickly. Equipped with state-of-the-art laser technology, Bosch measures deliver results with maximum precision and reliability.

#### LASER MEASURE **GLM 40 Professional**







<b>Y</b>	_
Technical data	
Part number	0 601 072
Measurement accuracy, typical	± 1.5 mm* (*plus use-dependent deviation)
Measurement range	0,15 - 40,00 m
Integrated incline measurement	-
Memory capacity (values)	10
Laser diode	635 nm, < 1 mW
Laser class	2
Measurement range	0,15 - 40,00 m
Units of measurement	m/cm, ft/inch
Dust and splash protection	IP 54
Measurement time, typical	< 0.5 s
Comes complete with	900
2 x 1.5 V LR03 battery (AAA)	X
2 x 1.5 V LR03 battery (AAA) Manufacturer's certificate	x x
Manufacturer's certificate	х

#### LASER MEASURE **GLM 50-22 Professional**











Technical data	
Part number	0 601 072
Measurement accuracy, typical	± 1.5 mm* (*plus use-dependent deviation)
Measurement range	0,05 - 50,00 m
Integrated incline measurement	-
Memory capacity (values)	10
Laser diode	635 nm, < 1 mW
Laser class	2
Measurement range	0,05 - 50,00 m
Units of measurement	m/cm/mm/ft/inch/ft-inch
Dust and splash protection	IP 65
Measurement time, typical	< 0.5 s
Comes complete with	S00
2 x 1.5 V LR6 battery (AA)	х
Carrying Strap	х
Protective Bag	X

## **DIGITAL MEASURING TOOLS**

#### **LASER MEASURES**

#### LASER MEASURE **GLM 50-27 C Professional**



Measurement range         0,05 − 50,00 m           Integrated incline measurement         x           Memory capacity (values)         30           Laser diode         635 nm, < 1 mW           Laser class         2           Measurement range         0,05 − 50,00 m           Units of measurement         m/cm/mm/ft/inch/ft-inch           Dust and splash protection         IP 65           Measurement range of incline measurement         0 − 360° (4 x 90°)           Measurement time, typical         < 0.5 s           Comes complete with         T00           2 x 1.5 V LR6 battery (AA)         x           Carrying Strap         x	Part number	0 601 072
Integrated incline measurement	Measurement accuracy, typical	± 1.5 mm* (*plus use-dependent deviation)
Memory capacity (values)     30       Laser diode     635 nm, < 1 mW	Measurement range	0,05 - 50,00 m
Laser diode         635 nm, < 1 mW	Integrated incline measurement	х
Laser class         2           Measurement range         0,05 - 50,00 m           Units of measurement         m/cm/mm/ft/inch/ft-inch           Dust and splash protection         IP 65           Measurement range of incline measurement         0 - 360° (4 x 90°)           Measurement time, typical         < 0.5 s	Memory capacity (values)	30
Measurement range 0,05 – 50,00 m  Units of measurement m/cm/mm/ft/inch/ft-inch  Dust and splash protection IP 65  Measurement range of incline measurement 0 – 360° (4 x 90°)  Measurement time, typical < 0.5 s  Comes complete with T00  2 x 1.5 V LR6 battery (AA) x  Carrying Strap x	Laser diode	635 nm, < 1 mW
Units of measurement m/cm/mm/ft/inch/ft-inch  Dust and splash protection IP 65  Measurement range of incline measurement 0 – 360° (4 x 90°)  Measurement time, typical < 0.5 s  Comes complete with T00  2 x 1.5 V LR6 battery (AA) x  Carrying Strap x	Laser class	2
Dust and splash protection         IP 65           Measurement range of incline measurement         0 - 360° (4 x 90°)           Measurement time, typical         < 0.5 s	Measurement range	0,05 - 50,00 m
Measurement range of incline measurement         0 - 360° (4 x 90°)           Measurement time, typical         < 0.5 s	Units of measurement	m/cm/mm/ft/inch/ft-inch
Measurement time, typical       < 0.5 s	Dust and splash protection	IP 65
Comes complete with         T00           2 x 1.5 V LR6 battery (AA)         x           Carrying Strap         x	Measurement range of incline measurement	0 - 360° (4 x 90°)
2 x 1.5 V LR6 battery (AA) x Carrying Strap x	Measurement time, typical	< 0.5 s
Carrying Strap x	Comes complete with	T00
, ,	2 x 1.5 V LR6 battery (AA)	х
Protective Bag x	Carrying Strap	х
	Protective Bag	x

#### LASER MEASURE GLM 50-27 CG Professional + Li-Ion adapter



#### LASER MEASURE **GLM 50-27 CG Professional**



Technical data	
Part number	0 601 072
Measurement accuracy, typical	± 1.5 mm* (*plus use-dependent deviation)
Measurement range	0,05 - 50,00 m
Integrated incline measurement	X
Memory capacity (values)	30
Laser diode	505 nm, < 1 mW
Laser class	2
Measurement range	0,05 - 50,00 m
Units of measurement	m/cm/mm/ft/inch/ft-inch
Dust and splash protection	IP 65
Measurement range of incline measurement	0 – 360° (4 x 90°)
Measurement time, typical	< 0.5 s
Comes complete with	U00
2 x 1.5 V LR6 battery (AA)	x
Carrying Strap	х
Protective Bag	х

#### LASER MEASURE **GLM 120 C Professional**



Technical data	
Part number	0 601 072
Measurement accuracy, typical	± 1.5 mm* (*plus use-dependent deviation)
Measurement range	0,08 - 120,00 m
Integrated incline measurement	х
Memory capacity (values)	50
Laser diode	635 nm, < 1 mW
Laser class	2
Measurement range	0,08 - 120,00 m
Units of measurement	m/cm/mm/ft/inch/ft-inch
Dust and splash protection	IP 54
Measurement range of incline measurement	0 - 360° (4 x 90°)
Measurement time, typical	< 0.5 s
Comes complete with	F70
Carrying Strap	х
Manufacturer's certificate	x
Micro USB cable	x
Micro USB charger	x
Protective Bag	x

**MEASURING WHEEL** 

**GWM 32 Professional** 

Measurement accuracy


Wheel diameter (circumference)

**ANGLE MEASURER GAM 220 Professional** 









weight, approx.	1.3 Kg
Comes complete with	500
4 x 1.5 V LR6 battery (AA)	х

± 0.1°

+ 0.059

0 - 220°

+ 0.1°

40 cm

#### **MEASURING WHEEL GWM 40 Professional**





**DIGITAL MEASURING TOOLS** 

LASER MEASURE, MEASURING WHEELS, ANGLE MEASURER

9999.9 m

+1 dm/100 m

Aluminium

1.4 kg

318.5 mm (1 m) Telescopic handle



Technical data Max. measured value Measurement accuracy

Wheel diameter (circumference) Handle Material Weight

9999.99 m

Folding

Steel

3.3 kg

+ 5 cm/100 m

389.1 mm (1.22 m)


**ANGLE MEASURER GAM 220 MF Professional** 



















± 0.1°

+ 0.059

0 - 220°

х

± 0.1°

40 cm

... 600

## **DIGITAL MEASURING TOOLS**

#### **ANGLE MEASURERS, INCLINOMETERS**

#### **ANGLE MEASURER GAM 270 MFL Professional**

#### **INCLINOMETER GIM 60 Professional**





#### **INCLINOMETER** GIM 60 L Professional


#### **INCLINOMETER** GIM 120 Professional





## **NOTES**











### **DETECTION TASKS**

Always on the safe side: With the professional detectors from Bosch, you will find magnetic and non-magnetic metals, power cables, wooden substructures or even plastic pipes with maximum reliability and safety.

### **THERMO CAMERA** GTC 400 C Professional









Part number	0 601 083		
Measurement range	-10 °C to +400 °C	-10 °C to +400 °C	
Measuring accuracy of IR	± 3.0 °C* (*plus use-	dependent deviation)	
Resolution	0.1 °C		
Power supply	4 x 1.5 V LR6 (AA) 1 x GBA 12V 1 x GBA 10.8V		
Frame buffer (number of images)	500		
Memory type	Internal memory		
Data transfer	MicroUSB; Wi-Fi		
Weight	0.5 kg		
Thermal sensitivity (NETD)	<50 mK		
Comes complete with	108	171	
1 x battery GBA 12V 2.0Ah (1 600 Z00 02X)	=	Х	
Hand strap	х	х	
L-BOXX 136 (1 600 A01 2G0)	х	х	
L-BOXX inlay accessories	х	х	
L-BOXX inlay for tool	x	Х	
Micro USB cable (2 609 120 670)	х	Х	
Quick charger GAL 12V-40 Professional (1 600 A01 9R4)	=	Х	

### **THERMO CAMERA** GTC 600 C Professional





20 mbacs   water   pass	
Technical data	
Part number	0 601 083
Measurement range	-20 °C to +600 °C
Measuring accuracy of IR	± 2.0 °C* (*plus use-dependent deviation)
Resolution	0.1 °C
Power supply and runtime	GBA 12 V 2.0 Ah 6 hours
Frame buffer (number of images)	600
Data transfer	Wi-Fi; USB-C™
Weight	0.6 kg
Thermal sensitivity (NETD)	<=50 mK
Comes complete with	570
1 x battery GBA 12V 2.0Ah (1 600 Z00 02X)	x
L-BOXX 136 (1 600 A01 2G0)	x
L-BOXX inlay for accessories	x
L-BOXX inlay for tool	x
Quick charger GAL 12V-40 Professional (1 600 A01 9R4)	Х
USB-C™ Cable (1 600 A01 L6H)	x

NEW!

### THERMO DETECTOR, DETECTORS

### THERMO DETECTOR GIS 1000 C Professional



SYSTEM	
Technical data	
Part number	0 601 083
Measurement range	-40 °C +1000 °C
Measuring accuracy of IR	± 1.0 °C* (*plus use-dependent deviation)
Measuring accuracy of relative humidity	± 2 %** (**plus use-dependent deviation)
Optics (Ratio of meas. distance : meas. spot)	50:1
Resolution	0.1 °C
Laser diode	Laser class 2, 635 nm
Frame buffer (number of images)	>200
Memory type	Internal memory
Data transfer	MicroUSB; Bluetooth™ Smart
Weight	0.6 kg
Comes complete with	370
4 x 1.5 V LR6 battery (AA)	X
Cardboard box	X
Carrying bag	X
Micro USB cable (2 609 120 670)	X
Quick-start card	X

### **DETECTOR GMS 120 Professional**



### **DETECTOR D-tect 120 wallscanner Professional**



Technical data			
Part number	0 601 081		
Detectable objects	magnetic metals (e.g. iron); non-magnetic metals (e.g. copper); live cables; non-live cables; water-filled plastic pipes; wooden substructures		s; non-live
Max. detection depth	120 mm		
Additional function	Dual Power (10.8 V/4 x 1.5 V LR6 AA); Centre finder with object direction indicator		
Accuracy	± 10 mm* (*plu	ıs use-dependen	t deviation)
Bosch Radar Technology	yes		
Comes complete with	300	308	370
1 x battery GBA 12V 2.0Ah (1 600 Z00 02X)	-	-	x
4 x 1.5 V LR6 battery (AA)	х	-	-
AA1 alkaline battery adapter (1 608 M00 C1B)	х	=	=
L-BOXX 136 (1 600 A01 2G0)	-	х	х
Quick charger GAL 12V-40 Professional (1 600 A01 9R4)	_	_	х
Quick-start card	x	x	х

### **DETECTOR** Wallscanner D-tect 200 C Professional



### **DETECTOR, CORDLESS INSPECTION CAMERAS**

### **DETECTOR** Wallscanner D-tect 200 C Professional



### **CORDLESS INSPECTION CAMERA** GIC 120 Professional



### **CORDLESS INSPECTION CAMERA** GIC 120 C Professional










SYSTEM UP IS UP IS	
Technical data	
Part number	0 601 241
Battery voltage	12 V
Display size	3.5 "
Display resolution	320 x 240 px
Diameter of camera head	8.5 mm
Length of camera cable	120 cm
Number of LED lighting stages	3
Weight	0.64 kg
Comes complete with	200
4 x 1.5 V LR6 battery (AA)	x
4GB MicroSD card	х
AA1 alkaline battery adapter (1 608 M00 C1B)	x
Camera cable for GIC 120 C, 8.5 mm diameter, 120 cm long (1 600 A00 9B9)	X
Hook, magnet, mirror	х
L-BOXX inlay	x
Micro USB cable	x

### **INSPECTION CAMERA ACCESSORIES**

### **INSPECTION CAMERA ACCESSORY** 8.5 mm camera head (300 cm) Professional



### **INSPECTION CAMERA ACCESSORY** 8.5 mm camera head (120 cm) Professional





### **LEVELLING TASKS**

Extremely versatile - precise laser lines and practical plumb points. Combination lasers enable you to perform all common levelling and transfer applications with only one tool. These self-levelling lasers are aligned quickly and precisely and deliver exact results thanks to their easy handling.





GEEN LAGER TECHNOLOGY	
Technical data	
Part number	0 601 066
Projection	3 points
Accuracy	<ul> <li>± 0.35 mm/m* (except bottom laser point);</li> <li>± 0,7 mm/m* (bottom laser point)</li> <li>(*plus use-dependent deviation)</li> </ul>
Working range	up to 30 m
Self-levelling range	± 4°
Dust and splash protection	IP 65
Tripod thread	1/4"
Comes complete with	N00
2 x 1.5 V LR6 battery (AA)	X
Pouch	x

### **POINT LASER GPL 5 G Professional**



	_
Technical data	
Part number	0 601 066
Projection	5 points
Accuracy	<pre>± 0.35 mm/m* (except bottom laser point); ± 0,7 mm/m* (bottom laser point) (*plus use-dependent deviation)</pre>
Working range	up to 30 m
Self-levelling range	± 4°
Dust and splash protection	IP 65
Tripod thread	1/4"
Comes complete with	P00
2 x 1.5 V LR6 battery (AA)	х
Pouch	Х

### **COMBILASERS**

### **COMBI LASER** GCL 2-15 Professional



15 m		
Technical data		
Part number	0 601 066	
Projection	2 lines / 2 poi	ints
Accuracy	± 0.3 mm/m*	(*plus use-dependent deviation)
Working range	up to 15 m	
Self-levelling range	± 4°	
Dust and splash protection	IP 54	
Tripod thread	1/4", 5/8"	
Comes complete with	E00	E02
3 x 1.5 V LR6 battery (AA)	х	x
Carrying case	-	x
Ceiling clamp	-	x
Laser target plate	х	x
Protective Bag	X	-
Rotating mount RM 1 Professional (0 601 092 600)	Х	х

### **COMBI LASER** GCL 2-15 G Professional



### **COMBI LASER** GCL 2-50 G Professional



GREDN LASER TECHNOLOGY EASY TO USE			
Technical data			
Part number	0 601 066		
Projection	2 lines / 2 poin	ts	
Accuracy	± 0.3 mm/m* (*	plus use-depend	dent deviation)
Working range	up to 15 m		
Self-levelling range	± 4°		
Dust and splash protection	IP 64		
Tripod thread	1/4"		
Comes complete with	M00	M01	M02
4 x 1.5 V LR6 battery (AA)	x	х	х
Building tripod BT 150 Professional (0 601 096 B00)	-	х	-
Carrying case	-	-	x
Ceiling Clip DK 10 Professional	-	-	x
Laser target plate	х	х	x
Pouch	х	х	х
Rotating Mount RM 10 Professional (0 601 092 A00)	х	х	х

### **COMBI LASER** GCL 2-50 C Professional



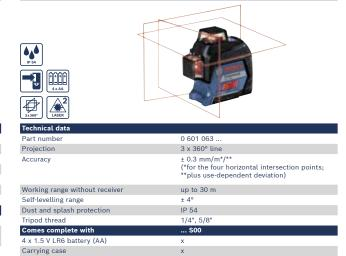
### **LINE LASERS**

### **LINE LASER GLL 2-15 G Professional**



GREEN LASER TECHNOLOGY EASY TO USE				
Technical data				
Part number	0 601 063 .			
Projection	2 lines			
Accuracy	± 0.3 mm/n	n* (*plus use-de	pendent deviatio	on)
Working range of visible laser lines	30 m (120	m with receiver)		
Self-levelling range	± 4°			
Dust and splash protection	IP 64			
Tripod thread	1/4"			
Comes complete with	W00	W01	W02	
4 x 1.5 V LR6 battery (AA)	x	х	x	
Building tripod BT 150 Professional (0 601 096 B00)	-	x	-	
Carrying case	-	-	х	
Laser target plate	x	x	х	
Pouch	x	x	х	
Universal Mount LB 10	x	x	-	
Universal Mount LB 10 & Ceiling Clip DK 10 Professional (0 601 092 C00)	-	-	х	

### **LINE LASER GLL 3-80 Professional**



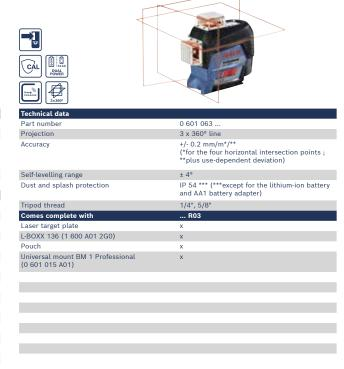
### **LINE LASER** GLL 3-80 G Professional



GREEN LASER TECHNOLOGY 3x360*	
Technical data	
Part number	0 601 063
Projection	3 x 360° line
Accuracy	+/- 0.3 mm/m*/** (*for the four horizontal intersection points ; **plus use-dependent deviation)
Self-levelling range	± 4°
Tripod thread	1/4",5/8"
Comes complete with	Y00
4 x 1.5 V LR6 battery (AA)	х
Carrying case	х
Laser target plate	x
Pouch	х


### **LINE LASER** GLL 3-80 C Professional

Laser target plate Pouch



### **LINE LASERS, TILE LASER**

### **LINE LASER** GLL 3-80 C Professional



Technical data		
Part number	0 601 063	
Projection	3 x 360° line	
Accuracy	+/- 0.2 mm/m*/** (*for the four horizontal intersection points ; **plus use-dependent deviation)	
Self-levelling range	± 4°	
Dust and splash protection	IP 54 *** (***except for the lithium-ion battery and AA1 battery adapter)	
Tripod thread	1/4", 5/8"	
Comes complete with	R00	R70
1 x battery GBA 12V 2.0Ah (1 600 Z00 02X)	=	х
4 x 1.5 V LR6 battery (AA)	х	-
AA1 alkaline battery adapter (1 608 M00 C1B)	х	=
and the second s		

	and AAT battery adapt	21)
Tripod thread	1/4", 5/8"	
Comes complete with	R00	R70
1 x battery GBA 12V 2.0Ah (1 600 Z00 02X)	-	x
4 x 1.5 V LR6 battery (AA)	Х	-
AA1 alkaline battery adapter (1 608 M00 C1B)	X	-
Laser target plate	Х	X
L-BOXX 136 (1 600 A01 2G0)	-	x
Pouch	Х	X
Quick charger GAL 12V-40 Professional (1 600 A01 9R4)	-	х
Universal mount BM 1 Professional (0 601 015 A01)	-	х


### **LINE LASER GLL 3-80 CG Professional**

**DIGITAL MEASURING TOOLS** 



Dust and splash protection	and AA1 battery adapter)
Tripod thread	1/4", 5/8"
Comes complete with	T03
Laser target plate	x
L-BOXX 136 (1 600 A01 2G0)	Х
Pouch	х
Universal mount BM 1 Professional (0 601 015 A01)	Х

### **LINE LASER** GLL 3-80 CG Professional



GREEN LASER TECHNOLOGY	
Technical data	
Part number	0 601 063
Projection	3 x 360° line
Accuracy	+/- 0.2 mm/m*/** (*for the four horizontal intersection points; **plus use-dependent deviation)
Self-levelling range	± 4°
Dust and splash protection	IP 54 *** (***except for the lithium-ion battery and AA1 battery adapter)
Tripod thread	1/4", 5/8"
Comes complete with	T70
1 x battery GBA 12V 2.0Ah (1 600 Z00 02X)	х
Laser target plate	x
L-BOXX 136 (1 600 A01 2G0)	х
Pouch	x
Quick charger GAL 12V-40 Professional (1 600 A01 9R4)	Х
Universal mount BM 1 Professional (0 601 015 A01)	Х

### **TILE LASER GTL 3 Professional**



20m	
Technical data	
Part number	0 601 015
Projection	3 lines
Angular accuracy (between 0 - 90° angle)	±0.4 mm/m* (*plus use-dependent deviation)
Working range with target plate	20 m
Dust and splash protection	IP 54
Comes complete with	200
4 x 1.5 V LR6 battery (AA)	х
Alignment disc	x
Laser target plate	X
Protective Bag	x

### **ROTATION LASERS**

### **ROTATION LASER GRL 300 HV Professional**



LEVELLING	
Technical data	
Part number	0 601 061
Accuracy	± 3.0 mm at 30 m* (*plus use-dependent deviation)
Working range with receiver	up to 300 m (Diameter)
Dust and splash protection	IP 54
Rotation speed	150, 300, 600 rpm
Colour of laser line	red
Tripod thread	5/8"
Comes complete with	501
1 x 1.5 V LR6 battery (AA)	X
1 x 9 V block battery (6LR61)	х
1 x NiMH battery (spare part number 1 608 M00 05G)	х
2 x 1.5 V LR20 battery (D)	x
Battery compartment (spare part number 1 608 M00 05D)	X
Carrying case	х
Charger set with adapter (spare part number 1 600 A00 1W3)	х
Holder also available separately as an accessory (spare part number 1 608 M00 70F)	х
Laser Receiver LR 1 Professional (0 601 015 400)	х
Laser target (red) (spare part number 1 608 M00 05C)	х
Laser viewing glasses (red) (spare part number 1 608 M00 05B)	х
Remote control RC1 Professional (0 601 069 900)	х
Universal mount WM 4 Professional (0 601 092 400)	х

### **ROTATION LASER GRL 300 HV Professional**



### **ROTATION LASERS**

### **ROTATION LASER GRL 300 HVG Professional**



TECHNOLOGY	
Technical data	
Part number	0 601 061
Accuracy	± 3.0 mm at 30 m* (*plus use-dependent deviation)
Working range with receiver	300 m (Diameter)
Dust and splash protection	IP 54
Rotation speed	150, 300, 600 rpm
Colour of laser line	green
Tripod thread	5/8"
Comes complete with	701
1 x 1.5 V LR6 battery (AA)	X
1 x 9 V block battery (6LR61)	Х
1 x NiMH battery (spare part number 1 608 M00 05G)	х
2 x 1.5 V LR20 battery (D)	x
Battery compartment (spare part number 1 608 M00 05D)	х
Carrying case (spare part number 1 608 M00 05F)	Х
Charger set with adapter (spare part number 1 608 M00 05E)	Х
Holder also available separately as an accessory (spare part number 1 608 M00 05A)	х
Laser receiver LR 1G Professional (0 601 069 700)	х
Laser target (blue) (spare part number 1 608 M00 05K)	х
Laser viewing glasses (green) (spare part number 1 608 M00 05J)	Х
Remote control RC1 Professional (0 601 069 900)	Х
Universal mount WM 4 Professional (0 601 092 400)	х

### **ROTATION LASER GRL 300 HVG Professional**



### **ROTATION LASER GRL 400 H Professional**



0 601 061
± 2.4 mm at 30 m* (*plus use-dependent deviation)
up to 400 m (Diameter)
IP 56
600 rpm
red
5/8"-11
800
х
X
х
X
X
Х
х

### **ROTATION LASERS**

### **ROTATION LASER GRL 400 H Professional**



Technical data		
Part number	0 615 994	
Working range of visible laser lines	20m (400m wi	ith reciever)
Acuuracy laser lines	±0.08 mm/m	
Self-levelling range	±5°	
Dust & splashwater protection	IP 65	
Tripod mount	5/8"	
Battery type	1 x NiMH	
Operating temperature	-10°C+40°C	
Storage temperature	-20°C+70°C	
Laser class & type	Class 2	
Comes complete with	03U	0JY
GRL 400 H	х	x
LR1 Professional Rotation Laser Set	x	-
LR1 Compact All-in-one-set	=	x

### **ROTATION LASER GRL 600 CHV Professional**

Receiver bracket RB 60 Professional Remote control RC 6 Professional Wall mount WM 6 Professional



### **ROTATION LASER** GRL 650 CHVG + LR65, RB60, RB6 Professional





T	· · · · · · · · · · · · · · · · · · ·
Technical data	
Part number	0 601 061
Levelling accuracy horizontal	± 1.5 mm @ 30 m
Single/dual axis slope operation	± 8.5%
Self-levelling range	± 5°
Working range (diameter) up to	650 m
Tripod tip-over rating	2 m
IP Rating	68
Comes complete with	V70
Laser Receiver LR 65 G Professional 0 601 069 T00	х
Receiver bracket RB 60 Professional	x
Remote control RC 6 Professional	x
1 x battery ProCORE18V 4.0Ah 1 600 A01 6GB	х
Quick charger GAL 18V-40 Professional 1 600 A01 9RJ	х
Battery adapter BA 1 Professional	x
Wall mount WM 6 Professional	x
4 x 1.5 V LR20 battery (D)	x
4 x 1.5 V LR6 battery (AA)	x
Laser target plate	х
Laser viewing glasses (green) (spare part number 1 608 M00 05J)	х
Carrying case	х

### **OPTICAL LEVELS**

### **OPTICAL LEVEL GOL 20 D Professional**



simmydden* Manadi-Karlon	
Technical data	
Part number	0 601 068
Accuracy	± 3.0 mm at 30m
Unit of measure	360 degrees
Magnification	20 x
Working range	up to 60 m
Comes complete with	400
Adjusting pin	х
Carrying case (1 600 A00 OLF)	х
Hex key	X
Lens cover	X
Plumb bob	X

### **OPTICAL LEVEL GOL 26 D Professional**

Lens cover

Plumb bob

Measuring rod GR 500 Professional (0 601 094 300)



х

### **OPTICAL LEVEL GOL 32 D Professional**





Technical data	
Part number	0 601 068
Accuracy	± 1 mm at 30 m
Unit of measure	360 degrees
Magnification	32 x
Working range	120 m
Comes complete with	502
Adjusting pin	x
Building tripod BT 160 Professional (0 601 091 200)	X
Hex key	x
Lens cover	x
Measuring rod GR 500 Professional (0 601 094 300)	Х
Plumb bob	х



### **ACCESSORIES**

Tried-and-tested tripods from Bosch are precisely and reliably set to the required work height. Bosch tripods provide absolute stability on any surface. Robust, lightweight aluminium design and easy to transport.



### **BT 150 Professional**

(see page 232)

- ► Robust aluminium design
- ▶ For work heights from 55 to 157 cm
- ► Functionality and precision due to circular vial

### LASER RECEIVER LR 1 Professional





**DIGITAL MEASURING TOOLS** 

±1.0/3.0mm TWO SIDED DISPLAY	
Technical data	
Part number	0 601 015
Range of	0 – 200 m
Measuring accuracy (fine/rough)	± 1 mm/± 3 mm
Dust and splash protection	IP 65
Power supply	1 x 9 V 6LR61 Block
Weight, approx.	250 g
Suitable for	GRL 300 HV, GRL 400 H Professional
Comes complete with	400
1 x 9 V block battery (6LR61)	х
Bracket (1 608 M00 70F)	X

### LASER RECEIVER LR 1G Professional





DETECTION 1 EXCUSSIONIN	
Technical data	
Part number	0 601 069
Range of	0 – 150 m
Measuring accuracy (fine/rough)	± 1 mm/± 3 mm
Dust and splash protection	IP 65
Power supply	1 x 9 V 6LR61 Block
Weight, approx.	250 g
Suitable for	GRL 300 HVG Professional
Comes complete with	700
1 x 9 V block battery (6LR61)	х

### LASER RECEIVER LR 2 Professional











Technical data	
Part number	0 601 069
Range of	5 – 50 m
Measuring accuracy (fine/rough)	± 1 mm/± 3 mm
Dust and splash protection	IP 54
Power supply	1 x 9 V 6LR61 Block
Weight, approx.	270 g
Suitable for	GLL 2-50, GLL 3-50 Professional
Comes complete with	100
1 x 9 V block battery (6LR61)	Х

### LASER RECEIVER **LR 6 Professional**







Technical data	
Part number	0 601 069
Range of	5 – 50 m
Measuring accuracy (fine/rough)	± 1 mm/± 3 mm
Dust and splash protection	IP 54
Power supply	2 x 1.5 V LR03 (AAA)
Weight, approx.	120 g
Suitable for	GCL 2-50, GCL 2-50 C, GLL 3-80, GLL 3-80 C Professional

Comes complete with	Н00	
2 x 1.5 V LR03 battery (AAA)	x	

### **LASER RECEIVERS**

### LASER RECEIVER LR 7 Professional



Part number	0 601 069
Range of	5 – 50 m
Measuring accuracy (fine/rough)	± 1 mm/± 3 mm
Dust and splash protection	IP 54
Power supply	2 x 1.5 V LR6 (AA)
Weight, approx.	150 g
Suitable for	GCL 2-50 G, GCL 2-50 C, GCL 2-50 CG, GLL 3-80, GLL 3-80 G, GLL 3-80 C, GLL 3-80 CG Professional

Comes complete with	J00	
2 x 1.5 V LR6 battery (AA)	х	
Bracket for laser receiver LR 6/7 (1 608 M00 C1L)	х	
Protective Bag	x	

### LASER RECEIVER LR 45 Professional



### LASER RECEIVER LR 60 Professional



	•
Technical data	
Part number	0 601 069
Range of	0 – 300 m
Measuring accuracy (fine/rough)	±0.5 mm, ±1mm, ±2mm, ±5mm, ±10mm
Dust and splash protection	IP 67
Power supply	2 x 1.5 V LR6 (AA)
Weight, approx.	380 g
Suitable for	GRL 600 CHV Professional
Comes complete with	P00
2 x 1.5 V LR6 battery (AA)	X
Receiver bracket RB 60 Professional	х

### LASER RECEIVER LR 65 G Professional





LEGISTON 1225 IIIII	
Technical data	
Part number	0 601 069
Range of	0 – 325 m
Measuring accuracy (fine/rough)	±0.5 mm/± 10 mm
Dust and splash protection	IP 67
Weight, approx.	380 g
Suitable for	GRL 650 CHVG Professional
Comes complete with	T00
2 x 1.5 V LR6 battery (AA)	х
Receiver bracket RB 60 Professional	х

### **REMOTE CONTROL, BUILDING TRIPODS**

### **REMOTE CONTROL RC 2 Professional**



Technical data	
Part number	0 601 069
Range of	20 m
Dust and splash protection	IP 5X
Power supply	3 x 1.5 V LR03 (AAA)
Weight, approx.	69 g
Suitable for	GSL 2 Professional
Comes complete with	C00
3 x 1.5 V LR03 battery (AAA)	х

### **BUILDING TRIPOD** BT 150 Professional



	AI
1/4"	55-157 cm

Technical data	
Part number	0 601 096
Work height	55 – 157 cm
Weight, approx.	1.3 kg
Tripod thread	1/4"
Suitable for	GPL 3, GPL 5, GCL 2-15, GCL 2-15 G, GCL 2-50, GCL 2-50, GCL 2-50 CG, GLL 3-80, GLL 3-80 C, GLL 3-80 CG, GLM 30, GLM 40, GLM 50 C, GLM 80, GLM 120 C, GLM 250 VF, GIM 60, GIM 60 L, GCL 2-50 G, GLL 2-15 G, GCL 25, GLL 2-15, GLL 3-80 P, GLL 2-80 P, GLL 2-50; GLL 3-50, GLM 150 Professional

Comes complete with	B00	
-	-	

### **BUILDING TRIPOD BT 160 Professional**



Technical data	
Part number	0 601 091
Work height	97 - 160 cm
Weight, approx.	4.1 kg
Tripod thread	5/8"
Suitable for	GPL 5, GPL 3, GLL 2-15, GLL 3-80 P, GLL 2-80 P, GLL 3-50, GCL 25, GRL 400 H, GRL 300 HVG, GRL 300 HV, GRL 500 H/HV, GOL 20 G/D, GOL 26 G/D, GOL 32 G/D Professional
Comes complete with	200
-	=

### **BUILDING TRIPOD** BT 170 HD Professional






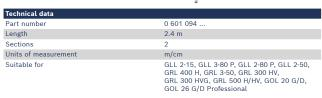
Technical data	
Part number	0 601 091
Work height	107 - 165 cm
Weight, approx.	5.5 kg
Tripod thread	5/8"
Suitable for	GPL 5, GPL 3, GLL 2-15, GLL 3-80 P, GLL 2-80 P, GLL 3-50, GCL 35, GRL 400 H, GRL 300 HVG, GRL 300 HV, GRL 500 H/HV, GOL 20 G/D, GOL 26 G/D, GOL 32 G/D Professional

Comes complete with	B00	
-	-	

### **BUILDING TRIPODS, MEASURING RODS**



BUILDING TRIPOD BT 300 HD Professiona	nEW!
<b>Technical data</b> Part number Work height	0 601 091 122 - 295 cm
Weight, approx. Tripod thread Suitable for	7.2 kg 5/8"  GPL 5, GPL 3, GLL 2-15, GLL 3-50, GLL 3-80 P, GLL 2-80 P, GRL 400 H, GRL 300 HVG, GRL 300 HV, GRL 500 H/HV, GOL 20 G/D, GOL 26 G/D, GOL 32 G/D Professional
Comes complete with	A00
MEASURING ROD GR 500 Professional	
	i i



Comes complete with	100	
-	-	

Technical data	
Part number	0 601 094
Length	5.0 m
Sections	5
Units of measurement	m/cm
Suitable for	GRL 400 H, GRL 300 HV, GRL 300 HVG, GRL 500 H/HV, GOL 20 G/D, GOL 26 G/D, GOL 32G/D Professional

Comes complete with	300	
Circular vial	x	
Protective Bag	x	

### **TELESCOPIC POLE, BRACKETS AND MOUNTS**

### **TELESCOPIC POLE BT 350 Professional**



Technical data	
Part number	0 601 015
Weight, approx.	2.5 kg
Work height	140 - 350 cm
Suitable for	GPL 3, GPL 5, GCL 25, GLL 2-15, GLL 2-50, GLL 2-80 P, GLL 3-50, GLL 3-80 P Professional
Comes complete with	B00
Holder (spare part number 1 619 P04 421)	X
Metal bracket (spare part number 1 619 P04 420)	х

### **BRACKET AND MOUNT** RM 2 Professional



Technical data	
Part number	0 601 092
Tool dimensions (height)	113 mm
Tool dimensions (length)	150 mm
Suitable for	GCL 2-15, GCL 2-15 G, GCL 2-50, GCL 2-50 C, GCL 2-50 CG Professional
Comes complete with	700
-	-

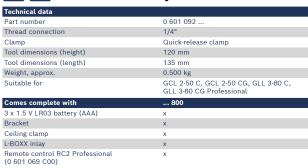
### **BRACKET AND MOUNT RM 3 Professional**











### **BRACKET AND MOUNT** RM 10 Professional







RM 10 ADJUSTMENT		
Technical data		
Part number	0 601 092	
Suitable for	GCL 2-50 G Professional	
Clamp	DK 10 Professional	
Suitable for	GCL 2-50 G Professional	
Comes complete with	A00	
Rotating Mount RM 10 Professional (0 601 092 A00)	Х	

### **BRACKETS AND MOUNTS, UNIVERSAL MOUNT**

### **BRACKET AND MOUNT WM 4 Professional**



Technical data	
Part number	0 601 092
Tool dimensions (height)	340 mm
Weight, approx.	0.700 kg
Suitable for	GLL 3-50, GLL 3-80, GLL 3-80 C, GLL 3-80 CG, GRL 300 HV, GRL 300 HVG, GRL 400 H, GRL 500 H, GRL 500 HV Professional
Comes complete with	400
-	=

### **BRACKET AND MOUNT** Bracket for LR 6, LR 7 Professional



Technical data	
Part number	1 608 M00
Clamp	Thumb-release clamp
Tool dimensions (height)	70 mm
Tool dimensions (length)	170 mm
Weight, approx.	0.150 kg
Suitable for	LR 6, LR 7 Professional
Comes complete with	C1L
-	=

### **BRACKET AND MOUNT** Bracket for LR 1, LR 1G, LR 2 Professional



Technical data	1 COO MOO
	1 608 M00
Suitable for	LR 1, LR 1G, LR 2 Professional
Comes complete with	70F
-	-

### **UNIVERSAL MOUNT BM 3 Professional**



Technical data	
Part number	0 601 015
Thread connection	1/4"
Tool dimensions (height)	173 mm
Tool dimensions (length)	155 mm
Weight, approx.	0.300 kg
Suitable for	GCL 2-15, GCL 2-15 G, GCL 2-50, GCL 2-50 C, GCL 2-50 CG, GLL 2-15, GLL 3-80, GLL 3-80 C, GLL 3-80 CG, GPL 3, GPL 5 Professional
Comes complete with	D00
-	=

### **UNIVERSAL MOUNT, LASER TARGETS, ACCESSORY**

### **UNIVERSAL MOUNT BM 1 Professional**



Technical data	
Part number	0 601 015
Weight, approx.	0.500 kg
Suitable for	GLL 3-80 P, GLL 2-80 P, GLL 3-50, GLL 2-50, GLL 2-15, GCL 25, GPL5, GPL 3 Professional
Comes complete with	A01
=	=

### **LASER TARGET** Laser target (blue) Professional



Technical data	
Part number	1 608 M00
Paint	blue
Tool dimensions (height)	100 mm
Suitable for	GRL 300 HVG Professional
Comes complete with	05K
-	-

### LASER TARGET Laser target (red) Professional



1 608 M00
red
100 mm
GRL 300 HV, GRL 400 H Professional
05C
-

### **ACCESSORY Battery adapter AA1 Professional**



Technical data	
Part number	1 608 M00
Suitable for	GLL 3-80 CG, GLL 3-80 C, GTC 400 C, GCL 2-50 C, GCL 2-50 CG, D-tect 120, GIS 1000 C Professional
Comes complete with	C1B
=	-

### **ACCESSORIES**

### **ACCESSORY** Laser viewing glasses (red) Professional



Technical data		
Part number	1 608 M00	
Paint	red	
Suitable for	all red laser products	
Comes complete with	05B	
-	=	

### **ACCESSORY** Laser viewing glasses (green) Professional



### **ACCESSORY** LB 10 & DK 10 Professional



Technical data	
Part number	0 601 092
Thread connection	1/4"
Clamp	DK 10 Professional
Suitable for	GLL 2-15 G, GCL 2-50 G Professional
Comes complete with	C00
Universal Mount LB 10 & Ceiling Clip DK 10 Professional (0 601 092 C00)	Х

### **ACCESSORY** BA 3.7V 1.0Ah A Professional

Suitable for



Technical data	
Part number	1 608 M00
Tool dimensions (height)	16 mm
Tool dimensions (length)	74 mm
Weight, approx.	0.030 kg
Suitable for	GLM 50-27 C, GLM 50-27 CG Professional
Comes complete with	C43
USB-C™ Cable	х


# **TOOL INDEX**

	1 x GBA 12V 2.0Ah + 1 x GBA 12V 4.0Ah + GAL 12V-40 Professional		GAA 12V-21 Professional	63	GCB 18V-63 Professional	85	GFA 12-B Professional
	4.UAh + GAL 12V-40 Professional						
44			GAA 18V-24 Professional		GCB 18V-63 Professional		GFA 12-E Professional
	1 x ProCORE18V 4.0Ah +		GAL 12V-40 Professional		GCD 12 JL Professional		GFA 12-W Professional
	GAL 18V-40 Professional	46	GAL 1880 CV Professional		GCG 18V-310 Professional		GFA 12-X Professional
		_ 46	GAL 18V-160 C &		GCG 18V-600 Professional		
	2		GCY 42 Professional	222	GCL 2-15 G Professional	87	GFA 18-E Professional
20	2 x GBA 12V 2.0Ah +	46	GAL 18V-40 Professional	222	GCL 2-15 Professional	87	GFA 18-H Professional
	GAL 12V-40 Professional	46	GAL 18V6-80 Professional	222	GCL 2-50 C Professional	86	GFA 18-M Professional
21	2 x GBA 12V 3.0Ah +	114	GAL 3680 CV Professional	222	GCL 2-50 G Professional	86	GFA 18-W Professional
	GAL 12V-40 Professional	214	GAM 220 MF Professional	168	GCM 12 GDL Professional	86	GFA 18-WB Professional
21	2 x GBA 12V 6.0Ah +	214	GAM 220 Professional	169	GCM 12 GDL Professional		
	GAL 12V-40 Professional	215	GAM 270 MFL Professional		GCM 12 SDE Professional		GG
44	2 x GBA 18V 4.0Ah +	30	GAS 12V Professional		GCM 18V-216 Professional	72	GGS 18 V-LI Professional
	GAL 18V-40 Professional	_	GAS 12V Professional		GCM 18V-216 Professional		GGS 18 V-LI Professional
11	2 x GBA 18V 5.0Ah +		GAS 18V-1 Professional		GCM 18V-305 GDC Professional		GGS 18V-10 SLC Professional
44	GAL 1880 CV Professional		GAS 18V-1 Professional		GCM 18V-305 GDC Professional	_	GGS 18V-10 SLC Professional
1.1	2 x GBA 36V 6.0Ah +						
14	GAL 3680 CV Professional		GAS 18V-10 L Professional		GCM 350-254 Professional		GGS 18V-23 LC Professional
45		_	GAS 18V-10 L Professional	_	GCM 350-254 Professional		GGS 18V-23 LC Professional
45	2 x ProCORE18V 12.0Ah + GAL	197	GAS 25 L SFC Professional		GCM 8 SDE Professional		GGS 18V-23 PLC Professional
	18V-160 C + GCY 42 Professional	197	GAS 35 H AFC Professional		GCM 8 SJL Professional		GGS 18V-23 PLC Professional
45	2 x ProCORE18V 4.0Ah +	197	GAS 35 L SFC+ Professional	166	GCM 800 SJ Professional	191	GGS 28 C Professional
	GAL 18V-40 Professional	197	GAS 35 M AFC Professional	47	GCY 42 Professional	191	GGS 28 LC Professional
45	2 x ProCORE18V 5.5Ah +	197	GAS 55 M AFC Professional			191	GGS 8 CE Professional
	GAL 1880 CV Professional	22	GAX 18V-30 Professional		GD		
45	2 x ProCORE18V 8.0Ah + GAL	47	GAX 18V-30 Professional	188	GDE 115/125 FC-T Professional		GH
	18V-160 C + GCY 42 Professional			_	GDE 125 EA-S Professional	74	GHG 18V-50 Professional
	22.12.100000000		GB		GDE 125 EA-T Professional		GHG 23-66 Professional
	8	20	GBA 12V 2.0Ah Professional		GDE 16 Cyl Professional		GHG 23-66 Professional
20	8.5 mm camera head (300 cm)				GDE 16 Cyr Professional		
20	Professional		GBA 12V 3.0Ah Professional				GHH 12+18V XA Professional
	i ioicosiuliai		GBA 12V 6.0Ah Professional		GDE 162 Professional		GHJ 12+18V XA Professional
			GBA 18V 2.0Ah Professional		GDE 18V-16 Professional		GHO 12V-20 Professional
	В	42	GBA 18V 3.0Ah Professional	_	GDE 18V-16 Professional		GHO 12V-20 Professional
237	BA 3.7V 1.0Ah A Professional	42	GBA 18V 4.0Ah Professional		GDE 18V-26 D Professional	140	GHO 16-82 Professional
236	Battery adapter AA1 Professional	43	GBA 18V 5.0Ah Professional	117	GDE 18V-26 D Professional	62	GHO 18 V-LI Professional
236	BM 1 Professional	113	GBA 36V 2.0Ah Professional	179	GDE 230 FC-S Professional	140	GHO 18 V-LI Professional
235	BM 3 Professional	114	GBA 36V 6.0Ah Professional	119	GDE 68 Professional	141	GHO 26-82 D Professional
22	Bosch GO Professional	118	GBH 12-52 D Professional	124	GDE hex Professional	206	GHV 12+18V XA Professional
84	Bosch GO Professional		GBH 12-52 DV Professional	122	GDE max Professional		
	Bracket for LR 1, LR 1G, LR 2	57	GBH 18 V-LI Compact Professional		GDR 12V-105 Professional		GI
00	Professional	_	GBH 18 V-LI Compact Professional		GDR 12V-105 Professional	31	GIC 120 C Professional
235							GIC 120 C Professional
	Bracket for LR 6, LR 7 Professional BT 150 Professional		GBH 18V-21 Professional		GDR 12V-110 Professional	_	
			GBH 18V-26 D Professional		GDR 12V-110 Professional		GIC 120 Professional
_	BT 160 Professional		GBH 18V-26 D Professional		GDR 18V-160 Professional		GIM 120 Professional
	BT 170 HD Professional		GBH 18V-26 F Professional		GDR 18V-160 Professional		GIM 60 L Professional
	BT 250 Professional		GBH 18V-26 F Professional		GDR 18V-200 C Professional		GIM 60 Professional
	BT 300 HD Professional	_	GBH 18V-26 Professional		GDR 18V-200 Professional	218	GIS 1000 C Professional
34	BT 350 Professional	110	GBH 18V-26 Professional	90	GDR 18V-200 Professional		
		58	GBH 18V-34 CF Professional	25	GDS 12V-115 Professional		GK
	D	59	GBH 18V-34 CF Professional	88	GDS 12V-115 Professional	27	GKF 12V-8 Professional
18	D-tect 120 wallscanner Professional	111	GBH 18V-34 CF Professional		GDS 18V-1000 C Professional		GKF 12V-8 Professional
	Dust collection cover Professional	59	GBH 18V-36 C Professional		GDS 18V-1000 C Professional		GKF 1600 Professional
	, and a second s	111	GBH 18V-36 C Professional		GDS 18V-1000 Professional		GKF 600 Professional
	F	112	GBH 18V-36 C Professional		GDS 18V-1000 Professional		GKS 12V-26 Professional
57	FSN 1100 Professional	60	GBH 18V-45 C Professional		GDS 18V-1000 Professional	151	
							GKS 12V-26 Professional
	FSN 1400 Professional	112	GBH 18V-45 C Professional		GDS 18V-1050 H Professional		GKS 18 V-LI Professional
	FSN 1600 Professional	114	GBH 2-21 Professional		GDS 18V-1050 HC Professional	151	GKS 18 V-LI Professional
	FSN 2100 Professional		GBH 2-21 Professional		GDS 18V-1050 HC Professional		GKS 18V-57 G Professional
	FSN 3100 Professional	_	GBH 2-26 F Professional		GDS 18V-300 Professional		GKS 18V-57 G Professional
.57	FSN 800 Professional	115	GBH 2-26 Professional	88	GDS 18V-300 Professional	152	GKS 18V-57 G Professional
.60	FSN BAG Professional	116	GBH 2-28 F Professional	53	GDX 18V-200 Professional	65	GKS 18V-57 Professional
.60	FSN HB (non-slip strip) Professional	115	GBH 2-28 Professional	91	GDX 18V-200 Professional	151	GKS 18V-57 Professional
	FSN KK (plastic cap) Professional	_	GBH 3-28 DFR Professional			65	
	FSN KZW Professional		GBH 36 V-LI Plus Professional		GE	_	GKS 18V-68 C Professional
	FSN OFA 32 KIT 800 Professional	_	GBH 4-32 DFR Professional	130	GET 55-125 Professional		GKS 18V-68 C Professional
	FSN RA 32 1600 Professional	117	GBH 5-40 D Professional		GET 75-150 Professional	66	
		_					
	FSN RA 32 800 Professional		GBH 5-40 DCE Professional		GEX 125-1 AE Professional	67	GKS 18V-68 GC Professional
.60	FSN RS (KickBack Control)	118	GBH 8-45 D Professional		GEX 12V-125 Professional		GKS 18V-68 GC Professional
	Professional		GBH 8-45 DV Professional		GEX 12V-125 Professional		GKS 190 Professional
.62	FSN SA Professional	75	GBL 18V-120 Professional	61	GEX 18V-125 Professional	154	GKS 190 Professional
00	FSN SS (anti-splinter guard)	198	GBL 18V-120 Professional	128	GEX 18V-125 Professional	154	GKS 65 Professional
60	Professional	103	GBM 13-2 RE Professional		GEX 34-150 Professional		GKS 85 Professional
.60				129	GEX 40-150 Professional	67	GKT 18V-52 GC Professional
	FSN VEL (connecting piece)						
	FSN VEL (connecting piece) Professional	-		120		15/	
.59	FSN VEL (connecting piece) Professional FSN WAN (angle guide) Professional			120			GKT 18V-52 GC Professional GKT 18V-52 GC Professional

# **TOOL INDEX**

30 GLI 12V-300 Professional   149 GSA 1100 E Professional   130 GSS 18V-10 Professional   186 GWX 18V-15 SC Professional   202 GLI 12V-300 Professional   29 GSA 12V-14 Professional   130 GSS 18V-10 Professional   71 GWX 18V-7 Professional   131 GLI 12V-300 Professional   148 GSA 12V-14 Professional   28 GST 12V-70 Professional   185 GWX 18V-7 Professional   186 GWX 18V-7 Professional   187 GWX 18V-115 Professional   187 GWX 18V-7 Professional   187 GWX 18V-115 Professional   187 GWX 18V-7 Professional				
202	GL	GS 140 COA 1400 F.P. ( ) i	GS CONTRACTOR OF THE PROPERTY	GW
36				
140   SSA 1990 CE Professional   144   SSA 1990 CE Professional   145   SSA 1994 CE Professional   146   SSA 1994 CE Professional   147   SSA 1994 CE Professional   148   SSA 1994 CE Professional   149   SSA 1994 CE Professional   149   SSA 1994 CE Professional				
36				
1909				
Fig.   1814-100000 CPrefessional   58   GSS   189 VII Professional   1815   GSS   189 VII Professional   1815   TSS   1900 PSS   SP Professional   1816   TSS   1900 PSS   TSS   T				107 GWX 9-115 5 FIOIESSIOIIAI
206				V.
16				
1881   1981				161 KS 3000 + FSN SA Professional
Total Content   149   God   1897   20 Perfessional   149   God   1897   20 Perfessi				
203				
237   Lase visioning glosses (green)				
2018   State   Professional   26   SSS 127-03 Professional   17   GT ACT   Professional   Professional   Professional   1897   ST Professional   17   GT ACT   Professional   1897   ST   State   Professional   17   GT ACT   GT ACT   Professional   17   GT ACT   GT			143 GST 90 BE PTOTESSIONAL	
7.6			GT	
202				
177   G. 1889-4000 Professional   101   638 18 0F Professional   172   GTA 3000 Professional   230   LIF 10 A DK LO Professional   75   GL 1840 December   230   LIF 10 A DK LO Professional   230   LIF 10 Professional   230				
203 GL18/4000 C Professional   100 GS 16 20 F Professional   171 GTA 90 Professional   230 LF1 Professional   230 LF2 Professional   23				
176   GLAVIALED Professional   10.1   638 180.2   28   Forbessional   170   GLAR OD Professional   230   LE3 Chrossonal   233   LE3 Chrossonal   234   CEA Chrossonal   235   CEA Chrossonal   235   LE3 Chrossonal   236   CEA Chrossonal   236   LE3 Chrossonal   237   CEA Chrossonal   238   LE3 Chrossonal   238   LE3 Chrossonal   239   CEA Chrossonal   230   LE3 Chrossonal   230   LE3 Chrossonal   231   LE3 Chrossonal   232   CEA Chrossonal   233   LE3 Chrossonal   233   LE3 Chrossonal   233   LE3 Chrossonal   234   CEA Chrossonal   233   LE3 Chrossonal   233   LE3 Chrossonal   233   LE3 Chrossonal   234   CEA Chrossonal   234   CEA Chrossonal   235   CEA Chrossonal   235   CEA Chrossonal   236   CEA Chrossonal   237   CEA Chrossonal   238   CEA Chrossonal   238   CEA Chrossonal   239   CEA Chrossonal   230   CEA Chr				
2014   CLYANLED Professional   56   683 189/11 O Professional   170   GTA 900 Professional   230   LE 2 Professional   231   LE 4 Professional   232   GTA 90 Professional   233   LE 4 Professional   233   LE 4 Professional   233   LE 4 Professional   234   CLA 90   CR 90 Professional   235   CR 90 Professional   236   CR 90 Professional   236   CR 90 Professional   237   GTA 90 Professional   231   LE 6 G Professional   231   LE 6 G Professional   232   CR 90 Professional   233   LE 6 G Professional   233   LE 6 G Professional   233   LE 6 G Professional   233   LE 7 G Professional   234   LE 7 G Professional   235   LE 7 G Professional   236   CR 9 G Professional   237   CR 9 G Professional   237   CR 9 G Professional   238   CR 9 G Professional   238   CR 9 G Professional   239   CR 9 G Professional				
233 GL 2-15 G Professional   96 GS 81 89/110 C Professional   27 GT 86 80 Professional   23 GL 8-5 Professional   224 GL 3-80 C Professional   37 GS 18 PV 15 C Professional   29 GT 81 29/11 Professional   23 GT 8-7 GS 81 89/150 C Professional   29 GT 81 29/11 Professional   23 GT 8-7 GS 81 89/150 C Professional   27 GT 8-7 GS 81 89/150 C Professional   21 GT 600 C Professional   23 GT 8-7 GS 81 89/150 C Professional   21 GT 600 C Professional   23 GT 8-7 GT 8-8 GT				
223 GLI 3-80 C Professional   97 GSB 189/110 C Professional   29 GB12/V-11 Professional   230 LR 6 Professional   224 GLI 3-80 C Professional   97 GSB 189/150 C Professional   29 GB12/V-11 Professional   231 LR 7 Professional   224 GB1 3-80 C Professional   231 LR 65 G Professional   223 GB1 3-80 C Professional   231 LR 65 G Professional   223 GB1 3-80 C Professional   231 LR 7 Professional   223 GB1 3-80 C Professional   231 LR 7 Professional   223 GB1 3-80 C Professional   231 LR 7 Professional   223 GB1 3-80 C Professional   231 LR 7 Professional   233 GB1 3-80 C Professional   234 GB1 89/21 Professional   236 GB1 89/22 Professional   236 GB1 89/22 Professional   236 GB1 89/22 Professional   237 GB1 289/21 Professional   238 GB1 289/22 Professional   239 GB1 289/24 Professional   230 GB1 289/24 Profe				
224 GB 13-80 C Professional   97 GB 18 Pk 150 C Professional   217 GB C Poffessional   218 GB 12 Pk 150 C Professional   217 GB C 600 C Professional   231 LR 7 Professional   223 GB 13-80 Professional   35 GB 18 Pk 21 Professional   217 GB C 600 C Professional   231 LR 7 Professional   223 GB 13-80 Professional   232 GB 12 Professional   224 GB 12 Professional   224 GB 12 Professional   224 GB 12 Professional   224 GB 12 Professional   232 GB 12 Professional   233 GB 18 Pk 21 Professional   234 GB 18 Pk 22 Professional   235 GB 18 Pk 22 Professional   236 GB 18 Pk 22 Professional   236 GB 18 Pk 22 Professional   236 GB 18 Pk 22 Professional   237 GB 18 Pk 23 Professional   238 GB 18 Pk 24 Professional   238 GB 18 Pk 24 Professional   239 GB 18 Pk 25 Pk	<del></del>			
224 GL 3-80 CP Professional   97 CSB 18V 150 C Professional   217 GTC 400 C Professional   231 LR 65 O Professional   223 GL 3-80 O Professional   231 GLR 65 O Professional   223 GLR 3-80 Professional   231 GLR 65 O Professional   232 GLR 20 Professional   232 GLR 20 Professional   232 GLR 20 Professional   233 GLR 20 Professional   234 GLR 20 Professional   235 GLR 20 Professional   236 GLR 20 Professional   236 GLR 20 Professional   237 GLR 20 Professional   237 GLR 20 Professional   238 GLR 20 Professional   238 GLR 20 Professional   239 GLR 20 Professional   230 GLR 20 Professional   231 GLR 20 GLR 20 Professional   232 GLR 20 GLR 20 Professional   233 GLR 20 GLR 20 Professional   234 GLR 20 GLR 20 Professional   235 GLR 20 GLR 20 Professional   236 GLR 20 GLR 20 Professio				
223 GLL 3-80 Professional   53 GSB 189/21 Professional   224 GTL 500 C Professional   231 GR 7 Professional   223 GLL 3-80 Professional   224 GTL 5 Professional   225 GT				
123 GLM 120 CProfessional				
12.13 GM 19.00 Professional				231 LR 7 Professional
190   191				
133 GM 50-22 Professional   94 GSB 18V-38 Professional   170 GTS 10 XC Professional   95 GSB 18V-38 Professional   95 GSB 18V-38 Professional   168 GTS 18V-216 Professional   170 GTS 10 XC	213 GLM 120 C Professional	94 GSB 18V-21 Professional		
Part	212 GLM 40 Professional	54 GSB 18V-28 Professional	169 GTS 10 J Professional	133 OFZ Professional
13	213 GLM 50-22 Professional	94 GSB 18V-28 Professional	170 GTS 10 XC Professional	
Section	213 GLM 50-27 C Professional	95 GSB 18V-28 Professional	68 GTS 18V-216 Professional	P
GM	213 GLM 50-27 CG Professional	54 GSB 18V-55 Professional	169 GTS 18V-216 Professional	157 Parallel guide for Bosch Professional
133 GMF 1600 CF Professional		55 GSB 18V-55 Professional	170 GTS 635-216 Professional	plunge saws Professional
133 GMF 1600 CE Professional   96 GSB 18V-60 C Professional   30 GUS 12V-300 Professional   43 ProCORE 18V 4.0A Professional   24 ProCORE 18V 5.5A Professional   27 GMF 18V 5.5A Professional   28 GST 12V-13 Professional   29 GST 12V-13 Professional   29 GST 12V-13 Professional   29 GST 12V-13 Professional   29 GST 12V-13 Professional   27 GWF 12V-10 Professional   24 ProCORE 18V 8.0A Professional   27 GWF 12V-10 Professional   28 GST 12V-13 Professional   27 GWF 12V-10 Professional   28 GST 12V-13 Professional   27 GWF 12V-10 Professional   28 GST 12V-13 Professional   28 GST 12V-13 Professional   21 GWF 12V-10 Professional   22 GST 12V-13 Professional   21 GWF 12V-10 Professional   23 GWF 12V-10 Professional   24 GWF 12V-10 Professional   25 GWF 12V-10 Professional   27 GWF 18V-10 Prof	GM			44 ProCORE18V 12.0Ah Professional
Section   General Content	133 GMF 1600 CE Professional		GU	
10   GSB 21.2 RE Professional   192   GUS 12V-300 Professional   43   ProCORE 18V 8.0Ah Professional   192   GNA 18V-16 Professional   193   GSC 12V-13 Professional   27   GWB 12V-10 Professional   161   RA 32 Professional   193   GSC 18V-16 Professional   27   GWB 12V-10 Professional   232   RC 2 Professional   232   RC 2 Professional   232   RC 2 Professional   233   GSC 18V-16 Professional   234   GWB 12V-10 Professional   232   RC 2 Professional   234   RM 10 Professional   234   RM 20 Professional   234   RM 30 Professional   234   RM 30 Professional   235   RC 2 Professional   234   RM 30 Professional   235   RC 2 Professional   236   RC 2 Profess				
GN	ame 120 i fotocolonal			
193   GSC 12V-13 Professional   193   GSC 12V-16 Professional   27   GWB 12V-10 Professional   161   RA 32 Professional   133   GSC 18V-16 Professional   103   GWB 12V-10 Professional   232   RC 2 Professional   234   RM 10 Professional   235   RC 2 Professional   236   GDC 1250   CEP Professional   236   GDC 1250   CEP Professional   236   GDC 1250   CEP Professional   234   GMM 20 Professional   234   RM 10 Professional   234   RM 10 Professional   234   RM 2 Professional   234   GDC 1250   CEP Professional   234   RM 2 Professional   234   RM 2 Professional   234   RM 2 Professional   234   GDC 1250   CEP Professional   235   CDC 1250   CDC	GN		102 000 121 0001 101005101101	40 11000112101 0.07111 101000101111
Column			GW	R
GO	132 (14) 101 101 101033101101			
133   GOF 1250 LCE Professional   146   GSG 300 Professional   214   GWM 32 Professional   234   RM 10 Professional   228   GOL 20 D Professional   121   GSH 11 LE Professional   214   GWM 32 Professional   234   RM 2 Professional   232   RM 2 Professional   232   RM 2 Professional   234   RM 2 Professional   234   RM 2 Professional   235   RM 2 Professional   236   RM 2 Professional   237   RM 2 Professional   236   RM 2 Professional   237   RM 2 Professional   237   RM 2 Professional   238   RM 2 Professional   236   RM 2 Professional   237   RM 2 Professional   238   RM 2 Profes				
228 GOL 20 D Professional   121 GSH 11 E Professional   224 GWM 40 Professional   224 RM 2 Professional   228 GOL 20 D Professional   122 GSH 11 VC Professional   184 GWS 11-125 Professional   234 RM 3 Professional   228 GOL 32 D Professional   124 GSH 27 VC Professional   184 GWS 11-125 Professional   234 RM 3 Professional   236 GDP 12V-28 Professional   124 GSH 27 VC Professional   185 GWS 12V-125 CI Professional   174 GSH 27 VC Professional   125 GWS 12V-125 CI Professional   174 GSH 27 VC Professional   129 GWS 12V-15 CI Professional   185 GWS 12V-125 CI Professional   186 GDP 18V-28 Professional   121 GSH 5 CE Professional   180 GWS 12V-16 Professional   180 GWS 12V-16 Professional   180 GDP 18V-28 Professional   121 GSH 5 VC Professional   185 GWS 13-125 CI Professional   180 GDP 18V-28 Professional   213 GSH 12V-15 Professional   214 GSH 12V-15 Professional   215 GMP 18V-28 Professional   216 GSH 12V-15 Professional   217 GWS 18V-10 Professional   218 Wallscanner   218 GDP 18V-28 Professional   22 GSR 12V-15 Professional   219 GWS 18V-10 Professional   219 Wallscanner   219 Wallscanne				
228 GOL 26 D Professional   122 GSH 11 WC Professional   184 GWS 11-125 Professional   234 RM 3 Professional   228 GOP 12V-28 Professional   124 GSH 16-28 Professional   185 GWS 12-125 C Professional   17 GSH 27 WC Professional   185 GWS 12-125 C Professional   17 GSH 27 WC Professional   185 GWS 12-125 C Professional   186 GWS 12V-76 Professional   187 GOP 12V-76 Professional   187 GWS 12V-76 Professional   188 GWS 12V-76 Professional   189 GWS 12V-76 Professional   189 GWS 12V-76 Professional   189 GWS 12V-76 Professional   180 GWS 12V-15 Professional   180 GWS 12V-				
228 GOL 32 D Professional   124 GSH 16-28 Professional   184 GWS 11-125P Professional   124 GSH 27 VC Professional   185 GWS 12-125 C I Professional   17 GSH 27 VC Professional   185 GWS 12-125 C I Professional   134 TE 600 Professional   135 GWS 12-125 C I Professional   134 TE 600 Professional   135 GWS 12-125 C I Professional   135 GWS 13-125 C I Professional   136 GWS 12-125 C I Professional   137 GWP 13-28 Professional   80 GSR 12-12-15 Professional   130 GWS 18-125 V-I Professional   137 GWP 30-28 Professional   22 GSR 12-15 Professional   138 GWS 18-10 PC Professional   138 GWP 10-90 Professional   138 GWS 18-10 PC Professional   139 GWS 18-10 PC Professional   130 GWS 1				
28 GOP 12V-28 Professional   124 GSH 27 VC Professional   185 GWS 12-125 CI Professional   134 TE 600 Professional   136 GOP 12V-28 Professional   121 GSH 5 CE Professional   180 GWS 12V-76 Professional   134 TE 600 Professional   161 GOP 18V-28 Professional   121 GSH 5 Professional   180 GWS 12V-76 Professional   180 GWS 18V-19 Pro				234 NW 3 FIUIESSIUIIdi
136 GOP 12V-28 Professional   121 GSH 5 CE Professional   29 GWS 12V-76 Professional   134 TE 600 Professional   160 GOP 18V-28 Professional   121 GSH 7 CP Professional   180 GWS 12V-76 Professional   180 GWS 18V-125 V-LI Professional   180 GWS 18-125 V-LI Professional   180 GWS 18V-10 PC Prof				т
121   GSH 5 Professional   121   GSH 5 Professional   180   GWS 12V-76 Professional   W				
Corp   18V-28 Professional   121   GSH 7 VC Professional   185   GWS 13-125 Cl Professional   218   Wallscanner   186   GWS 18V-15 For Professional   218   Wallscanner   187   GOP 18V-28 Professional   23   GSR 12V-15 F C Professional   240   GWS 18V-10 PC Professional   219   Wallscanner   187   GWP 18V-28 Professional   22   GSR 12V-15 F Professional   180   GWS 18V-10 PC Professional   219   Wallscanner   219   Wallscanner   218   GWP 40-30 Professional   22   GSR 12V-15 Professional   182   GWS 18V-10 PC Professional   219   Wallscanner   218   GWP 40-30 Professional   23   GSR 12V-15 Professional   24   GSR 12V-15 Professional   24   GSR 12V-15 Professional   25   GWS 18V-10 PC Professional   25   WM 4 Professional   26   GSR 12V-15 Professional   27   GWS 18V-10 PSC Professional   28   GWS 18V-10 PSC Professional   28   GWS 18V-10 PSC Professional   28   GWS 18V-10 PSC Professional   29   GWP 18V-2 C Professional   24   GSR 12V-35 FC Professional   26   GWS 18V-10 PSC Professional   27   GWS 18V-10 PSC Professional   28   GWS 18V-10 PSC Professional   29   GWS 18V-15 C Professional   20   GWP 18V-2 C Professional   24   GSR 12V-35 FW Professional   25   GWS 18V-10 PSC Professional   26   GWS 18V-15 C Professional   27   GWS 18V-15 C Professional   28   GWS 18V-15 C Professional   29   GWS 18V-15 C Professional   29   GWS 18V-15 C Professional   29   GWS 18V-15 C Professional   20   GWS 18				134 TE 600 Professional
136 GOP 18V-28 Professional   23 GSR 12V-15 FC Professional   71 GWS 18-125 V-LI Professional   218 Wallscanner   D-tect 200 C Professional   137 GOP 30-28 Professional   22 GSR 12V-15 FC Professional   180 GWS 18-125 V-LI Professional   219 Wallscanner   D-tect 200 C Professional   138 GOP 40-30 Professional   22 GSR 12V-15 Professional   182 GWS 18V-10 PC Professional   219 Wallscanner   D-tect 200 C Professional   23 GSR 12V-15 Professional   23 GWS 18V-10 PC Professional   D-tect 200 C Professional   23 GSR 12V-15 Professional   24 GSR 12V-35 FC Professional   182 GWS 18V-10 PSC Professional   D-tect 200 C Professional   D-tect 200				
137   GOP 18V-28 Professional   80   GSR 12V-15 FC Professional   180   GWS 18-125 V-LI Professional   219   Wallscanner				
137   GOP 30-28 Professional   22   GSR 12V-15 Professional   70   GWS 18V-10 PC Professional   D-tect 200 C Professional   183   GOP 40-30 Professional   23   GSR 12V-15 Professional   182   GWS 18V-10 PC Professional   D-tect 200 C Professional   23   GSR 12V-15 Professional   24   GSR 12V-15 Professional   24   GSR 12V-35 FC Professional   24   GSR 12V-35 FC Professional   24   GSR 12V-35 FC Professional   25   GSR 12V-15 Professional   26   GSR 12V-35 FC Professional   27   GSR 18V-10 PSC Professional   28   GSR 12V-35 FC Professional   29   GSR 18V-10 SC Professional   29   GSR 18V-10 SC Professional   20   GSR 18V-2 SC Professional   24   GSR 12V-35 HX Professional   25   GSR 18V-10 SC Professional   26   GSR 12V-35 HX Professional   27   GSR 18V-10 Professional   28   GSR 12V-35 HX Professional   29   GSR 18V-10 Professional   29   GSR 18V-10 Professional   20   GSR 18V-10 Prof				
138   GOP 40-30 Professional   23   GSR 12V-15 Professional   182   GWS 18V-10 PC Professional   235   WM 4 Professional   236   GSR 12V-15 Professional   70   GWS 18V-10 PSC Professional   235   WM 4 Professional   236   GSR 12V-35 FC Professional   237   GWS 18V-10 PSC Professional   238   GWS 18V-10 PSC Professional   238   GWS 18V-10 PSC Professional   238   GWS 18V-10 SC Professional   239   GWS 18V-10 PSC Professional   240   GSR 12V-35 HX Professional   241   GWS 18V-10 PSC Professional   242   GSR 12V-35 HX Professional   243   GWS 18V-10 PSC Professional   244   GSR 12V-35 HX Professional   245   GWS 18V-10 Professional   246   GSR 12V-35 HX Professional   247   GWS 18V-15 C Professional   248   GSR 12V-35 HX Professional   249   GWS 18V-15 C Professional   249   GWS 18V-35 Professional   249   GWS 18V-10 C Professional   249   GW				
138   GOP 55-36 Professional   80   GSR 12V-15 Professional   70   GWS 18V-10 PSC Professional   235   WM 4 Professional   24   GSR 12V-35 FC Professional   183   GWS 18V-10 PSC Professional   35   GWS 18V-10 SC Professional   36   GSR 12V-35 FC Professional   36   GWS 18V-10 SC Professional   37   GWS 18V-10 SC Professional   38   GSR 12V-35 FC Professional   38   GWS 18V-10 SC Professional   38   GWS 18V-10 SC Professional   39   GWS 18V-10 SC Professional   39   GWS 18V-10 SC Professional   30   GWS 18V-10 SC Professional   30   GWS 18V-15 C Professi				
GP         81         GSR 12V-35 FC Professional         183         GWS 18V-10 PSC Professional           204         GPB 18V-2 C Professional         24         GSR 12V-35 FC Professional         69         GWS 18V-10 SC Professional           204         GPB 18V-2 C Professional         24         GSR 12V-35 HX Professional         182         GWS 18V-10 Professional           204         GPB 18V-2 SC Professional         81         GSR 12V-35 HX Professional         181         GWS 18V-10 Professional           205         GPB 18V-5 SC Professional         82         GSR 12V-35 HX Professional         70         GWS 18V-15 C Professional           221         GPL 3 G Professional         23         GSR 12V-35 Professional         183         GWS 18V-7 Professional           221         GPL 5 G Professional         81         GSR 12V-35 Professional         69         GWS 18V-7 Professional           221         GPL 5 G Professional         49         GSR 18V-110 C Professional         181         GWS 18V-7 Professional           221         GPC 1 4 CE Professional         49         GSR 18V-110 C Professional         181         GWS 18V-7 Professional           222         GRR         84         GSR 18V-110 C Professional         182         GWS 18V-7 Professional           223         GR				
GP         81         GSR 12V-35 FC Professional         69         GWS 18V-10 SC Professional           204         GPB 18V-2 C Professional         24         GSR 12V-35 HX Professional         182         GWS 18V-10 SC Professional           205         GPB 18V-2 SC Professional         81         GSR 12V-35 HX Professional         181         GWS 18V-10 Professional           205         GPB 18V-5 SC Professional         82         GSR 12V-35 HX Professional         70         GWS 18V-10 Professional           221         GPL 3 G Professional         23         GSR 12V-35 Professional         183         GWS 18V-15 C Professional           221         GPL 5 G Professional         81         GSR 18V-35 Professional         69         GWS 18V-7 Professional           221         GPL 5 G Professional         49         GSR 18V-110 C Professional         181         GWS 18V-7 Professional           221         GPO 14 CE Professional         49         GSR 18V-110 C Professional         182         GWS 18V-7 Professional           323         GR 240 Professional         49         GSR 18V-110 C Professional         178         GWS 22-230 LVI Professional           223         GR 240 Professional         49         GSR 18V-150 C Professional         178         GWS 22-230 LVI Professional           225<	138 GOP 55-36 Professional			235 WM 4 Professional
204         GPB 18V-2 C Professional         24         GSR 12V-35 HX Professional         182         GWS 18V-10 SC Professional           204         GPB 18V-5 SC Professional         81         GSR 12V-35 HX Professional         70         GWS 18V-10 Professional           205         GPB 18V-5 SC Professional         82         GSR 12V-35 Professional         70         GWS 18V-15 C Professional           221         GPL 3 G Professional         81         GSR 12V-35 Professional         69         GWS 18V-15 C Professional           221         GPL 5 G Professional         49         GSR 18V-110 C Professional         69         GWS 18V-7 Professional           191         GPO 14 CE Professional         49         GSR 18V-110 C Professional         182         GWS 18V-7 Professional           191         GPO 14 CE Professional         49         GSR 18V-110 C Professional         182         GWS 18V-7 Professional           192         GPO 14 CE Professional         49         GSR 18V-110 C Professional         182         GWS 18V-7 Professional           233         GR 240 Professional         49         GSR 18V-150 C Professional         178         GWS 22-230 H Professional           233         GR 240 Professional         49         GSR 18V-150 C Professional         178         GWS 22-230 LVI Professional <td></td> <td>24 GSR 12V-35 FC Professional</td> <td>183 GWS 18V-10 PSC Professional</td> <td></td>		24 GSR 12V-35 FC Professional	183 GWS 18V-10 PSC Professional	
204         GPB 18V-2 SC Professional         81         GSR 12V-35 HX Professional         181         GWS 18V-10 Professional           205         GPB 18V-5 SC Professional         82         GSR 12V-35 HX Professional         70         GWS 18V-15 C Professional           221         GPL 3 G Professional         81         GSR 12V-35 Professional         183         GWS 18V-7 Drofessional           221         GPL 5 G Professional         81         GSR 18V-10 C Professional         69         GWS 18V-7 Professional           191         GPO 14 CE Professional         49         GSR 18V-110 C Professional         181         GWS 18V-7 Professional           191         GPO 14 CE Professional         49         GSR 18V-110 C Professional         182         GWS 18V-7 Professional           192         GRR         84         GSR 18V-110 C Professional         178         GWS 22-230 H Professional           233         GR 240 Professional         49         GSR 18V-150 C Professional         179         GWS 22-230 LVI Professional           233         GR 240 Professional         50         GSR 18V-150 C Professional         179         GWS 24-230 LVI Professional           225         GRL 300 HV Professional         84         GSR 18V-50 C Professional         183         GWS 7-115 Professional <t< td=""><td>GP</td><td>81 GSR 12V-35 FC Professional</td><td>69 GWS 18V-10 SC Professional</td><td></td></t<>	GP	81 GSR 12V-35 FC Professional	69 GWS 18V-10 SC Professional	
205         GPB 18V-5 SC Professional         82         GSR 12V-35 HX Professional         70         GWS 18V-15 C Professional           221         GPL 3 G Professional         23         GSR 12V-35 Professional         183         GWS 18V-15 C Professional           221         GPL 5 G Professional         81         GSR 12V-35 Professional         69         GWS 18V-7 Professional           191         GPO 14 CE Professional         49         GSR 18V-110 C Professional         181         GWS 18V-7 Professional           6R         84         GSR 18V-110 C Professional         178         GWS 22-230 H Professional           233         GR 240 Professional         49         GSR 18V-150 C Professional         178         GWS 22-230 LVI Professional           233         GR 240 Professional         49         GSR 18V-150 C Professional         178         GWS 22-230 LVI Professional           233         GR 240 Professional         49         GSR 18V-150 C Professional         179         GWS 24-230 LVI Professional           234         GR 240 Professional         49         GSR 18V-150 C Professional         183         GWS 7-115 Professional           235         GR 240 Professional         49         GSR 18V-28 Professional         183         GWS 7-115 Professional           234	204 GPB 18V-2 C Professional	24 GSR 12V-35 HX Professional	182 GWS 18V-10 SC Professional	
221 GPL 3 G Professional       23 GSR 12V-35 Professional       183 GWS 18V-15 C Professional         221 GPL 5 G Professional       81 GSR 12V-35 Professional       69 GWS 18V-7 Professional         191 GPO 14 CE Professional       49 GSR 18V-110 C Professional       181 GWS 18V-7 Professional         83 GSR 18V-110 C Professional       182 GWS 18V-7 Professional         6R       84 GSR 18V-110 C Professional       178 GWS 22-230 LVI Professional         233 GR 240 Professional       49 GSR 18V-150 C Professional       178 GWS 22-230 LVI Professional         233 GR 500 Professional       50 GSR 18V-150 C Professional       179 GWS 24-230 LVI Professional         225 GRL 300 HV Professional       84 GSR 18V-150 C Professional       183 GWS 7-115 Professional         226 GRL 300 HV Professional       47 GSR 18V-28 Professional       184 GWS 9-115 S Professional         226 GRL 400 H Professional       82 GSR 18V-28 Professional       70 GWS 18V-15 SC         227 GRL 400 H Professional       48 GSR 18V-55 Professional       183 GWS 18V-15 SC         227 GRL 600 CHV Professional       82 GSR 18V-60 C Professional       186 GWX 18V-10 PC Professional         227 GRL 650 CHVG + LR65, RB6 Professional       48 GSR 18V-60 C Professional       186 GWX 18V-10 PC Professional         28 GRO 12V-35 Professional       49 GSR 18V-60 FC Professional       186 GWX 18V-10 PC Professional         28 GR	204 GPB 18V-2 SC Professional	81 GSR 12V-35 HX Professional	181 GWS 18V-10 Professional	
221 GPL 3 G Professional       23 GSR 12V-35 Professional       183 GWS 18V-15 C Professional         221 GPL 5 G Professional       81 GSR 12V-35 Professional       69 GWS 18V-7 Professional         191 GPO 14 CE Professional       49 GSR 18V-110 C Professional       181 GWS 18V-7 Professional         83 GSR 18V-110 C Professional       182 GWS 18V-7 Professional         6R       84 GSR 18V-110 C Professional       178 GWS 22-230 LVI Professional         233 GR 240 Professional       49 GSR 18V-150 C Professional       178 GWS 22-230 LVI Professional         233 GR 500 Professional       50 GSR 18V-150 C Professional       179 GWS 24-230 LVI Professional         225 GRL 300 HV Professional       84 GSR 18V-150 C Professional       183 GWS 7-115 Professional         226 GRL 300 HV Professional       47 GSR 18V-28 Professional       184 GWS 9-115 S Professional         226 GRL 400 H Professional       82 GSR 18V-28 Professional       70 GWS 18V-15 SC         227 GRL 400 H Professional       48 GSR 18V-55 Professional       183 GWS 18V-15 SC         227 GRL 600 CHV Professional       82 GSR 18V-60 C Professional       186 GWX 18V-10 PC Professional         227 GRL 650 CHVG + LR65, RB6 Professional       48 GSR 18V-60 C Professional       186 GWX 18V-10 PC Professional         28 GRO 12V-35 Professional       49 GSR 18V-60 FC Professional       186 GWX 18V-10 PC Professional         28 GR	205 GPB 18V-5 SC Professional	82 GSR 12V-35 HX Professional	70 GWS 18V-15 C Professional	
221 GPL 5 G Professional       81 GSR 12V-35 Professional       69 GWS 18V-7 Professional         191 GPO 14 CE Professional       49 GSR 18V-110 C Professional       181 GWS 18V-7 Professional         83 GSR 18V-110 C Professional       182 GWS 18V-7 Professional         6R       84 GSR 18V-110 C Professional       178 GWS 22-230 H Professional         233 GR 240 Professional       49 GSR 18V-150 C Professional       178 GWS 22-230 LVI Professional         233 GR 500 Professional       50 GSR 18V-150 C Professional       179 GWS 24-230 LVI Professional         225 GRL 300 HV Professional       84 GSR 18V-150 C Professional       183 GWS 7-115 Professional         226 GRL 300 HV Professional       47 GSR 18V-28 Professional       184 GWS 9-115 S Professional         226 GRL 400 H Professional       82 GSR 18V-28 Professional       184 GWS 9-115 S Professional         226 GRL 400 H Professional       82 GSR 18V-55 Professional       183 GWS 18V-15 SC         227 GRL 400 H Professional       82 GSR 18V-55 Professional       183 GWS 18V-15 SC         227 GRL 600 CHV Professional       82 GSR 18V-50 C Professional       71 GWX 18V-10 PC Professional         227 GRL 650 CHVG + LR65, RB60, RB6 Professional       48 GSR 18V-60 C Professional       186 GWX 18V-10 PSC Professional         28 GR0 12V-35 Professional       49 GSR 18V-60 FC Professional       186 GWX 18V-10 PSC Professional <t< td=""><td></td><td></td><td></td><td></td></t<>				
191   GPO 14 CE Professional   49   GSR 18V-110 C Professional   181   GWS 18V-7 Professional   182   GWS 18V-7 Professional   183   GSR 18V-110 C Professional   184   GWS 18V-7 Professional   185   GWS 18V-7 Professional   185   GWS 18V-7 Professional   186   GWS 22-230 H Professional   187   GWS 22-230 H Professional   187   GWS 22-230 LVI Professional   187   GWS 24-230 LVI Professional   188   GWS 24-230 LVI Professional   189   GWS 24-230 LVI Professional   189   GWS 24-230 LVI Professional   180   GWS 24-230 LVI Professi				
83 GSR 18V-110 C Professional   182 GWS 18V-7 Professional   183 GSR 18V-7 Professional   184 GSR 18V-110 C Professional   178 GWS 22-230 H Professional   185 GWS 22-230 H Professional   185 GWS 22-230 H Professional   186 GWS 22-230 LVI Professional   187 GWS 22-230 LVI Professional   188 GWS 22-230 LVI Professional   189 GWS 24-230 LVI Professional   189 GWS 24-230 LVI Professional   189 GWS 24-230 LVI Professional   180 GWS 18V-15 SC   180 GWS 24-230 LVI Professional   180 GWS 18V-15 SC   180 GWS 24-230 LVI Professional   180 GWS 18V-15 SC   180 GWS 24-230 LVI Professional   180 GWS 18V-15 SC   180 GWS 24-230 LVI Professional   180 GWS 18V-15 SC   180 GWS 24-230 LVI Professional   180 GWS 18V-15 SC   180 GWS 24-230 LVI Professional   180 G				
GR         84         GSR 18V-110 C Professional         178         GWS 22-230 H Professional           233         GR 240 Professional         49         GSR 18V-150 C Professional         178         GWS 22-230 LVI Professional           233         GR 500 Professional         50         GSR 18V-150 C Professional         179         GWS 24-230 LVI Professional           225         GRL 300 HV Professional         84         GSR 18V-150 C Professional         183         GWS 7-115 Professional           226         GRL 300 HVG Professional         47         GSR 18V-28 Professional         184         GWS 9-115 S Professional           226         GRL 400 H Professional         82         GSR 18V-28 Professional         70         GWS 18V-15 SC           227         GRL 400 H Professional         48         GSR 18V-55 Professional         183         GWS 18V-15 SC           227         GRL 600 CHV Professional         82         GSR 18V-55 Professional         71         GWX 18V-10 PC Professional           227         GRL 650 CHVG + LR65, RB60, RB6 Professional         48         GSR 18V-60 C Professional         186         GWX 18V-10 PSC Professional           28         GRO 12V-35 Professional         49         GSR 18V-60 FC Professional         186         GWX 18V-10 SC Professional <td< td=""><td></td><td></td><td></td><td></td></td<>				
233       GR 240 Professional       49       GSR 18V-150 C Professional       178       GWS 22-230 LVI Professional         233       GR 500 Professional       50       GSR 18V-150 C Professional       179       GWS 24-230 LVI Professional         225       GRL 300 HV Professional       84       GSR 18V-150 C Professional       183       GWS 7-115 Professional         226       GRL 300 HVG Professional       47       GSR 18V-28 Professional       184       GWS 9-115 S Professional         226       GRL 400 H Professional       82       GSR 18V-28 Professional       70       GWS 18V-15 SC         227       GRL 400 H Professional       48       GSR 18V-55 Professional       183       GWS 18V-15 SC         227       GRL 600 CHV Professional       82       GSR 18V-55 Professional       71       GWX 18V-10 PC Professional         227       GRL 650 CHVG + LR65, RB60, RB6 Professional       48       GSR 18V-60 C Professional       186       GWX 18V-10 PC Professional         28       GRO 12V-35 Professional       49       GSR 18V-60 FC Professional       186       GWX 18V-10 SC Professional         104       GRW 12 E Professional       61       GSS 160 Multi Professional       185       GWX 18V-10 Professional	GR			
233       GR 500 Professional       50       GSR 18V-150 C Professional       179       GWS 24-230 LVI Professional         225       GRL 300 HV Professional       84       GSR 18V-150 C Professional       183       GWS 7-115 Professional         226       GRL 300 HVG Professional       47       GSR 18V-28 Professional       184       GWS 9-115 S Professional         226       GRL 400 H Professional       82       GSR 18V-28 Professional       70       GWS 18V-15 SC         227       GRL 400 H Professional       48       GSR 18V-55 Professional       183       GWS 18V-15 SC         227       GRL 600 CHV Professional       82       GSR 18V-55 Professional       71       GWX 18V-10 PC Professional         227       GRL 650 CHVG + LR65, RB60, RB6 Professional       48       GSR 18V-60 C Professional       186       GWX 18V-10 PC Professional         28       GRO 12V-35 Professional       49       GSR 18V-60 FC Professional       186       GWX 18V-10 SC Professional         136       GRO 12V-35 Professional       49       GSR 18V-60 FC Professional       71       GWX 18V-10 Professional         104       GRW 12 E Professional       61       GSS 160 Multi Professional       185       GWX 18V-10 Professional				
225 GRL 300 HV Professional       84 GSR 18V-150 C Professional       183 GWS 7-115 Professional         226 GRL 300 HVG Professional       47 GSR 18V-28 Professional       184 GWS 9-115 S Professional         226 GRL 400 H Professional       82 GSR 18V-28 Professional       70 GWS 18V-15 SC         227 GRL 400 H Professional       48 GSR 18V-55 Professional       183 GWS 18V-15 SC         227 GRL 600 CHV Professional       82 GSR 18V-55 Professional       71 GWX 18V-10 PC Professional         227 GRL 650 CHVG + LR65, RB60, RB6 Professional       48 GSR 18V-60 C Professional       186 GWX 18V-10 PC Professional         28 GRO 12V-35 Professional       49 GSR 18V-60 FC Professional       186 GWX 18V-10 SC Professional         28 GRO 12V-35 Professional       83 GSR 18V-60 FC Professional       71 GWX 18V-10 Professional         104 GRW 12 E Professional       61 GSS 160 Multi Professional       185 GWX 18V-10 Professional				
226       GRL 300 HVG Professional       47       GSR 18V-28 Professional       184       GWS 9-115 S Professional         226       GRL 400 H Professional       82       GSR 18V-28 Professional       70       GWS 18V-15 SC         227       GRL 400 H Professional       48       GSR 18V-55 Professional       183       GWS 18V-15 SC         227       GRL 600 CHV Professional       82       GSR 18V-55 Professional       71       GWX 18V-10 PC Professional         227       GRL 650 CHVG + LR65, RB60, RB6 Professional       48       GSR 18V-60 C Professional       186       GWX 18V-10 PC Professional         28       GRO 12V-35 Professional       49       GSR 18V-60 FC Professional       186       GWX 18V-10 SC Professional         136       GRO 12V-35 Professional       83       GSR 18V-60 FC Professional       71       GWX 18V-10 Professional         104       GRW 12 E Professional       61       GSS 160 Multi Professional       185       GWX 18V-10 Professional				
226       GRL 400 H Professional       82       GSR 18V-28 Professional       70       GWS 18V-15 SC         227       GRL 400 H Professional       48       GSR 18V-55 Professional       183       GWS 18V-15 SC         227       GRL 600 CHV Professional       82       GSR 18V-55 Professional       71       GWX 18V-10 PC Professional         227       GRL 650 CHVG + LR65, RB60, RB6 Professional       48       GSR 18V-60 C Professional       186       GWX 18V-10 PC Professional         28       GRO 12V-35 Professional       49       GSR 18V-60 C Professional       186       GWX 18V-10 PC Professional         136       GRO 12V-35 Professional       49       GSR 18V-60 FC Professional       186       GWX 18V-10 Professional         104       GRW 12 E Professional       61       GSS 160 Multi Professional       185       GWX 18V-10 Professional	<del></del>			
227       GRL 400 H Professional       48       GSR 18V-55 Professional       183       GWS 18V-15 SC         227       GRL 600 CHV Professional       82       GSR 18V-55 Professional       71       GWX 18V-10 PC Professional         227       GRL 650 CHVG + LR65, RB60, RB6 Professional       48       GSR 18V-60 C Professional       186       GWX 18V-10 PC Professional         28       GRO 12V-35 Professional       49       GSR 18V-60 FC Professional       186       GWX 18V-10 SC Professional         136       GRO 12V-35 Professional       83       GSR 18V-60 FC Professional       71       GWX 18V-10 Professional         104       GRW 12 E Professional       61       GSS 160 Multi Professional       185       GWX 18V-10 Professional				
227       GRL 600 CHV Professional       82       GSR 18V-55 Professional       71       GWX 18V-10 PC Professional         227       GRL 650 CHVG + LR65, RB60, RB6 Professional       48       GSR 18V-60 C Professional       186       GWX 18V-10 PC Professional         28       GR0 12V-35 Professional       49       GSR 18V-60 FC Professional       186       GWX 18V-10 PSC Professional         136       GR0 12V-35 Professional       83       GSR 18V-60 FC Professional       71       GWX 18V-10 Professional         104       GRW 12 E Professional       61       GSS 160 Multi Professional       185       GWX 18V-10 Professional	<del></del>			
227     GRL 650 CHVG + LR65, RB60, RB6 Professional     48     GSR 18V-60 C Professional     186     GWX 18V-10 PC Professional       28     GR0 12V-35 Professional     49     GSR 18V-60 FC Professional     186     GWX 18V-10 PSC Professional       136     GR0 12V-35 Professional     83     GSR 18V-60 FC Professional     186     GWX 18V-10 Professional       104     GRW 12 F Professional     61     GSS 160 Multi Professional     185     GWX 18V-10 Professional				
RB60, RB6 Professional         83 GSR 18V-60 C Professional         186 GWX 18V-10 PSC Professional           28 GR0 12V-35 Professional         49 GSR 18V-60 FC Professional         186 GWX 18V-10 SC Professional           136 GR0 12V-35 Professional         83 GSR 18V-60 FC Professional         71 GWX 18V-10 Professional           104 GRW 12 E Professional         61 GSS 160 Multi Professional         185 GWX 18V-10 Professional				
28 GR0 12V-35 Professional       49 GSR 18V-60 FC Professional       186 GWX 18V-10 SC Professional         136 GR0 12V-35 Professional       83 GSR 18V-60 FC Professional       71 GWX 18V-10 Professional         104 GRW 12 E Professional       61 GSS 160 Multi Professional       185 GWX 18V-10 Professional				
136 GRO 12V-35 Professional         83 GSR 18V-60 FC Professional         71 GWX 18V-10 Professional           104 GRW 12 E Professional         61 GSS 160 Multi Professional         185 GWX 18V-10 Professional	RB60, RB6 Professional	83 GSR 18V-60 C Professional	186 GWX 18V-10 PSC Professional	
104 GRW 12 E Professional 61 GSS 160 Multi Professional 185 GWX 18V-10 Professional	28 GRO 12V-35 Professional	49 GSR 18V-60 FC Professional	186 GWX 18V-10 SC Professional	
	136 GRO 12V-35 Professional	83 GSR 18V-60 FC Professional	71 GWX 18V-10 Professional	
131 GSS 160 Multi Professional 72 GWX 18V-15 SC Professional	104 GRW 12 E Professional	61 GSS 160 Multi Professional	185 GWX 18V-10 Professional	
		101 000 100 Multi Duefe i I	72 CMV 18V-15 SC Professional	





































## Robert Bosch Ltd Power Tools Division

PO Box 98

Uxbridge

Middlesex

UB9 5HN

Tel. 0344 736 0109\*

www.bosch-professional.co.uk

\*Calls to 03 numbers cost the same as 01/02 prefix calls and are included in inclusive minutes and discounts schemes in the same way.

